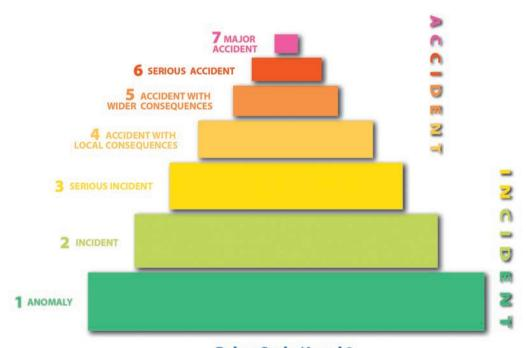
INES

The International Nuclear and Radiological Event Scale

User's Manual 2008 Edition



Below Scale / Level 0
NO SAFETY SIGNIFICANCE

Co-sponsored by the IAEA and OECD/NEA







INES THE INTERNATIONAL NUCLEAR AND RADIOLOGICAL EVENT SCALE USER'S MANUAL

2008 Edition

INES THE INTERNATIONAL NUCLEAR AND RADIOLOGICAL EVENT SCALE USER'S MANUAL

2008 EDITION

CO-SPONSORED BY THE
INTERNATIONAL ATOMIC ENERGY AGENCY
AND OECD/NUCLEAR ENERGY AGENCY

INTERNATIONAL ATOMIC ENERGY AGENCY VIENNA, 2013

COPYRIGHT NOTICE

All IAEA scientific and technical publications are protected by the terms of the Universal Copyright Convention as adopted in 1952 (Berne) and as revised in 1972 (Paris). The copyright has since been extended by the World Intellectual Property Organization (Geneva) to include electronic and virtual intellectual property. Permission to use whole or parts of texts contained in IAEA publications in printed or electronic form must be obtained and is usually subject to royalty agreements. Proposals for non-commercial reproductions and translations are welcomed and considered on a case-by-case basis. Enquiries should be addressed to the IAEA Publishing Section at:

Marketing and Sales Unit, Publishing Section International Atomic Energy Agency Vienna International Centre PO Box 100 1400 Vienna, Austria

fax: +43 1 2600 29302 tel.: +43 1 2600 22417

email: sales.publications@iaea.org

http://www.iaea.org/books

Emended version, March 2013. Details of revisions are available at: www-pub.iaea.org/books/

© IAEA,C 2013 Printed by the IAEA in Austria March 2013 IAEA–INES–2009

FOREWORD

The need for easily communicating the significance of any event related to the operation of nuclear facilities or the conduct of activities that give rise to radiation risks arose in the 1980s following some accidents in nuclear facilities that attracted international media attention. In response, and based on previous national experience in some countries, proposals were made for the development of an international event rating scale similar to scales already in use in other areas (such as those comparing the severity of earthquakes), so that communication on the radiation risks associated with a particular event could be made consistent from one country to another.

The International Nuclear and Radiological Event Scale (INES) was developed in 1990 by international experts convened by the IAEA and the OECD Nuclear Energy Agency (OECD/NEA) with the aim of communicating the safety significance of events at nuclear installations. Since then, INES has been expanded to meet the growing need for communication on the significance of any event giving rise to radiation risks. In order to better meet public expectations, INES was refined in 1992 and extended to be applicable to any event associated with radioactive material and/or radiation, including the transport of radioactive material. In 2001, an updated edition of the INES User's Manual was issued to clarify the use of INES and to provide refinement for rating transport- and fuel cycle-related events. However, it was recognized that further guidance was required and work was already under way, particularly in relation to transport-related events. Further work was carried out in France and in Spain on the potential and actual consequences of radiation source and transport-related events. At the request of INES members, the IAEA and the OECD/NEA Secretariat coordinated the preparation of an integrated manual providing additional guidance for rating any event associated with radiation sources and the transport of radioactive material.

This new edition of the INES User's Manual consolidates the additional guidance and clarifications, and provides examples and comments on the continued use of INES. This publication supersedes earlier editions. It presents criteria for rating any event associated with radiation and radioactive material, including transport-related events. This manual is arranged in such a way as to facilitate the task of those who are required to rate the safety significance of events using INES for communicating with the public.

The INES communication network currently receives and disseminates information on events and their appropriate INES rating to INES National Officers in over 60 Member States. Each country participating in INES has set up a network that ensures that events are promptly rated and communicated

inside or outside the country. The IAEA provides training services on the use of INES on request and encourages Member States to join the system.

This manual was the result of efforts by the INES Advisory Committee as well as INES National Officers representing INES member countries. The contributions of those involved in drafting and reviewing the manual are greatly appreciated. The IAEA and OECD/NEA wish to express their gratitude to the INES Advisory Committee members for their special efforts in reviewing this publication. The IAEA expresses its gratitude for the assistance of S. Mortin in the preparation of this publication and for the cooperation of J. Gauvain, the counterpart at the OECD/NEA. The IAEA also wishes to express its gratitude to the Governments of Spain and the United States of America for the provision of extrabudgetary funds.

The IAEA officer responsible for this publication was R. Spiegelberg Planer of the Department of Nuclear Safety and Security.

EDITORIAL NOTE

Although great care has been taken to maintain the accuracy of information contained in this publication, neither the IAEA nor its Member States assume any responsibility for consequences which may arise from its use.

The use of particular designations of countries or territories does not imply any judgement by the publisher, the IAEA, as to the legal status of such countries or territories, of their authorities and institutions or of the delimitation of their boundaries.

The mention of names of specific companies or products (whether or not indicated as registered) does not imply any intention to infringe proprietary rights, nor should it be construed as an endorsement or recommendation on the part of the IAEA.

CONTENTS

1.	SUN	MMARY OF INES	1
	1.1.	Background	1
	1.2.	General description of the scale	1
	1.3.	Scope of the scale	4
	1.4.	Principles of INES criteria	5
		1.4.1. People and the environment	5
		1.4.2. Radiological barriers and controls	5
		1.4.3. Defence in depth	6
		1.4.4. The final rating	7
	1.5.	Using the scale	8
	1.6.	Communicating event information	9
		1.6.1. General principles	9
		1.6.2. International communications	10
	1.7.	Structure of the manual	12
2.	IMP	PACT ON PEOPLE AND THE ENVIRONMENT	14
	2.1.	General description	14
	2.2.		15
		2.2.1. Methods for assessing releases	15
		2.2.2. Definition of levels based on activity released	17
	2.3.	Doses to individuals	18
		2.3.1. Criteria for the assessment of the minimum rating	
		when one individual is exposed	19
		2.3.2. Criteria for consideration of the number of	
		individuals exposed	20
		2.3.3. Dose estimation methodology	21
		2.3.4. Summary	21
	2.4.	Worked examples	22
3.	IMP	PACT ON RADIOLOGICAL BARRIERS	
	ANI	D CONTROLS AT FACILITIES	30
	3.1.	General description	30
	3.2.	Definition of levels	31
	3.3.	Calculation of radiological equivalence	34
	3 4	2 1	34

4.		SESSMENT OF THE IMPACT ON DEFENCE	
	IN I	DEPTH FOR TRANSPORT AND	
	RA	DIATION SOURCE EVENTS	42
	4.1.	General principles for rating of events	43
	4.2.	8	44
		4.2.1. Identification of maximum potential consequences	44
		4.2.2. Rating based on effectiveness of safety provisions	46
	4.3.	Worked examples	55
5.		SESSMENT OF IMPACT ON DEFENCE	
		DEPTH SPECIFICALLY FOR EVENTS	
	AT	POWER REACTORS WHILE AT POWER	68
	5.1.	Identification of basic rating taking account of the	
		effectiveness of safety provisions	69
		5.1.1. Identification of initiator frequency	71
		5.1.2. Safety function operability	72
		5.1.3. Assessment of the basic rating for events with a real	7.4
		initiator	74
		5.1.4. Assessment of the basic rating for events without a real	77
		initiator	77
		5.1.5. Potential events (including structural defects)	79
	5.2	5.1.6. Below Scale/Level 0 events	80
	5.2.		81
		5.2.1. Common cause failures	82
		5.2.2. Procedural inadequacies	82
	<i>5</i> 2	5.2.3. Safety culture issues	82
	5.3.	Worked examples	84
6.	ASS	SESSMENT OF IMPACT ON DEFENCE IN DEPTH FOR	
	EVI	ENTS AT SPECIFIED FACILITIES	103
	6.1.	General principles for rating of events	103
	6.2.	Detailed guidance for rating events	105
		6.2.1. Identification of maximum potential consequences	105
		6.2.2. Identification of number of safety layers	107
		6.2.3. Assessment of the basic rating	110
		6.2.4. Consideration of additional factors	113
	6.3.	Guidance on the use of the safety layers approach for	
		specific types of events	116

		6.3.1.	Events involving failures in cooling systems during	
			reactor shutdown	116
		6.3.2.	Events involving failures in cooling systems affecting	
			the spent fuel pool	116
		6.3.3.	Criticality control	117
		6.3.4.	Unauthorized release or spread of contamination	118
		6.3.5.	Dose control	118
		6.3.6.	Interlocks on doors to shielded enclosures	118
		6.3.7.	,	
			systems	119
		6.3.8.	Handling events and drops of heavy loads	120
		6.3.9.	Loss of electrical power supply	121
			Fire and explosion	122
		6.3.11.	External hazards	122
		6.3.12.	Failures in cooling systems	122
	6.4.	Worke	ed examples	123
		6.4.1.	Events on a shutdown power reactor	123
		6.4.2.	Events at facilities other than power reactors	130
7.	RA	ΓING P	ROCEDURE	144
API	PEND	IX I:	CALCULATION OF RADIOLOGICAL	
			EQUIVALENCE	154
API	PEND	IX II:	THRESHOLD LEVELS FOR DETERMINISTIC	
			EFFECTS	159
API	PEND	IX III:	D VALUES FOR A RANGE OF ISOTOPES	163
API	PEND	IX IV:	RADIOACTIVE SOURCE CATEGORIZATION	
			BASED ON COMMON PRACTICE	167
RE	FERE	NCES		169
AN	NEX I	[:	DEFENCE IN DEPTH	171
AN	NEX I	II:	EXAMPLES OF INITIATORS AND THEIR	
			FREQUENCY	174
AN	NEX I	III:	LIST OF PARTICIPATING COUNTRIES	
			AND ORGANIZATIONS	180

GLOSSARY	183
LIST OF TABLES	193
LIST OF FIGURES	195
LIST OF EXAMPLES	197
CONTRIBUTORS TO DRAFTING AND REVIEW	201

1. SUMMARY OF INES

1.1. BACKGROUND

The International Nuclear and Radiological Event Scale is used for promptly and consistently communicating to the public the safety significance of events associated with sources of radiation. It covers a wide spectrum of practices, including industrial use such as radiography, use of radiation sources in hospitals, activities at nuclear facilities, and the transport of radioactive material. By putting events from all these practices into a proper perspective, use of INES can facilitate a common understanding between the technical community, the media and the public.

The scale was developed in 1990 by international experts convened by the IAEA and the OECD Nuclear Energy Agency (OECD/NEA). It originally reflected the experience gained from the use of similar scales in France and Japan as well as consideration of possible scales in several countries. Since then, the IAEA has managed its development in cooperation with the OECD/NEA and with the support of more than 60 designated National Officers who officially represent the INES member States in the biennial technical meeting of INES.

Initially the scale was applied to classify events at nuclear power plants, and then was extended and adapted to enable it to be applied to all installations associated with the civil nuclear industry. More recently, it has been extended and adapted further to meet the growing need for communication of the significance of all events associated with the transport, storage and use of radioactive material and radiation sources. This revised manual brings together the guidance for all uses into a single document.

1.2. GENERAL DESCRIPTION OF THE SCALE

Events are classified on the scale at seven levels: Levels 4–7 are termed "accidents" and Levels 1–3 "incidents". Events without safety significance are classified as "Below Scale/Level 0". Events that have no safety relevance with respect to radiation or nuclear safety are not classified on the scale (see Section 1.3).

For communication of events to the public, a distinct phrase has been attributed to each level of INES. In order of increasing severity, these are: 'anomaly', 'incident', 'serious incident', 'accident with local consequences', 'accident with wider consequences', 'serious accident' and 'major accident'.

The aim in designing the scale was that the severity of an event would increase by about an order of magnitude for each increase in level on the scale (i.e. the scale is logarithmic). The 1986 accident at the Chernobyl nuclear power plant is rated at Level 7 on INES. It had widespread impact on people and the environment. One of the key considerations in developing INES rating criteria was to ensure that the significance level of less severe and more localized events were clearly separated from this very severe accident. Thus the 1979 accident at the Three Mile Island nuclear power plant is rated at Level 5 on INES, and an event resulting in a single death from radiation is rated at Level 4.

The structure of the scale is shown in Table 1. Events are considered in terms of their impact on three different areas: impact on people and the environment; impact on radiological barriers and controls at facilities; and impact on defence in depth. Detailed definitions of the levels are provided in the later sections of this manual.

The impact on people and the environment can be localized (i.e. radiation doses to one or a few people close to the location of the event, or widespread as in the release of radioactive material from an installation). The impact on radiological barriers and controls at facilities is only relevant to facilities handling major quantities of radioactive material such as power reactors, reprocessing facilities, large research reactors or large source production facilities. It covers events such as reactor core melt and the spillage of significant quantities of radioactive material resulting from failures of radiological barriers, thereby threatening the safety of people and the environment. Those events rated using these two areas (people and environment, and radiological barriers and controls) are described in this manual as events with "actual consequences." Reduction in defence in depth principally covers those events with no actual consequences, but where the measures put in place to prevent or cope with accidents did not operate as intended.

Level 1 covers only degradation of defence in depth. Levels 2 and 3 cover more serious degradations of defence in depth or lower levels of actual consequence to people or facilities. Levels 4 to 7 cover increasing levels of actual consequence to people, the environment or facilities.

¹ For example, a release from a facility likely to result in some protective action, or several deaths resulting from an abandoned large radioactive source.

TABLE 1. GENERAL CRITERIA FOR RATING EVENTS IN INES

Description and INES Level	People and the environment	Radiological barriers and controls at facilities	Defence in depth
Major accident Level 7	 Major release of radioactive material with widespread health and environmental effects requiring implementation of planned and extended countermeasures. 		
Serious accident Level 6	 Significant release of radioactive material likely to require implementation of planned countermeasures. 		
Accident with wider consequences Level 5	- Limited release of radioactive material likely to require implementation of some planned countermeasures Several deaths from radiation.	Severe damage to reactor core, Release of large quantities of radioactive material within an installation with a high probability of significant public exposure. This could arise from a major criticality accident or fire.	
Accident with local consequences Level 4	Minor release of radioactive material unlikely to result in implementation of planned countermeasures other than local food controls. - At least one death from radiation.	Fuel melt or damage to fuel resulting in more than 0.1% release of one inventory. Release of significant quantities of radioactive material within an installation with a high probability of significant public exposure.	
Serious incident Level 3	- Exposure in excess of ten times the statutory annual limit for workers Non-lethal deterministic health effect (e.g. burns) from radiation.	Exposure rates of more than 1 Sv/hr in an operating area. Severe contamination in an area not expected by design, with a low probability of significant public exposure.	Near accident at a nuclear power plant with no safety provisions remaining. Lost or stolen highly radioactive sealed source. Misclelivered highly radioactive scaled source without adequate radiation procedures in place to handle it.
Incident Level 2	- Exposure of a member of the public in excess of 10mSv Exposure of a worker in excess of the statutory annual limits.	 Radiation levels in an operating area of more than 50 mSwh. Significant contamination within the facility into an area not expected by design. 	Significant failures in safety provisions but with no actual consequences. Found highly radioactive sealed orphan source, device or transport package with safety provisions intact. Inadequate packaging of a highly radioactive sealed source.
Anomaly Level 1			Overexposure of a member of the public in excess of statutory limits. Minor problems with safety components with significant defence in depth remaining. Low activity lost or stolen radioactive source, device or transport package.
		No safety significance (Below scale/Level 0)	

Although INES covers a wide range of practices, it is not credible for events associated with some practices to reach the upper levels of the scale. For example, events associated with the transport of sources used in industrial radiography could never exceed Level 4, even if the source was taken and handled incorrectly.

1.3. SCOPE OF THE SCALE

The scale can be applied to any event associated with the transport, storage and use of radioactive material and radiation sources. It applies whether or not the event occurs at a facility. It includes the loss or theft of radioactive sources or packages and the discovery of orphan sources, such as sources inadvertently transferred into the scrap metal trade. The scale can also be used for events involving the unplanned exposure of individuals in other regulated practices (e.g. processing of minerals).

The scale is only intended for use in civil (non-military) applications and only relates to the safety aspects of an event. The scale is not intended for use in rating security-related events or malicious acts to deliberately expose people to radiation.

When a device is used for medical purposes (e.g. radiodiagnosis and radiotherapy), the guidance in this manual can be used for the rating of events resulting in actual exposure of workers and the public, or involving degradation of the device or deficiencies in the safety provisions. Currently, the scale does not cover the actual or potential consequences on patients exposed as part of a medical procedure. The need for guidance on such exposures during medical procedures is recognized and will be addressed at a later date.

The scale does not apply to every event at a nuclear or radiation facility. The scale is not relevant for events solely associated with industrial safety or other events which have no safety relevance with respect to radiation or nuclear safety. For example, events resulting in only a chemical hazard, such as a gaseous release of non-radioactive material, or an event such as a fall or an electrical shock resulting in the injury or death of a worker at a nuclear facility would not be classified using this scale. Similarly, events affecting the availability of a turbine or generator, if they did not affect the reactor at power, would not be classified on the scale nor would fires if they did not involve any possible radiological hazard and did not affect any equipment associated with radiological or nuclear safety.

1.4. PRINCIPLES OF INES CRITERIA

Each event needs to be considered against each of the relevant areas described in Section 1.2, namely: people and the environment; radiological barriers and controls; and defence in depth. The event rating is then the highest level from consideration of each of the three areas. The following sections briefly describe the principles associated with assessing the impact on each area.

1.4.1. People and the environment

The simplest approach to rating actual consequences to people would be to base the rating on the doses received. However, for accidents, this may not be an appropriate measure to address the full range of consequences. For example, the efficient application of emergency arrangements for evacuation of members of the public may result in relatively small doses, despite a significant accident at an installation. To rate such an event purely on the doses received does not communicate the true significance of what happened at the installation, nor does it take account of the potential widespread contamination. Thus, for the accident levels of INES (4–7), criteria have been developed based on the quantity of radioactive material released, rather than the dose received. Clearly these criteria only apply to practices where there is the potential to disperse a significant quantity of radioactive material.

In order to allow for the wide range of radioactive material that could potentially be released, the scale uses the concept of "radiological equivalence." Thus, the quantity is defined in terms of terabecquerels of ¹³¹I, and conversion factors are defined to identify the equivalent level for other isotopes that would result in the same level of effective dose.

For events with a lower level of impact on people and the environment, the rating is based on the doses received and the number of people exposed.

(The criteria for releases were previously referred to as "off-site" criteria)

1.4.2. Radiological barriers and controls

In major facilities with the potential (however unlikely) for a large release of activity, where a site boundary is clearly defined as part of their licensing, it is possible to have an event where there are significant failures in radiological barriers but no significant consequences for people and the environment (e.g. reactor core melt with radioactive material kept within the containment). It is also possible to have an event at such facilities where there is significant contamination spread or increased radiation, but where there is still

considerable defence in depth remaining that would prevent significant consequences to people and the environment. In both cases, there are no significant consequences to individuals outside the site boundary, but in the first case, there is an increased likelihood of such consequences to individuals, and in the second case, such failures represent a major failure in the management of radiological controls. It is important that the rating of such events on INES takes appropriate account of these issues.

The criteria addressing these issues only apply at authorized facilities handling major quantities of radioactive materials. (These criteria, together with the criteria for worker doses, were previously referred to as "on-site" criteria). For events involving radiation sources and the transport of radioactive material, only the criteria for people and the environment, and for defence in depth need to be considered.

1.4.3. Defence in depth

INES is intended to be applicable to all radiological events and all nuclear or radiation safety events, the vast majority of which relate to failures in equipment or procedures. While many such events do not result in any actual consequences, it is recognized that some are of greater safety significance than others. If these types of events were only rated based on actual consequences, all such events would be rated at "Below scale/Level 0", and the scale would be of no real value in putting them into perspective. Thus, it was agreed at its original inception, that INES needed to cover not only actual consequences but also the potential consequences of events.

A set of criteria was developed to cover what has become known as "degradation of defence in depth." These criteria recognize that all applications involving the transport, storage and use of radioactive material and radiation sources incorporate a number of safety provisions. The number and reliability of these provisions depends on their design and the magnitude of the hazard. Events may occur where some of these safety provisions fail but others prevent any actual consequences. In order to communicate the significance of such events, criteria are defined which depend on the amount of radioactive material and the severity of the failure of the safety provisions.

Since these events only involve an increased likelihood of an accident, with no actual consequences, the maximum rating for such events is set at Level 3 (i.e. a serious incident). Furthermore, this maximum level is only applied to practices where there is the potential, if all safety provisions failed, for a significant accident (i.e. one rated at Levels 5, 6 or 7 in INES). For events associated with practices that have a much smaller hazard potential

(e.g. transport of small medical or industrial radioactive sources), the maximum rating under defence in depth is correspondingly lower.

One final issue that is addressed under defence in depth is what is described in this document as additional factors, covering as appropriate, common cause failure, issues with procedures and safety culture. To address these additional factors, the criteria allow the rating to be increased by one level from the rating derived solely by considering the significance of the actual equipment or administrative failures. (It should be noted that for events related to radiation sources and transport of radioactive material, the possibility of increasing the level due to additional factors is included as part of the rating tables rather than as a separate consideration.)

The detailed criteria developed to implement these principles are defined in this document. Three specific but consistent approaches are used; one for transport and radiation source events, one specific to events at power reactors in operation and one for events at other authorized facilities (including events at reactors during cold shutdown, research reactors and decommissioning of nuclear facilities). It is for this reason that there are three separate sections for defence in depth, one for each of these approaches. Each section is self-contained, allowing users to focus on the guidance relevant to events of interest.

The criteria for transport and radiation source events are contained in a set of tables that combine all three elements of defence in depth mentioned earlier (i.e. the amount of radioactive material, the extent of any failure of safety provisions and additional factors).

The criteria for power reactors in operation give a basic rating from two tables and allow additional factors to increase the rating by one level. The basic rating from the tables depends on whether the safety provisions were actually challenged, the extent of any degradation of the safety provisions and the likelihood of an event that would challenge such provisions.

The criteria for events at reactors in cold shutdown, research reactors and other authorized facilities give a basic rating from a table, depending on the maximum consequences, were all the safety provisions to fail, and the extent of the remaining safety provisions. This latter factor is accounted for by grouping safety provisions into what are called independent safety layers and counting the number of such safety layers. Additional factors are then considered by allowing a potential increase in the basic rating by one level.

1.4.4. The final rating

The final rating of an event needs to take account of all the relevant criteria described above. Each event should be considered against each of the appropriate criteria and the highest derived rating is the one to be applied to the event. A final check for consistency with the general description of the levels of INES ensures the appropriateness of the rating. The overall approach to rating is summarized in the flow charts of Section 7.

1.5. USING THE SCALE

INES is a communication tool. Its primary purpose is to facilitate communication and understanding between the technical community, the media and the public on the safety significance of events. Some more specific guidance on the use of INES as part of communicating event information is given in Section 1.6.

It is not the purpose of INES or the international communication system associated with it to define the practices or installations that have to be included within the scope of the regulatory control system, nor to establish requirements for events to be reported by the users to the regulatory authority or to the public. The communication of events and their INES ratings is not a formal reporting system. Equally, the criteria of the scale are not intended to replace existing well-established criteria used for formal emergency arrangements in any country. It is for each country to define its own regulations and arrangements for such matters. The purpose of INES is simply to help to put into perspective the safety significance of those events that are to be communicated.

It is important that communications happen promptly; otherwise a confused understanding of the event will occur from media and public speculation. In some situations, where not all the details of the event are known early on, it is recommended that a provisional rating is issued based on the information that is available and the judgement of those understanding the nature of the event. Later on, a final rating should be communicated and any differences explained.

For the vast majority of events, such communications will only be of interest in the region or country where the event occurs, and participating countries will have to set up mechanisms for such communications. However, in order to facilitate international communications for events attracting, or possibly attracting, wider interest, the IAEA and OECD/NEA have developed a communications network that allows details of the event to be input on an event rating form (ERF), which is then immediately disseminated to all INES member States. Since 2001, this web-based INES information service has been used by the INES members to communicate events to the technical community as well as to the media and public.

It is not appropriate to use INES to compare safety performance between facilities, organizations or countries. Arrangements for reporting minor events to the public may be different, and it is difficult to ensure precise consistency in rating events at the boundary between Below scale/Level 0 and Level 1. Although information will be available on events at Level 2 and above, the statistically small number of such events, which also varies from year to year, makes it difficult to put forth meaningful international comparisons.

1.6. COMMUNICATING EVENT INFORMATION

1.6.1. General principles

INES should be used as part of a communications strategy, locally, nationally and internationally. While it is not appropriate for an international document to define exactly how national communications should be carried out, there are some general principles that can be applied. These are provided in this section. Guidance on international communications is provided in Section 1.6.2.

When communicating events using the INES rating, it needs to be remembered that the target audience is primarily the media and the public. Therefore:

- Use plain language and avoid technical jargon in the summary description of the event;
- Avoid abbreviations, especially if equipment or systems are mentioned (e.g. main coolant pump instead of MCP);
- Mention the actual confirmed consequences such as deterministic health effects to workers and/or members of the public;
- Provide an estimate of the number of workers and/or members of the public exposed as well as their actual exposure;
- Affirm clearly when there are no consequences to people and the environment;
- Mention any protective action taken.

The following elements are relevant when communicating events at nuclear facilities:

- Date and time of the event;
- Facility name and location;
- Type of facility;

- Main systems involved, if relevant;
- A general statement saying that there is/is not release of radioactivity to the environment or there are/are not any consequences for people and the environment.

In addition, the following elements are relevant parts of the event description for an event related to radiation sources or the transport of radioactive material:

- The radionuclides involved in the events;
- The practice for which the source was used and its IAEA Category [1];
- The condition of the source and associated device; and if it is lost, any information that will be helpful in identifying the source or device, such as the registration serial number(s).

1.6.2. International communications

As explained in Section 1.5, the IAEA maintains a system to facilitate international communication of events. It is important to recognize that this service is not a formal reporting system, and the system operates on a voluntary basis. Its purpose is to facilitate communication and understanding between the technical community (industry and regulators), the media and the public on the safety significance of events that have attracted or are likely to attract international media interest. There are also benefits in using the system to communicate transboundary transport events.

Many countries have agreed to participate in the INES system because they clearly recognize the importance of open communication of events in a way that clearly explains their significance.

All countries are strongly encouraged to communicate events internationally (within 24 hours if possible) according to the agreed criteria which are:

- Events rated at Level 2 and above: or
- Events attracting international public interest.

It is recognized that there will be occasions when a longer time scale is required to know or estimate the actual consequences of the event. In these circumstances, a provisional rating should be given with a final rating provided at a later date.

Events are posted in the system by the INES national officers, who are officially designated by the Member States. The system includes event descriptions, ratings in INES, press releases (in the national language and in English),

and technical documentation for experts. Event descriptions, ratings and press releases are available to the general public without registration. Access to the technical documentation is limited to nominated and registered experts.

The main items to be provided for a specific event are summarized in the ERF. The information being made available to the public should follow the principles listed in Section 1.6.1. When the scale is applied to transport of radioactive material, the multinational nature of some transport events complicates the issue; however, the ERF for each event should only be provided by one country. The ERF, which itself is not available to the public, is posted by the country where the event occurs. The principles to be applied are as follows:

- It is expected that the country in which the event is discovered would initiate the discussion about which country will provide the event rating form
- As general guidance, if the event involves actual consequences, the country in which the consequences occur is likely to be best placed to provide the event rating form. If the event only involves failures in administrative controls or packaging, the country consigning the package is likely to be best placed to provide the event rating form. In the case of a lost package, the country where the consignment originated is likely to be the most appropriate one to deal with rating and communicating the event.
- Where information is required from other countries, the information may be obtained via the appropriate competent authority and should be taken into account when preparing the event rating form.
- For events related to nuclear facilities, it is essential to identify the facility, its location and type.
- For events related to radiation sources, it may be helpful to include some technical details about the source/device or to include device registration numbers, as the INES system provides a rapid means for disseminating such information internationally.
- For events involving transport of radioactive material, it may be helpful to include the identification of the type of package (e.g. excepted, industrial, Type A, B).
- For nuclear facilities, the basic information to be provided includes the facility name, type and location, and the impact on people and the environment. Although other mechanisms already exist for international exchange of operational feedback, the INES system provides for the initial communication of the event to the media, the public and the technical community.

— The event rating form also includes the basis of the rating. Although this is not part of the material communicated to the public, it is helpful for other national officers to understand the basis of the rating and to respond to any questions. The rating explanation should clearly show how the event rating has been determined referring to the appropriate parts of the rating procedure.

1.7. STRUCTURE OF THE MANUAL

The manual is divided into seven main sections.

Section 1 provides an overview of INES.

Section 2 gives the detailed guidance required to rate events in terms of their impact on people and the environment. A number of worked examples are provided.

Section 3 provides the detailed guidance required to rate events in terms of their impact on radiological barriers and controls at facilities. Several worked examples are also provided.

Sections 4, 5 and 6 provide the detailed guidance required to rate events in terms of their impact on defence in depth.

Section 4 provides the defence in depth guidance for all events associated with transport and radiation sources, except those occurring at:

- Accelerators;
- Facilities involving the manufacture and distribution of radionuclides;
- Facilities involving the use of a Category 1 source [1];

These are all covered in Section 6.

Section 5 provides the defence in depth guidance for events at power reactors. It only relates to events while the reactor is at power. Events on power reactors while in shutdown mode, permanently shutdown or being decommissioned are covered in Section 6. Events at research reactors are also covered in Section 6.

Section 6 provides the defence in depth guidance for events at fuel cycle facilities, research reactors, accelerators (e.g. linear accelerators and cyclotrons) and events associated with failures of safety provisions at facilities involving the manufacture and distribution of radionuclides or the use of a Category 1 source. It also provides the guidance for rating events on nuclear power reactors while in cold shutdown mode (during outage, permanently shutdown or under decommissioning).

The purpose of providing three separate sections for defence in depth is to simplify the task of those determining the rating of events. While there is some duplication between chapters, each chapter contains all that is required for the rating of events of the appropriate type. Relevant worked examples are included in each of the three defence in depth sections.

Section 7 is a summary of the procedure to be used to rate events, including illustrative flowcharts and tables of examples.

Four appendices, two annexes and references provide some further scientific background information.

Definitions and terminology adopted in this manual are presented in the Glossary.

This manual supersedes the 2001 edition [2], the 2006 working material published as additional guidance to National Officers [3] and the clarification for fuel damage events approved in 2004 [4].

2. IMPACT ON PEOPLE AND THE ENVIRONMENT

2.1. GENERAL DESCRIPTION

The rating of events in terms of their impact on people and the environment takes account of the actual radiological impact on workers, members of the public and the environment. The evaluation is based on either the doses to people or the amount of radioactive material released. Where it is based on dose, it also takes account of the number of people who receive a dose. Events must also be rated using the criteria related to defence in depth (Sections 4, 5 or 6) and, where appropriate, using the criteria related to radiological barriers and controls at facilities (Section 3), in case those criteria give rise to a higher rating in INES.

It is accepted that for a serious incident or an accident, it may not be possible during the early stages of the event to determine accurately the doses received or the size of a release. However, it should be possible to make an initial estimate and thus to assign a provisional rating. It needs to be remembered that the purpose of INES is to allow prompt communication of the significance of an event.

In events where a significant release has not occurred, but is possible if the event is not controlled, the provisional level is likely to be based on what has actually occurred so far (using all the relevant INES criteria). It is possible that subsequent re-evaluation of the consequences would necessitate revision of the provisional rating.

The scale should not be confused with emergency classification systems, and should not be used as a basis for determining emergency response actions. Equally, the extent of emergency response to events is not used as a basis for rating. Details of the planning against radiological events vary from one country to another, and it is also possible that precautionary measures may be taken in some cases even where they are not fully justified by the actual size of the release. For these reasons, it is the size of release and the assessed dose that should be used to rate the event on the scale and not the protective actions taken in the implementation of emergency response plans.

Two types of criteria are described in this section:

- Amount of activity released: applicable to large releases of radioactive material into the environment;
- Doses to individuals: applicable to all other situations.

The procedure for applying these criteria is summarized in the flowcharts in Section 7. However, it should be noted that for events associated with transport and radiation sources, it is only necessary to consider the criteria for doses to individuals when there is a significant release of radioactive material.

2.2. ACTIVITY RELEASED

The highest four levels on the scale (Levels 4–7) include a definition in terms of the quantity of activity released, defining its size by its radiological equivalence to a given number of terabecquerels of ¹³¹I. (The method for assessing radiological equivalence is given in Section 2.2.1). The choice of this isotope is somewhat arbitrary. It was used because the scale was originally developed for nuclear power plants and ¹³¹I would generally be one of the more significant isotopes released.

The reason for using quantity released rather than assessed dose is that for these larger releases, the actual dose received will very much depend on the protective action implemented and other environmental conditions. If the protective actions are successful, the doses received will not increase in proportion to the amount released.

2.2.1. Methods for assessing releases

Two methods are given for assessing the radiological significance of a release, depending on the origin of the release and hence the most appropriate assumptions for assessing the equivalence of releases. If there is an atmospheric release from a nuclear facility, such as a reactor or fuel cycle facility, Table 2 gives conversion factors for radiological equivalence to ¹³¹I that should be used. The actual activity of the isotope released should be multiplied by the factor given in Table 2 and then compared with the values given in the definition of each level. If several isotopes are released, the equivalent value for each should be calculated and then summed (see examples 5–7). The derivation of these factors is explained in Appendix I.

If the release occurs during the transport of radioactive material or from the use of radiation sources, D_2 values should be used. The D values are a level of activity above which a source is considered to be 'dangerous' and has a significant potential to cause severe deterministic effects if not managed safely and securely. The D_2 value is "the activity of a radionuclide in a source that, if uncontrolled and dispersed, might result in an emergency that could reasonably be expected to cause severe deterministic health effects" [5]. Appendix III lists D_2 values for a range of isotopes.

TABLE 2. RADIOLOGICAL EQUIVALENCE TO 131 I FOR RELEASES TO THE ATMOSPHERE

Isotope	Multiplication factor	
Am-241	8 000	
Co-60	50	
Cs-134	17	
Cs-137	40	
H-3	0.02	
I-131	1	
Ir-192	2	
Mn-54	4	
Mo-99	0.08	
P-32	0.2	
Pu-239	10 000	
Ru-106	6	
Sr-90	20	
Te-132	0.3	
U-235(S) ^a	1 000	
U-235(M) ^a	600	
U-235(F) ^a	500	
U-238(S) ^a	900	
U-238(M) ^a	600	
U-238(F) ^a	400	
U nat	1 000	
Noble gases	Negligible (effectively 0)	

 $^{^{\}rm a}$ $\,$ Lung absorption types: S - slow; M - medium; F - fast. If unsure, use the most conservative value.

For events involving releases that do not become airborne (e.g. aquatic releases or ground contamination due to spillage of radioactive material), the rating based on dose should be established, using Section 2.3. Liquid discharges resulting in doses significantly higher than that appropriate for Level 3 would need to be rated at Level 4 or above, but the assessment of radiological equivalence would be site specific, and therefore detailed guidance cannot be provided here.

2.2.2. Definition of levels based on activity released²

Level 7

"An event resulting in an environmental release corresponding to a quantity of radioactivity radiologically equivalent to a release to the atmosphere of more than several tens of thousands of terabecquerels of ¹³¹I."

This corresponds to a large fraction of the core inventory of a power reactor, typically involving a mixture of short and long lived radionuclides. With such a release, stochastic health effects over a wide area, perhaps involving more than one country, are expected, and there is a possibility of deterministic health effects. Long-term environmental consequences are also likely, and it is very likely that protective action such as sheltering and evacuation will be judged necessary to prevent or limit health effects on members of the public.

Level 6

"An event resulting in an environmental release corresponding to a quantity of radioactivity radiologically equivalent to a release to the atmosphere of the order of thousands to tens of thousands of terabecquerels of ¹³¹I."

With such a release, it is very likely that protective action such as sheltering and evacuation will be judged necessary to prevent or limit health effects on members of the public.

Level 5

"An event resulting in an environmental release corresponding to a quantity of radioactivity radiologically equivalent to a release to the atmosphere of the order of hundreds to thousands of terabecquerels of ¹³¹I."

or

 $^{^2}$ These criteria relate to accidents where early estimates of the size of release can only be approximate. For this reason, it is inappropriate to use precise numerical values in the definitions of the levels. However, in order to help ensure consistent interpretation of these criteria internationally, it is suggested that the boundaries between the levels are about 500, 5000 and 50 000 TBq $^{131}\mathrm{I}.$

"An event resulting in a dispersed release of activity from a radioactive source with an activity greater than 2500 times the D_2 value for the isotopes released."

As a result of the actual release, some protective action will probably be required (e.g. localized sheltering and/or evacuation to prevent or minimize the likelihood of health effects).

Level 4

"An event resulting in an environmental release corresponding to a quantity of radioactivity radiologically equivalent to a release to the atmosphere of the order of tens to hundreds of terabecquerels of ¹³¹I."

or

"An event resulting in a dispersed release of activity from a radioactive source with an activity greater than 250 times the D_2 value for the isotopes released."

For such a release, protective action will probably not be required, other than local food controls.

2.3. DOSES TO INDIVIDUALS

The most straightforward criterion is that of dose received as a result of the event, and Levels 1 to 6 include a definition based on that criterion³. Unless specifically stated (see Level 1 criteria³), they apply to doses that were received, or could have easily been received⁴, from the single event being rated (i.e. excluding cumulative exposure). They define a minimum rating if one individual is exposed above the given criteria (section 2.3.1) and a higher rating if more individuals are exposed above those criteria (section 2.3.2).

 $^{^3}$ The Level 1 definitions are based on the defence in depth criteria explained in Sections 4–6 but they are included here for completeness.

⁴ The intention here is not to invent scenarios different than the one that occurred but to consider what doses might reasonably have occurred unknowingly. For example if a radioactive source has become separated from its shielding and transported, doses to drivers and package handlers should be estimated.

2.3.1. Criteria for the assessment of the minimum rating when one individual is exposed

Level 4 is the minimum level for events that result in:

(1) "The occurrence of a lethal deterministic effect;

or

(2) The likely occurrence of a lethal deterministic effect as a result of whole body exposure, leading to an absorbed dose⁵ of the order of a few Gy".

Appendix II presents further details on the likelihood of fatal deterministic effects and the thresholds for non-lethal deterministic effects.

Level 3 is the minimum level for events that result in:

(1) "The occurrence or likely occurrence of a non-lethal deterministic effect (see Appendix II for further details);

or

(2) Exposure leading to an effective dose greater than ten times the statutory annual whole body dose limit for workers".

Level 2 is the minimum level for events that result in:

(1) "Exposure of a member of the public leading to an effective dose in excess of 10 mSv;

or

(2) Exposure of a worker in excess of statutory annual dose limits⁶."

Level I^3 is the minimum level for events that result in:

- (1) "Exposure of a member of the public in excess of statutory annual dose limits 6 ; or
- (2) Exposure of a worker in excess of dose constraints⁷;

or

⁵ Where high LET radiation is significant, the absorbed dose should take into account the appropriate RBE. The RBE weighted absorbed dose should be used to determine the appropriate INES rating.

⁶ The dose limits to be considered are all statutory dose limits including whole body effective dose, doses to skin, doses to extremities and doses to lens of the eye.

⁷ Dose constraint is a value below the statutory dose limit that may be established by the country.

(3) Cumulative exposure of a worker or a member of the public in excess of statutory annual dose limits⁶".

2.3.2. Criteria for consideration of the number of individuals exposed

If more than one individual is exposed, the number of people falling into each of the defined levels in Section 2.3.1 should be assessed and in each case, the guidance given in the following paragraphs should be used to increase the rating as necessary.

For exposures that do not cause or are unlikely to cause a deterministic effect, the minimum rating assessed in Section 2.3.1 should be increased by one level if doses above the value defined for the level are received by 10 or more individuals, and by two levels if the doses are received by 100 or more individuals.

For exposures that have caused or are likely to cause deterministic effects, a more conservative approach is taken, and the rating should be increased by one level if doses above the value defined for the level are received by several individuals and by two levels if the doses are received by a few tens of individuals⁸.

A summary table of the criteria in this section and the preceding section is presented in Section 2.3.4.

Where a number of individuals are exposed at differing levels, the event rating is the highest of the values derived from the process described. For example, for an event resulting in 15 members of the public receiving an effective dose of 20 mSv, the minimum rating applicable to that dose is Level 2. Taking into consideration the number of individuals exposed (15) leads to an increase of one level, giving a rating at Level 3. However if only one member of the public received an effective dose of 20 mSv, and 14 received effective doses between one and 10 mSv, the rating based on those receiving an effective dose of 20 mSv would be Level 2 (minimum rating, not increased, as only one person affected) and the rating based on those receiving an effective dose of more than one but less than 10 mSv would be Level 2 (minimum rating of Level 1, increased by one, as more than 10 people were exposed). Thus the overall rating would be Level 2.

⁸ As guidance to help with a consistent approach to the application of these criteria, it may be considered that "several" is more than three and "a few tens" is more than 30. (These values correspond to approximately half an order of magnitude on a logarithmic basis.)

2.3.3. Dose estimation methodology

The methodology for estimation of doses to workers and the public should be realistic and follow the standard national assumptions for dose assessment. The assessment should be based on the real scenario, including any protective action taken.

If it cannot be known for certain whether particular individuals received a dose (e.g. a transport package subsequently found to have inadequate shielding), the probable doses should be estimated and the level on INES assigned based on a reconstruction of the likely scenario.

2.3.4. Summary

The guidance in Section 2.3 is summarized in Table 3, showing how the level of dose and the number of people exposed are taken into account.

TABLE 3. SUMMARY OF RATING BASED ON DOSES TO INDIVIDUALS

Level of exposure	Minimum rating	Number of individuals	Actual rating
The occurrence of a lethal deterministic effect or the likely occurrence of a lethal deterministic effect as a result of a whole body absorbed dose of the order of a few Gy	4	Few tens or more Between several and a few tens Less than several	6 ^a 5
The occurrence or likely occurrence of a non-lethal deterministic effect	3	Few tens or more Between several and a few tens Less than several	5 4 3
Exposure leading to an effective dose greater than ten times the statutory annual whole body dose limit for workers	3	100 or more 10 or more Less than ten	5 4 3
Exposure of a member of the public leading to an effective dose in excess of 10 mSv or Exposure of a worker in excess of statutory annual dose limits	2	100 or more 10 or more Less than ten	4 3 2

TABLE 3. SUMMARY OF RATING BASED ON DOSES TO INDIVIDUALS (cont.)

Level of exposure	Minimum rating	Number of individuals	Actual rating
Exposure of a member of the public in excess of statutory annual dose limits or Exposure of a worker in excess of dose constraints	1	100 or more 10 or more Less than ten	3 2 1 ^b
Cumulative exposure of workers or members of the public in excess of statutory annual dose limits	1	1 or more	1 ^b

^a Level 6 is not considered credible for any event involving radiation sources.

2.4. WORKED EXAMPLES

The purpose of these examples is to illustrate the rating guidance contained in this section of the manual. The examples are based on real events but have been modified slightly to illustrate the use of different parts of the guidance. The rating derived in this section is not necessarily the final rating as it would be necessary to consider the criteria in Sections 3 to 6 before defining the final rating.

Example 1. Overexposure of an electrician at a hospital — Level 2

Event description

While a service person was installing and adjusting a new radiotherapy machine in a hospital, he was not aware of an electrician working above the ceiling. He tested the machine, pointing the radiation beam towards the ceiling, and the electrician was probably exposed. The estimated whole body exposure range was between 80 mSv and 100 mSv effective dose. The electrician had no symptoms but as a precaution, a blood test was undertaken. As would be expected for this level of dose, the blood test was negative.

^b As explained in Section 2.3, the Level 1 definitions are based on defence in depth criteria explained in Sections 4–6, but they are included here for completeness.

Rating explanation

Criteria	Explanation
2.2.1. Activity released	Not applicable. No release.
2.3. Doses to individuals	One person (not an occupational radiation worker) received an effective dose greater than 10 mSv but less than "ten times the statutory annual whole body dose limit for workers". There were no deterministic health effects. Rating Level 2.
Rating for impact on people and the environment	Level 2.

Example 2. Overexposure of a radiographer — Level 2

Event description

A radiographer was disconnecting the source guide tube from a radiographic camera and noticed that the source was not in the fully shielded position. The exposure device contained an 807 GBq ¹⁹²Ir sealed source. The radiographer noticed that his pocket ion chamber was off-scale and notified the radiation safety officer (RSO) of the company. Because extremity dosimeters are not commonly used during radiographic operations, the RSO conducted a dose reconstruction. Based on the dose reconstruction, one individual may have received an extremity dose in the range of 3.3–3.6 Gy, which is in excess of the statutory annual dose limit of 500 mSv to the skin or the extremity. Whole body dosimeter results revealed that the radiographer received a whole body dose of approximately 2 mSv. The radiographer was admitted to the hospital for observation and was later released. No deterministic effects were observed.

Subsequent information obtained indicated that the individual had worn his dosimeter on his hip and his body may have shielded the dosimeter.

Rating explanation

Criteria	Explanation
2.2. Activity released	Not applicable. No release.
2.3. Doses to individuals	One worker received a dose in excess of the annual limit. No deterministic effects were observed, nor would they be expected. Level 2. (Even taking account of the possible shielding of the dosimeter, the effective dose was well below the criteria for Level 3).
Rating for impact on people and the environment	Level 2.

Example 3. Overexposure of an industrial radiographer – Level 3

Event description

Three workers were carrying out industrial radiography using a source of 3.3 TBq of ¹⁹²Ir on a 22.5 m high tower platform. For some reason, the ¹⁹²Ir source (pigtail) was disengaged (or never engaged) from the driver. At the end of the job, one of the workers unscrewed the guide tube, and the source fell on the platform without anyone noticing (no radiation pagers or pocket dosimeters were used). The workers left the work site and the next evening (23:00), an employee found the source and tried to identify it. He showed the source to another employee, and this latter employee noticed that the first employee had a swollen cheek. The first employee handed the source to his colleague and went down to wash his face. The second employee went down the tower with the source in his hand. When both employees decided to hand the source to their supervisor in his office, the alarming dosimeter of a worker from another company started to alarm indicating a high radiation field. The source was identified, and the employees were advised that the piece of metal was a dangerous radioactive source and to put it away immediately. The source was put in a pipe, and the owner of the company was contacted, after which the source was recovered. The time elapsed between identifying that the source was radioactive and the source recovery was about half an hour. The three construction staff members were sent for medical examination (including cytogenetics examination) and were admitted to hospital. One of them showed some deterministic effects (severe radiation burns to one hand). Five employees from the industrial radiography company had blood samples taken

for analysis at a cytogenetics laboratory, however no abnormalities were observed.

Rating explanation

Criteria	Explanation	
2.2. Activity released	Not applicable.	
2.3. Doses to individuals	One person showed deterministic effects from the radiation. This gives a rating of Level 3.	
Rating for impact on people and the environment	Level 3.	

Example 4. Breakup of an abandoned highly active source — Level 5

Event description

A private radiotherapy institute moved to new premises, taking with it a ⁶⁰Co teletherapy unit and leaving in place a 51 TBq ¹³⁷Cs teletherapy unit. They failed to notify the licensing authority as required under the terms of the institute's licence. The former premises were subsequently partly demolished. As a result, the ¹³⁷Cs teletherapy unit became totally insecure. Two people entered the premises and, not knowing what the unit was, but thinking it might have some scrap value, removed the source assembly from the machine. They took it home and tried to dismantle it. In the attempt, the source capsule was ruptured. The radioactive source was in the form of caesium chloride salt, which is highly soluble and readily dispersible. As a result, several people were contaminated and irradiated.

After the source capsule was ruptured, the remnants of the source assembly were sold for scrap to a junkyard owner. He noticed that the source material glowed blue in the dark. Several persons were fascinated by this and over a period of days, friends and relatives came and saw the phenomenon. Fragments of the source the size of rice grains were distributed to several families. This continued for five days, by which time a number of people were showing gastrointestinal symptoms arising from their exposure to radiation from the source. The symptoms were not initially recognized as being due to irradiation. However, one of the persons irradiated made the connection between the illnesses and the source capsule and took the remnants to the public health department in the city.

This action began a chain of events, which led to the discovery of the accident. A local physicist was the first to monitor and assess the scale of the accident and took actions on his own initiative to evacuate two areas. At the same time, the authorities were informed, upon which the speed and the scale of the response were impressive. Several other sites of significant contamination were quickly identified and residents evacuated. As a result of the event, eight people developed acute radiation syndrome, and four people died from radiation exposure.

Rating explanation

Criteria	Explanation The source was broken up, and therefore the bulk of the activity was released into the environment. The D_2 value for 137 Cs from Appendix III is 20 TBq, so the release was about 2.5 times the D-value, which is well below the value for Level 4 "greater than 250 times the D_2 value".		
2.2. Activity released			
2.3. Doses to individuals	A single death from radiation would be rated at Level 4. Because four people died, the rating should be increased by one.		
Rating for impact on people and the environment	Level 5.		

Example 5. Iodine-131 release from reactor — Level 5

Event description

The graphite moderator of an air-cooled plutonium production reactor had a fire, which resulted in a significant release of radioactive material. The fire started during the process of annealing the graphite structure. During normal operation, neutrons striking the graphite result in distortion of the crystal structure of the graphite. This distortion results in a buildup of stored energy in the graphite. A controlled heating annealing process was used to restore the graphite structure and release the stored energy. Unfortunately, in this case, excessive energy was released, resulting in fuel damage. The metallic uranium fuel and the graphite then reacted with air and started burning. The first indication of an abnormal condition was provided by air samplers about 800 m away. Radioactivity levels were 10 times that normally found in air.

Sampling closer to the reactor building confirmed radioactivity releases were occurring. Inspection of the core indicated the fuel elements in approximately 150 channels were overheated. After several hours of trying different methods, the fire was extinguished by a combination of water deluge and switching off the forced air cooling fans. The plant was cooled down. The amount of activity released was estimated to be between 500 and 700 TBq of ¹³¹I and 20 to 40 TBq of ¹³⁷Cs. There were no deterministic effects and no one received a dose approaching ten times the statutory annual whole body dose limit for workers.

Rating explanation

Criteria	Explanation		
2.2. Activity released	The factor for the radiological equivalence of ¹³⁷ Cs from Table 2 is 40, so the total release was radiologically equivalent to between 1300 and 2300 TBq ¹³¹ I. As the upper limit is well below 5000 TBq, this is rated at Level 5, "equivalent to hundreds to thousands of TBq ¹³¹ I"		
2.3. Doses to individuals	Not applicable. Actual individual doses are not given but as no one received doses approaching the Level 3 criteria, the individual dose criteria cannot give rise to a higher rating than that already derived from the large release criteria.		
Rating for impact on people and the environment	Level 5.		

Example 6. Overheating of high level waste storage tank in a reprocessing facility — Level 6

Event description

The cooling system of a highly radioactive waste storage tank failed, resulting in a temperature increase of the contents of the tank. The subsequent explosion of dry nitrate and acetate salts had a force of 75 tons of TNT. The 2.5 m thick concrete lid was thrown 30 m away. Emergency measures, including evacuation were taken to limit serious health effects.

The most significant component of the release was 1000 TBq of 90 Sr and 13 TBq of 137 Cs. A large area, measuring 300 × 50 km was contaminated by more than 4 kBq/m² of 90 Sr.

Criteria	Explanation		
2.2. Activity released	The factors for the radiological equivalence of ⁹⁰ Sr and ¹³⁷ Cs from Table 2 are 20 and 40 respectively, so the total release was radiologically equivalent to 20 500 TBq ¹³¹ I. This is rated at Level 6 "equivalent to thousands to tens of thousands of TBq ¹³¹ I".		
2.3. Doses to individuals	Not necessary to consider, as event is already rated at Level 6.		
Rating for actual consequences	Level 6.		

Example 7. Major release of activity following criticality accident and fire — Level 7

Event description

Design weaknesses and a poorly planned and conducted test led to a reactor going supercritical. Attempts were made to shut the reactor down but an energy spike occurred, and some of the fuel rods began to fracture, placing fragments of the fuel rods in line with the control rod columns. The rods became stuck after being inserted only one-third of the way, and were therefore unable to stop the reaction. The reactor power increased to around 30 GW, which was ten times the normal operational output. The fuel rods began to melt, and the steam pressure rapidly increased, causing a large steam explosion. Generated steam travelled vertically along the rod channels in the reactor, displacing and destroying the reactor lid, rupturing the coolant tubes and then blowing a hole in the roof. After part of the roof blew off, the inrush of oxygen, combined with the extremely high temperature of the reactor fuel and graphite moderator, sparked a graphite fire. This fire was a significant contributor to the spread of radioactive material and the contamination of outlying areas.

The total release of radioactive material was about 14 million TBq, which included 1.8 million TBq of 131 I, 85 000 TBq of 137 Cs and other caesium radioisotopes, 10 000 TBq of 90 Sr and a number of other significant isotopes.

Criteria	Explanation		
2.2. Activity released	The factors for the radiological equivalence of ⁹⁰ Sr and ¹³⁷ Cs from Table 2 are 20 and 40 respectively, so the total release was radiologically equivalent to 5.4 million TBq ¹³¹ I. This is rated at the highest level on the scale, Level 7 "equivalent to more than several tens of thousands of TBq ¹³¹ I". Although other isotopes would have been present, there is no need to include them in the calculation, as the isotopes listed are already equivalent to a Level 7 release.		
2.3. Doses to individuals	Not necessary to consider, as event is already rated at Level 7.		
Rating for impact on people and the environment	Level 7.		

3. IMPACT ON RADIOLOGICAL BARRIERS AND CONTROLS AT FACILITIES

3.1. GENERAL DESCRIPTION

The guidance in this section is only applicable to events within authorized facilities, where a site boundary is clearly defined as part of their licensing. It is only applicable at major facilities where there is the potential (however unlikely) for a release of radioactive material that could be rated at Level 5 or above.

Every event needs to be considered against the criteria for impact on people and the environment and the criteria for impact on defence in depth, and it could be argued that those two sets of criteria cover all the issues that need to be addressed in rating an event. However, if this were done, then two key types of events would not be rated at a level appropriate to their significance.

The first type of event is where significant damage occurs to the primary barriers preventing a large release (e.g. a reactor core melt or loss of confinement of very large quantities of radioactive material at a nuclear fuel reprocessing facility). In this type of event, the principle design protection has failed, and the only barriers preventing a very large release are the remaining containment systems. Without specific criteria to address such events, they would only be rated at Level 3 under defence in depth, the same level as a "near accident with no redundancy remaining". The criteria for Level 4 and Level 5 specifically address this situation.

The second type of event is where the primary barriers preventing a large release remain intact, but a major spillage of radioactive materials or a significant increase in dose rate occurs at facilities handling large quantities of radioactive material. Such events could well be rated at Level 1 under defence in depth due to the large numbers of barriers that would still be in place. However, these events represent a major failure in the management controls for handling radioactive material and hence in themselves suggest an underlying risk of events with significant impact on people and the environment. The criteria for Levels 2 and 3 specifically address this second type of event.

The significance of contamination is measured either by the quantity of activity spread or the resultant dose rate. These criteria relate to dose rates in an operating area but do not require a worker to be actually present. They should not be confused with the criteria for doses to workers in Section 2.3, which relate to doses actually received.

Contamination levels below the value for Level 2 are considered insignificant for the purpose of rating an event under this criterion; it is only the impact on defence in depth which has to be considered at these lower levels.

It is accepted that the exact nature of damage and/or contamination may not be known for some time following an event with consequences of this nature. However, it should be possible to make a broad estimate in order to decide an appropriate provisional rating on the event rating form. It is possible that subsequent re-evaluation of the situation would necessitate re-rating the event.

For all events, the criteria related to people and the environment (Section 2) and defence in depth (Sections 4, 5 and 6) must also be considered, as they may give rise to a higher rating.

3.2. DEFINITION OF LEVELS

Level 5

For events involving reactor fuel (including research reactors):

"An event resulting in the melting of more than the equivalent of a few per cent of the fuel of a power reactor or the release⁹ of more than a few per cent of the core inventory of a power reactor from the fuel assemblies¹⁰."

The definition is based on the total inventory of the core of a power reactor, not just the free fission product gases (the "gap inventory"). Such an amount requires significant release from the fuel matrix as well as the gap inventory. It should be noted that the rating based on fuel damage does not depend on the state of the primary circuit.

For research reactors, the fraction of fuel affected should be based on quantities of a 3000 MW(th) power reactor.

⁹ Release here is used to describe the movement of radioactive material from its intended location but still contained within the facility boundary

¹⁰ Since the extent of fuel damage is not easily measurable, utilities and regulators should establish plant specific criteria expressed in terms of symptoms (e.g. activity concentration in the primary coolant, radiation monitoring in the containment building) to facilitate the timely rating of events involving fuel damage.

For other facilities:

"An event resulting in a major release of radioactive material at the facility (comparable with the release from a core melt) with a high probability of significant overexposure 11."

Examples of non-reactor accidents would be a major criticality accident, or a major fire or explosion releasing large quantities of radioactive material within the installation.

Level 4

For events involving reactor fuel (including research reactors):

"An event resulting in the release of more than about 0.1% of the core inventory of a power reactor from the fuel assemblies, as a result of either fuel melting and/or clad failure."

Again this definition is based on the total inventory of the core not just the "gap inventory" and does not depend on the state of the primary circuit. A release of more than 0.1% of the total core inventory could occur if either there is some fuel melting with clad failure, or if there is damage to a significant fraction ($\sim 10\%$) of the clad, thereby releasing the "gap inventory".

For research reactors, the fraction of fuel affected should be based on quantities of a 3000 MW(th) power reactor.

Fuel damage or degradation that does not result in a release of more than 0.1% of the core inventory of a power reactor (e.g. very localized melting or a small amount of clad damage) should be rated at Below scale/Level 0 under this criterion and then considered under the defence in depth criteria.

¹¹ 'High probability' implies a similar probability to that of a release from the containment following a reactor accident.

For other facilities:

"An event involving the release⁹ of a few thousand terabecquerels of activity from their primary containment¹² with a high probability of significant public overexposure¹¹."

Level 3

An event resulting in a release⁹ of a few thousand terabecquerels of activity into an area not expected by design¹³ which requires corrective action, even with a very low probability of significant public exposure."

"An event resulting in the sum of gamma plus neutron dose rates of greater than 1 Sv per hour in an operating area¹⁴ (dose rate measured 1 metre from the source).

Events resulting in high dose rates in areas not considered as operating areas should be rated using the defence in depth approach for facilities (see Example 49).

Level 2

"An event resulting in the sum of gamma plus neutron dose rates of greater than 50 mSv per hour in an operating area¹⁴ (dose rate measured 1 metre from the source)".

¹² In this context, the terms primary and secondary containment refer to containment of radioactive materials at non-reactor installations and should not be confused with the similar terms used for reactor containments.

¹³ Areas not expected by design are those whose design basis, for either permanent or temporary structures, does not assume that during operation or following an incident the area could receive and retain the level of contamination that has occurred and prevent the spread of contamination beyond the area. Examples of events involving contamination of areas not expected by design, are:

Contamination by radioactive material outside controlled or supervised areas, where normally no such material is present, for example floors, staircases, auxiliary buildings, and storage areas.

Contamination by plutonium or highly radioactive fission products of an area designed and equipped only for the handling of uranium.

¹⁴ Operating areas are areas where worker access is allowed without specific permits. It excludes areas where specific controls are required (beyond the general need for a personal dosimeter and/or coveralls) due to the level of contamination or radiation.

"An event resulting in the presence of significant quantities of radioactive material in the installation, in areas not expected by design¹³ and requiring corrective action."

In this context, 'significant quantity' should be interpreted as:

- (a) A spillage of liquid radioactive material radiologically equivalent to a spillage of the order of ten terabecquerels of ⁹⁹Mo.
- (b) A spillage of solid radioactive material radiologically equivalent to a spillage of the order of a terabecquerel of ¹³⁷Cs, if in addition the surface and airborne contamination levels exceed ten times those permitted for operating areas.
- (c) A release of airborne radioactive material contained within a building and radiologically equivalent to a release of the order of a few tens of gigabecquerels of ¹³¹I.

3.3. CALCULATION OF RADIOLOGICAL EQUIVALENCE

Table 4 gives the isotope multiplication factors for the radiological equivalence of facility contamination. The actual activity released should be multiplied by the factor given and then compared with the values given in the definition of each level for the isotope being used for comparison. If several isotopes are released, the equivalent value for each should be calculated and then summed. The derivation of these factors is given in Appendix I.

3.4. WORKED EXAMPLES

The purpose of these examples is to illustrate the rating guidance contained in this section of the manual. The examples are based on real events but have been modified slightly to illustrate the use of different parts of the guidance. The final row of the table gives the rating based on actual consequences (i.e. taking account of the criteria in Sections 2 and 3). It is not necessarily the final rating as it would be necessary to consider the defence in depth criteria before defining the final rating.

TABLE 4. RADIOLOGICAL EQUIVALENCE FOR FACILITY CONTAMINATION

Isotope	Multiplication factor for airborne contamination based on	Multiplication factor for solid contamination based on 137Cs equivalence	Multiplication factor for liquid contamination based on ⁹⁹ Mo equivalence
Am-241	2000	4000	50 000
Co-60	2.0	3	30
Cs-134	0.9	1	20
Cs-137	0.6	1	12
H-3	0.002	0.003	0.03
I-131	1	2	20
Ir-192	0.4	0.7	9
Mn-54	0.1	0.2	2
Mo-99	0.05	0.08	1
P-32	0.3	0.4	5
Pu-239	3000	5000	57 000
Ru-106	3	5	60
Sr-90	7	11	140
Te-132	0.3	0.4	5
U-235(S) ^a	600	900	11 000
U-235(M) ^a	200	300	3000
U-235(F) ^a	50	90	1000
U-238(S) ^a	500	900	10 000
U-238(M) ^a	100	200	3000
U-238(F) ^a	50	100	1000
Unat	600	900	11 000
Noble gases	Negligible (effectively 0)	Negligible (effectively 0)	Negligible (effectively 0)

 $^{^{\}rm a}\quad \text{Lung absorption types: S-slow, M-medium, F-fast. If unsure, use most conservative value.}$

Example 8. Event at a laboratory producing radioactive sources — Below scale/Level 0

Event description

An event occurred at a laboratory in which ¹³⁷Cs sources are produced. As a result of rebuilding work in another part of the laboratory building, there were problems with keeping a negative pressure differential in the laboratory. This led to airborne contamination with ¹³⁷Cs of the laboratory and a conduit connected to the laboratory.

The event resulted in low doses (<1 mSv) to both workers and members of the public. Measurements showed that the quantity of activity spread within the facility was approximately 3–4 GBq of 137 Cs, and that the quantity of activity released to the environment through the ventilation system was approximately 1–10 GBq.

Rating explanation

Criteria	Explanation		
2.2. Activity released	Based on Table 2, 1–10GBq of ¹³⁷ Cs is radiologically equivalent to 40–400GBq ¹³¹ I, which is much less than the value for rating under the release criteria of "tens to hundreds of terabecquerels of ¹³¹ I".		
2.3. Doses to individuals	All doses are less than 1 mSv so rating based on individual doses is Level 0.		
3.2. Radiological barriers and controls at facilities	Based on Table 4, airborne release of 4 GBq of ¹³⁷ Cs is radiologically equivalent to 2.4 GBq ¹³¹ I, which is much less than the value for rating under the contamination spread criterion of "a few tens of gigabecquerels of ¹³¹ I".		
Rating for actual consequences	Below Scale/Level 0		

Example 9. Fuel damage at a reactor — Below Scale/Level 0

Event description

During reactor operation, a slight increase in coolant activity was detected, indicating that some minor damage to the fuel was occurring. However, the level was such that continued operation was determined to be acceptable. Based upon the reactor coolant activity, the operator entered the refuelling outage expecting to find a small number of the 3400 fuel rods failed. The actual inspection, however, revealed that about 200 (6% of the total) rods had failed, though there was no fuel melting or significant release of radionuclides from the fuel matrix. The cause was found to be foreign material present in the reactor coolant causing local overheating of the fuel.

Rating explanation

Criteria	Explanation
2.2. Activity released	Not applicable. No release.
2.3. Doses to individuals	Not applicable. No doses.
3.2. Radiological barriers and controls at facilities	6% of the fuel rods failed leads to about 0.06% of the core inventory released into the coolant. This is less than the criterion for Level 4, giving a rating of Level 0 based on this criterion.
Rating for actual consequences	Below Scale/Level 0 (defence in depth criteria would give a higher rating)

Example 10. Spillage of plutonium contaminated liquid onto a laboratory floor — Level 2

Event description

A flexible hose feeding cooling water to a glass condenser in a glove box became detached. Water flooded the glove box and filled the glove until it burst. The spilled water contained about 2.3 GBq of ²³⁹Pu.

Criteria	Explanation		
2.2. Activity released	Not applicable.		
2.3. Doses to individuals	Because the spillage occurred as a liquid, there w no significant exposure of personnel.		
3.2. Radiological barriers and controls at facilities	The laboratory was not designed to contain spillages. The value for Level 2 from liquid spillages is defined as radiologically equivalent to ten terabecquerels of ^{99}Mo . From section 3.3, 2.3 GBq $^{239}Pu\equiv 130$ TBq ^{99}Mo . The Level 3 definition involves a few thousand terabecquerels of activity, so 2.3 GBq is well below this level.		
Rating for actual consequences	Level 2.		

Example 11. Plutonium uptake at a reprocessing facility – Level 2

Event description

Four employees entered a controlled radiation zone to perform work on a ventilation system. The work involved the removal of a component (baffle box) in a room located in a building that contained a plutonium processing facility. The facility had been non-functional since 1957 and had remained in a dormant state in preparation for decommissioning.

The workers were wearing protective and monitoring equipment. Cutting of the baffle box proceeded for an hour and 40 minutes and dust was observed falling from the box. When they stopped work and left the area, personal contamination monitors detected contamination on the clothing of all the workers. Immediate actions included placing work restrictions on affected personnel and initiating dose assessment through bioassay techniques. Initial exposure estimates were less than 11 mSv effective dose. Subsequently, maximum committed doses of between 24 and 55 mSv effective dose were assessed for the individuals involved. The annual limit at the time was 50 mSv.

Criteria	Explanation
2.2. Activity released	Not applicable. No release to the environment.
2.3. Doses to individuals	One worker received a dose greater than the annual limit. The number receiving such a dose was less than 10, so the rating is not increased due to the number of people involved. Rating Level 2.
3.2. Radiological barriers and controls at facilities	The contamination occurred during the decommissioning of a specific item in an area which had been prepared for the potential contamination (i.e. an area 'expected by design'). The criteria are therefore not applicable.
Rating for actual consequences	Level 2.

Example 12. Evacuation near a nuclear facility — Level 4

Event description

An accident at a nuclear power station, involving overheating of the fuel, led to failure of about half of the fuel pins and a subsequent release of radioactive material. (Failure of about half the fuel pins, without significant fuel melting would release about 0.5% of the total core inventory.) Local police, in consultation with the licensee and the regulatory authority, took the immediate decision to evacuate people within a 2 km radius of the facility and as a result, no one received doses above 1 mSv. Assessment of the release by experts at the facility suggested that the total activity was about 20 TBq, comprised about 10% ¹³¹I, 5% ¹³⁷Cs and the rest noble gases.

Criteria	Explanation		
2.2. Activity released	The fact that evacuation was undertaken is not relevant to rating. Based on Table 2, 1 TBq of ¹³⁷ Cs is radiologically equivalent to 40 TBq ¹³¹ I, so that the total release is radiologically equivalent to 42 TBq ¹³¹ I, which is close to the value for rating under the release criteria at Level 4 of 'tens to hundreds of terabecquerels of ¹³¹ I'.		
2.3. Doses to individuals	All doses were less than 1 mSv, so rating based on individual dose is Level 0.		
3.2. Radiological barriers and controls at facilities	The release from the fuel reaches the value for Level 4, "more than about 0.1% of the core inventory of a power reactor has been released from the fuel assemblies", but is less than the definition for Level 5, "more than a few per cent of the core inventory of a power reactor has been released from the fuel assemblies".		
Rating for actual consequences	Level 4.		

Example 13. Reactor core melt – Level 5

Event description

A valve in the condensate system failed closed, which reduced the amount of water being supplied to the steam generator. The main feedwater pumps and the turbine tripped within seconds.

The emergency feedwater pumps, which started as expected, were unable to inject water into the steam generators because several valves in the system were closed. The reactor coolant pumps continued circulating the water to the steam generators, but no heat could be removed by the secondary side since there was no water in the steam generators.

Pressure rose in the reactor cooling system until the reactor shutdown. A power operated relief valve opened in the line between the pressurizer and the quench tank, but unknown to the operator, this valve failed to reclose, allowing steam to continue discharging to the quench tank. Pressure dropped in the reactor cooling system. The quench tank rupture disc opened, and steam was released to the containment. As coolant pressure dropped, eventually water in

the upper-most area of the reactor (about 3–5 m above the fuel) flashed to steam.

The operators turned off the emergency water injection pumps because they thought there was still water in the pressurizer. The operators also turned off the reactor cooling pumps because they were concerned about damage due to potential excessive vibration. This resulted in a steam void forming in the reactor coolant loop. In addition, a steam bubble formed in the upper part of the reactor, above the fuel. Eventually as the fuel heated, this void expanded, the fuel cladding material overheated and more than 10% of the fuel melted. The containment system remained intact.

Water was eventually added to the reactor cooling system, and cooling of the reactor was assured.

Studies indicated that the release from the site was small, and the maximum potential off-site exposure was 0.8 mSv effective dose. Worker doses were well below the annual statutory limits.

Rating explanation

Criteria	Explanation		
2.2. Activity released	Although detailed quantities are not provided, it can be inferred from the small doses that the level of release to the environment was orders of magnitude below the value for Level 4.		
2.3. Doses to individuals	Doses to members of the public were less than 1 mSv, and the doses to workers did not reach the statutory annual dose limit.		
3.2. Radiological barriers and controls at facilities	More than a few per cent of the core was molten, giving a rating of Level 5.		
Rating for actual consequences	Level 5.		

4. ASSESSMENT OF THE IMPACT ON DEFENCE IN DEPTH FOR TRANSPORT AND RADIATION SOURCE EVENTS

This section deals with those events where there are no 'actual consequences', but some of the safety provisions failed. The deliberate inclusion of multiple provisions or barriers is termed 'defence in depth'. Annex I gives more background on the concept of defence in depth, particularly for major facilities.

The guidance in this section is for practices associated with radiation sources and the transport of radioactive material. Guidance for accelerators and for facilities involving the manufacture and distribution of radionuclides or the use of a Category 1 source is given in Section 6.

The safety of the public and workers during the transport and use of radiation sources is assured by good design, well controlled operation, administrative controls and a range of protection systems (e.g. interlocks, alarms and physical barriers). A defence in depth approach is applied to these safety provisions so that allowance is made for the possibility of equipment failure, human error and the occurrence of unplanned developments.

Defence in depth is thus a combination of conservative design, quality assurance, surveillance, mitigation measures and a general safety culture that strengthens each of the other aspects.

The INES rating methodology considers the number of safety provisions that still remained functional in an event and the potential consequences if all the safety provisions failed.

As well as considering these factors, INES methodology also considers "additional factors" (i.e. those aspects of the event that may indicate a deeper degradation within the management or the arrangements controlling the operations associated with the event).

This section is divided into three main sections. The first (Section 4.1) gives the general principles that are to be used to rate events under defence in depth. Because they need to cover a wide range of types of events, they are general in nature. In order to ensure that they are applied in a consistent manner, Section 4.2 gives more detailed guidance. The third section (Section 4.3) gives a number of worked examples.

4.1. GENERAL PRINCIPLES FOR RATING OF EVENTS

Although INES allocates three levels for the impact on defence in depth, the maximum potential consequences for some practices, even if all the safety provisions fail, are limited by the inventory of the radioactive material and the release mechanism. It is not appropriate to rate events associated with the defence in depth provisions for such practices at the highest of the defence in depth levels. If the maximum potential consequences for a particular practice cannot be rated higher than Level 4 on the scale, a maximum rating of Level 2 is appropriate under defence in depth. Similarly, if the maximum potential consequences cannot be rated higher than Level 2, then the maximum rating under defence in depth is Level 1.

Having identified the upper limit to the rating under defence in depth, it is then necessary to consider what safety provisions still remain in place (i.e. what additional failures of safety provisions would be required to result in the maximum potential consequences for the practice). This includes consideration of hardware and administrative systems for prevention, control and mitigation, including passive and active barriers. Consideration is also given as to whether any underlying safety culture issues are evident in the event that might have increased the likelihood of the event maximum potential consequences occurring.

The following steps should therefore be followed to rate an event:

- (1) The upper limit to the rating under defence in depth should be established by determining the rating for the maximum potential consequences of the relevant practices, based on the criteria in Sections 2 and 3 of this manual. Detailed guidance on establishing the maximum potential consequences is given in Section 4.2.1.
- (2) The actual rating should then be determined:
 - (a) firstly, by taking account of the number and effectiveness of safety provisions available (hardware and administrative) for prevention, surveillance and mitigation, including passive and active barriers;
 - (b) secondly, by considering those safety culture aspects of the event that may indicate a deeper degradation of the safety provisions or the organizational arrangements.

Detailed guidance on these two aspects of the rating process is given in Section 4.2.

In addition to considering the event under defence in depth, each event must also be considered against the criteria in Sections 2 and 3 (if applicable).

4.2. DETAILED GUIDANCE FOR RATING EVENTS

4.2.1. Identification of maximum potential consequences

The maximum potential consequences are derived from the source category based on the activity of the source (A) and the D value for the source from the IAEA's Categorization of Radioactive Sources [1] and its supporting reference [5]. The maximum potential consequences do not depend on the detailed circumstances of the actual event. The D values are given in terms of an activity above which a source is considered to be 'a dangerous source' and has a significant potential to cause severe deterministic effects if not managed safely and securely. The D values from the Safety Guide [1], which contains the more common isotopes, are reproduced in Appendix III. If D values for other isotopes are required, they can be found in the supporting Ref. [5].

Table 5 shows the relationship between A/D value, source category and the rating of the maximum potential consequences (should all the safety provisions fail). It also shows the maximum rating under defence in depth for each source category in accordance with the general principles for rating events described earlier. The actual ratings will be equal to or less than those shown in the bottom row of this table when the rating guidance given in Section 4.2.2 is applied.

Since the maximum rating under defence in depth is the same for Category 2 and 3 sources, they are considered together in the rest of this section.

TABLE 5. RELATIONSHIP BETWEEN A/D RATIO, SOURCE CATEGORY, MAXIMUM POTENTIAL CONSEQUENCES AND DEFENCE IN DEPTH RATING.

A/D Ratio	$0.01 \le A/D < 1$	$1 \le A/D < 10$	$10 \le A/D < 1000$	$1000 \le A/D$
Source category	Category 4	Category 3	Category 2	Category 1
Rating for the maximum potential consequences for a practice should all safety provisions fail	2	3	4	5 ^a
Maximum rating using defence in depth criteria	1	2	2	3

^a Higher levels are not considered credible for events involving radioactive sources.

D values do not apply specifically to irradiated nuclear fuel. However, events involving the transport of irradiated nuclear fuel should be assessed using the guidance in Section 4.2.2 for Category 1 sources.

As stated earlier, rating of events at accelerators uses the guidance in Section 6. For other machine sources, the guidance in this section is relevant. However, there is no simple method for categorizing machine sources based on their size etc. Therefore, it is necessary to use the general principles of INES. For machines where no event can result in any deterministic effects even when all the safety provisions fail, the events should be rated using the guidance in Section 4.2.2 for Category 4 sources. For machines where deterministic effects could occur if all the safety provisions fail, events should be rated using the guidance in Section 4.2.2 for Category 2 and 3 sources.

Category 5 sources are not included in Table 5, nor are they considered in the rating tables of section 4.2.2. The IAEA's Categorization of Radioactive Sources [1] explains that Category 5 sources cannot cause permanent injury to people. Thus events involving the failure of safety provisions for such sources need only be rated at Below scale/Level 0 or Level 1 under defence in depth. Some simple guidance on whether Below scale/Level 0 or 1 is appropriate is given in the introduction to Section 4.2.2.

Where an event involves a number of sources or a number of transport packages, it is necessary to consider whether to use the inventory of a single item or the total inventory of the packages/sources. If the reduction in safety requirements has the potential to affect all the items (e.g. a fire), then the total inventory should be used. If the reduction in safety requirements can only affect a single item (e.g. inadequate labelling of one transport package), the inventory used should be that of the package affected. Appendix III gives the methodology for calculating an aggregate D value.

In order to allow for the wide range of possible events covered by this guidance, the steps below should be followed to take into account the maximum potential consequences when assessing an event:

- If the activity is known, the A/D value should be determined by dividing the activity (A) of the radionuclide by the defined D value. The A/D ratio should be compared to the A/D ratios in Table 5 and a category assigned.
- If the actual activity is not known (e.g. an unidentified source found in scrap metal), the activity should be estimated from known or measured dose rates and by identification of the radionuclide. The category should then be assigned based on the A/D ratio.

- If the actual activity is not known and no measurements of dose rate are available, a source category should be estimated based on any available knowledge about the use of the source. Appendix IV gives examples of the different uses of sources and their likely category.
- For events involving packages containing fissile material (which is not "fissile-excepted" as defined in the Transport Regulations [6]):
 - Where safety provisions necessary to prevent criticality are affected, the event should be rated as if the package was a Category 1 source.
 - Where there is a failure of a provision that does not relate to criticality safety, for unirradiated fuel, the rating should be based on the actual activity involved using the A/D ratio. For irradiated fuel, the column for Category 1 sources should generally be used, though the actual A/D value could be calculated and used, if the quantities of irradiated material are extremely small.

4.2.2. Rating based on effectiveness of safety provisions

The following sections give guidance on the rating of a number of types of events associated with degradation of safety provisions. Section 4.2.2.2 covers events involving lost or found radioactive sources, devices or transport packages, Section 4.2.2.3 covers events where intended safety provisions have been degraded, and Section 4.2.2.4 covers a number of other safety related events.

In all cases where there is a choice of rating, an issue for consideration will be the underlying safety culture implications. Therefore, further guidance on this aspect is given in Section 4.2.2.1. In some of the cases where there is a choice of rating, other factors also need to be considered, and footnotes are provided to give guidance on the specific factors to be taken into account.

Events associated with Category 5 sources are not included in the sections below because they are generally rated at Below Scale/Level 0. However, a rating of Level 1 would be appropriate if all intended safety provisions had clearly been lost or there is evidence of a significant safety culture deficiency. Where there was no intent to provide specific controls over the location of Category 5 sources, their loss should only be rated at Below Scale/Level 0.

4.2.2.1. Consideration of safety culture implications

Safety culture has been defined as "that assembly of characteristics and attitudes in organizations and individuals which establishes that, as an overriding priority, protection and safety issues receive the attention warranted by their significance" [7]. A good safety culture helps to prevent incidents but,

on the other hand, a lack of safety culture could result in employees performing in ways not in accordance with the assumptions of the design. Safety culture has therefore to be considered as part of the defence in depth.

To merit the choice of the higher rating due to safety culture issues, the event has to be considered as a real indicator of an issue with the safety culture. Examples of such indications could be:

- A violation of authorized limits or requirements, or a violation of a procedure, without prior approval;
- A deficiency in the quality assurance process;
- An accumulation of human errors;
- A failure to maintain proper control over radioactive materials, including releases into the environment, spread of contamination or a failure in the systems of dose control; or
- The repetition of an event, where there is evidence that the operator has not taken adequate care to ensure that lessons have been learned or that corrective actions have been taken after the first event.

It is important to note that the intention of this guidance is not to initiate a long and detailed assessment but to consider if there is an immediate judgement that can be made by those rating the event. It is often difficult, immediately after the event, to determine if the rating of the event should be increased due to safety culture. A provisional rating should be provided in this case based on what is known at the time and a final rating can then take account of the additional information related to safety culture that will have arisen from a detailed investigation.

4.2.2.2. Events involving a lost or found radioactive source/device

Table 6 should be used for those events involving radioactive sources, devices and transport packages that have been misplaced, lost, stolen or found. If a source, device or transport package cannot be located, it may, in the first instance, be regarded as "missing". If, however, a search of the likely alternative locations is unsuccessful, it should be considered lost or stolen, in accordance with national requirements.

The loss of a radioactive source, device or transport package should be rated in terms of degradation of defence in depth. If the radioactive source, device or transport package is subsequently found, the earlier loss and subsequent discovery of the source should be considered as a single event. The original rating should be reviewed and the event could be re-rated (up or

down) on the basis of any extra information available. Relevant information to be considered should include:

- The location in which the source, device or transport package was found and how it got there;
- The condition of the source, device or transport package;
- The length of time the source, device or transport package was lost;
- The number of persons exposed and possible doses.

The revised rating should cover both the original defence in depth rating and the actual consequences. In most cases, it will be necessary to estimate or calculate the doses that have been received using realistic assumptions, rather than worst case scenarios.

A found radioactive source and a found device are considered together in Table 6. The former is intended to describe an unshielded source. A found device, on the other hand, is intended to describe the discovery of an orphan source still within an intact, shielded container.

There have been many examples of lost or found orphan sources being transferred into the metal recycling trade. As a consequence, it is increasingly common for metal dealers and steel smelters to check for such sources in incoming consignments of scrap metals. The most appropriate rating for such events is determined by using the "found orphan source" row of Table 6. If the source has been melted, the higher rating should be used. If the source is discovered prior to melting, the rating should depend on whether any safety provisions remain, as explained in footnote 1.

For events associated with contaminated metal, it may not be practical to identify the category of the source based on the guidance in Section 4.2.1. In these cases, the dose rate should be measured and the doses to people in the area estimated. The rating should then be based on these potential doses.

4.2.2.3. Events involving degradation of safety provisions

Table 7 should be used for those events where the radiation source, device or transport package is where it is expected to be, but there has been a degradation of safety provisions. These include a range of hardware provisions such as the transport packaging or source housing, other shielding or containment systems, interlocks or other safety/warning devices. They also include administrative controls such as labelling of transport packages, transport documentation, working and emergency procedures, radiological monitoring and use of personal alarm dosimeters. Facilities such as irradiators using a Category 1 source, teletherapy units or linear accelerators are likely to

TABLE 6. EVENT RATING FOR LOST OR FOUND RADIOACTIVE SOURCES, DEVICES OR TRANSPORT PACKAGES¹⁵

Type of events	Event rating depending on the source category		
	Cat. 4	Cat. 3 or Cat. 2	Cat. 1
Missing radioactive source, device or transport package subsequently recovered intact within an area under control.	1	1	1
Found source, device (including orphan sources and devices) or transport package.	1	1 or 2 ^a	2 or 3 ^a
Lost or stolen radioactive source, device or transport package not yet recovered.	1	2	3
Lost or stolen radioactive source, device or transport package subsequently located with confirmation that no unplanned exposures occurred but where a decision has been made and approved not to recover the source as it is in a safe or inaccessible location (e.g. underwater)	1	1	1
Misdelivered transport package, but receiving facility has all the radiation safety procedures required to handle the package.	0 or 1	1	1
Misdelivered transport package, but receiving facility does not have all the radiation safety procedures required to handle the package	1	1 or 2 ^b	2 or 3 ^b

^a The lowest proposed rating is more appropriate where it is clear that some safety provisions have remained effective (e.g. a combination of shielding, locking devices and warning signs).

b The lower rating may be more appropriate if the facility has some appropriate radiation safety procedures.

¹⁵ Wherever there is a choice of rating, a significant factor is whether there are safety culture implications as discussed in Section 4.2.2.1.

contain high integrity defence in depth provisions. As noted in the introduction to this section, events related to degradation of safety provisions at such facilities should be rated using Section 6.

TABLE 7. EVENT RATING FOR EVENTS INVOLVING DEGRADATION OF SAFETY PROVISIONS 15

Type of events	Event rating depending on the source category		
-	Cat. 4	Cat. 3 or Cat. 2	Cat. 1
A. No degradation of safety provisions.			
Although an abnormal event may have occurred, it has no significance in terms of the effectiveness of the existing safety provisions. Typical events include:			
 Superficial damage to shielding and/or source containers or leaking sources, resulting in minor surface contamination and spillage where low level contamination of persons has occurred. 	1	1	1
 Superficial damage to shielding and/or source containers or leaking sources, resulting in minor surface contamination and spillage where the resulting contamination is unusual but of little or no radiological significance. 	0 or 1	0 or 1	0 or 1
 Contamination in areas designed to cope with such events. 	0 or 1	0 or 1	0 or 1

¹⁵ Wherever there is a choice of rating, a significant factor is whether there are safety culture implications as discussed in Section 4.2.2.1.

TABLE 7. EVENT RATING FOR EVENTS INVOLVING DEGRADATION OF SAFETY PROVISIONS 15 (cont.)

Type of events	Event rating depending on the source category		
-	Cat. 4	Cat. 3 or Cat. 2	Cat. 1
— Foreseeable events where safety procedures were effective in preventing unplanned exposures and returning conditions to normal. This could include events such as the non-return of exposed sources (e.g. industrial radiography gamma source or brachytherapy source) provided they are safely recovered in accordance with existing emergency procedures.	0 or 1	0 or 1	0 or 1
 No damage or minor damage to transport package, with no increase in dose rate. 	0 or 1	0 or 1	0 or 1
B. Safety provision partially remaining			
One or more safety provisions have failed (for whatever reason), but there is at least one safety provision remaining.			
Typical events include:			
 Failure of part of an installed warning or safety system designed to prevent exposures to high dose rates. 	0 or 1 ^a	1 or 2 ^a	_b
 Failure to follow safety procedures (including radiological monitoring and safety checks), but where other existing safety provisions (hardware) remain effective. 	0 or 1 ^a	1 or 2 ^a	b

TABLE 7. EVENT RATING FOR EVENTS INVOLVING DEGRADATION OF SAFETY PROVISIONS 15 (cont.)

Type of events	Event rating depending on the source category		
·	Cat. 4	Cat. 3 or Cat. 2	Cat. 1
 Significant degradation of containment systems or defective closures. 	0 or 1 ^a	1 or 2 ^a	b
 Faulty packaging or tie-downs. Tamper indicating devices ineffective. 	0 or 1 ^c	0 or 1°	0 or 1 ^c
C. No safety provision remaining			
Event producing a significant potential for unplanned exposures, or which produce a significant risk of spreading contamination into areas where controls are absent.			
Typical events include:			
 Loss of shielding (e.g. due to fire or severe impact, making direct exposure to the source possible). 	1	1 or 2 ^d	2 or 3 ^e
 Failure of warning and safety devices such that entry into areas of high dose rate is possible. 	1	1 or 2 ^d	2 or 3 ^e
 Failure to monitor radiation levels where no other safety provisions remain or all other safety provisions have failed (e.g. to check that gamma sources are fully retracted after site radiography exposures). 	1	1 or 2 ^d	2 or 3 ^e
 Events where a source remains accidentally exposed, and there are no effective procedures in place to cope with the situation, or where such procedures are ignored. 	1	1 or 2 ^d	2 or 3 ^e

TABLE 7. EVENT RATING FOR EVENTS INVOLVING DEGRADATION OF SAFETY PROVISIONS¹⁵ (cont.)

Type of events	Event rating depending on the source category		
- -	Cat. 4	Cat. 3 or Cat. 2	Cat. 1
 Packaging found with inadequate or no shielding where there is significant potential for exposures. 	1	1 or 2 ^d	2 or 3 ^e

- The lower rating may be appropriate if there are a number of safety provisions remaining with no significant safety culture implications. Where there is essentially only a single safety layer remaining, the higher rating should be used.
- Rating of events involving partial degradation of the safety provisions for Category 1 sources installed in facilities should be based on the safety layer approach to ratings described in Section 6. Rating of other events involving Category 1 sources should be rated Level 1 or 2, the lower rating being more appropriate if there are a number of safety provisions still remaining with no significant safety culture implications.
- ^c The upper level would be appropriate unless the level of degradation is very low.
- ^d The maximum potential consequences for a Category 3 source installed in a fixed location within a facility cannot be higher than Level 2. Therefore, for events at such facilities, the maximum under defence in depth should be Level 1.
- Level 3 is only appropriate when the maximum potential consequences can be greater than Level 4. Facilities using category 1 sources should be rated using the guidance in Section 6. Application of that guidance would give a rating of Level 3 only if there is the potential for dispersion of the radioactive material. If the event relates only to degradation of safety provisions for preventing overexposure of workers, the guidance would give a rating of Level 2.

4.2.2.4. Other safety relevant events

Table 8 should be used for other safety-relevant events that are not covered by the previous tables.

TABLE 8. RATING FOR OTHER SAFETY RELEVANT EVENTS 16

Tour of counts	Event rating depending on the source category		
Type of events	Cat. 4	Cat. 3 or Cat. 2	Cat. 1
Member of the public receiving a dose from a single event in excess of annual statutory dose limits.	1	1	1
Workers or members of the public receiving cumulative doses in excess of annual statutory dose limits.	1	1	1
Absence of or serious deficiency in records such as source inventories, breakdowns in dosimetry arrangements.	1	1	1
Discharges to the environment in excess of authorized limits.	1	1	1
Non-compliance with licence conditions for transport.	1	1	1
Inadequate radiological survey of transport.	0 or 1 ^a	0 or 1 ^a	0 or 1 ^a
Contamination on packages/ conveyance where the resulting contamination is of little or no radiological significance.	0 or 1	0 or 1	0 or 1
Contamination on packages/ conveyance where a number of measurements reveal excessive contamination above the applicable limits, and there is potential for the public to be contaminated.	1	1	1

¹⁶ Wherever there is a choice of rating, a significant factor is whether there are safety culture implications as discussed in Section 4.2.2.1.

TABLE 8. RATING FOR OTHER SAFETY RELEVANT EVENTS¹⁶ (cont.)

Tune of exemts	Event rating depending on the source category		
Type of events	Cat. 4	Cat. 3 or Cat. 2	Cat. 1
Shipping documents, package labels or vehicle placards incorrect or absent. Marking of packages incorrect or absent.	0 or 1	0 or 1	0 or 1
Radioactive material in a supposedly empty package.	1	1 or 2 ^b	1, 2 or 3 ^b
Radioactive material in the wrong type or an inappropriate packaging.	0 or 1 ^c	1 or 2 ^c	2 or 3 ^c

^a The rating should take into account the degree of inadequacy of the surveys as well as any safety culture implications.

4.3. WORKED EXAMPLES

Example 14. Detachment and recovery of an industrial radiography source — Below Scale/Level 0

Event description

Industrial radiography was being undertaken at a petrochemical plant using a 1 TBq ¹⁹²Ir source. During an exposure, the source became detached in the exposed position. This was recognized when the radiographer re-entered the area with a survey meter. The controlled area barriers were checked and left in place, and assistance was sought from the national authorities. The authorities and the radiographers jointly planned the source recovery operation. Twelve hours after the event was first identified, the source was successfully recovered. Doses received (by three persons) as a result of the event, including the recovery of the source, were all below 1 mSv.

b The choice of rating should take into account the safety provisions that might still be in place even though the package was supposed to be empty.

^c The higher rating in each category reflects situations where the wrong or inappropriate packaging could reasonably result in inadvertent exposures.

Criteria	Explanation
2.3. Doses to individuals:	Doses received were below the value for Level 1.
4.2.1. Maximum potential consequences:	The D value for ¹⁹² Ir is 0.08 TBq, so the A/D ratio was 12 (i.e. a Category 2 source).
4.2.2. Effectiveness of safety provisions:	This is a foreseeable event in industrial radiography and contingency plans, and equipment to deal with such events are expected to be available. The monitoring by the radiographer was also effective. Based on the fourth bullet of section A of Table 7, "Foreseeable events where safety procedures were effective in preventing unplanned exposures and returning conditions to normal," the rating could be either Below scale/Level 0 or Level 1. Below scale/Level 0 is chosen, as there were no indications of safety culture issues.
Overall rating:	Below Scale/Level 0.

Example 15. Derailment of a train carrying spent fuel — Below Scale/Level 0

Event description

A train with three wagons, each containing a package of spent fuel, derailed at a speed of 28 km/h. The rail broke when the train went over it. Two of the rail wagons were derailed but remained upright, the other was leaning over and had to be made stable. Thirty six hours later, the wagons were on their way again. There were no radiological consequences.

Criteria	Explanation
2.3. Doses to individuals:	There were no doses reported.
4.2.1. Maximum potential consequences:	Spent fuel packages should be rated using the guidance for Category 1 sources.
4.2.2. Effectiveness of safety provisions:	Based on the fifth bullet of section A in Table 7, 'no damage or minor damage to transport package, with no increase in dose rate', the rating could be either Below scale/Level 0 or Level 1. Below scale/Level 0 is chosen, as there were no indications of safety culture issues.
Overall rating:	Below Scale/Level 0.

Example 16. Package damaged by forklift — Below Scale/Level 0

Event description

A Type A package was reported as damaged at an airport. Early reports suggested that the package had only been scuffed by the wheel of a fork lift truck. The consignor was requested to assess the damage to the package and determine what should be done with it. The consignor was able to repackage the contents (two ²⁵²Cf sources — 1.98 MBq each) and enable the package to continue. They were also equipped to overpack the Type A package and return it to its origin. It was confirmed that there was minimal damage to the original outer packaging.

Criteria	Explanation
2.3. Doses to individuals:	Doses received were below the value for Level 1.
4.2.1. Maximum potential consequences:	The D-value for ²⁵² Cf is 0.02 TBq, giving an A/D ratio of <0.01. Thus, the package contained Category 5 sources.
4.2.2. Effectiveness of safety provisions:	There was no degradation of safety provisions. According to the introduction to Section 4.2.2, the rating is Below scale/Level 0.
Overall rating:	Below Scale/Level 0.

Example 17. Stolen industrial radiography source — Level 1

Event description

An industrial radiography device containing a 4 TBq ¹⁹²Ir source was reported as stolen to the national authorities. A press release was issued, and investigation of the surrounding areas was carried out. Twenty four hours later, the device was found in a ditch adjacent to a highway with no damage to the shielding and completely intact. No individuals were believed to have been exposed.

Rating explanation

Criteria	Explanation
2.3. Doses to individuals:	There were no doses from the event or activity released.
4.2.1. Maximum potential consequences:	The D value for 192 Ir is 0.08 TBq, so the A/D ratio was 50 (i.e. a Category 2 source).
4.2.2. Effectiveness of safety provisions:	The initial event is a lost or stolen Category 2 source, which according to row three of Table 6 gives a rating of Level 2. When the device was found, a review of the rating was possible. Since the device was found with all the safety provisions remaining and no indication that they had been breached, a final rating of Level 1 was appropriate based on row 2 of Table 6.
Overall rating:	Level 1.

Example 18. Various radioactive sources found in scrap metal — Level 1

Event description

The regulator was notified by a scrap metal company that it had a radiation alarm from its portal detector. Using handheld survey equipment, the regulator measured an elevated radiation level at the surface of a 12 m container of 30 μ Sv/h. The container was unloaded by a firm specializing in tracing and recovering radioactive sources in scrap. Three identical stainless steel source holders were found, each containing a 137 Cs source but with no shutter mechanisms. Two of the source holders had identification marks which enabled the sources to be characterized as 2 GBq of 137 Cs and 8 GBq of 137 Cs. The dose rate at the surface of the three separate source holders was about 4.5, 4.2 and 17 mSv/h, and the activity of the separate sources was approximately 1.85 GBq, 1.85 GBq and 7.4 GBq. The container had been in transit for nearly one month, but the origin of the three sources could not be determined. The sources were secured and transported to an appropriate radioactive waste facility.

Rating explanation

Criteria	Explanation
2.3. Doses to individuals:	Considering the potential doses during transportation and handling of these sources, it is not considered credible that doses above 10 mSv could have been received, or that ten or more people could have been exposed (i.e. Level 1).
4.2.1. Maximum potential consequences:	Two of the sources were known to be 137 Cs and based on the dose rates and activity measurements, the third source appeared to be the same as the smaller of the two identified sources. The D value for 137 Cs is 1×10^{-1} TBq and the total source activity was 11.1 GBq, resulting in an A/D ratio of $0.01 \le A/D < 1$. Therefore it was a Category 4 source.
4.2.2. Effectiveness of safety provisions:	The event was the discovery of three orphan sources. From the second row of Table 6, Level 1 is appropriate.
Overall rating:	Level 1.

Example 19. Loss of a density gauge — Level 1

Event description

A moisture-density gauge was lost and presumed stolen from a truck at a construction site. The gauge contained a ¹³⁷Cs source (0.47 GBq) and an Am-241/Be neutron source (1.6 GBq). It was reported to the national authorities, a press release was issued and an investigation of the surrounding areas was undertaken. The gauge was recovered a few days later with no signs of damage.

Rating explanation

Criteria	Explanation
2.3. Doses to individuals:	There were no doses from the event.
4.2.1. Maximum potential consequences:	It is necessary to calculate the aggregate A/D value as explained in Appendix III. The D value for $^{137}\mathrm{Cs}$ is 0.1 TBq compared to a source activity of 0.47 GBq and the D value for $^{241}\mathrm{Am/Be}$ is 0.06 TBq compared to a source activity of 1.6 GBq, giving an aggregate A/D of 0.47/100 + 1.6/60 = 0.031. Thus the aggregate A/D ratio is between 0.01 and 1 and the source can be categorized as Category 4.
4.2.2. Effectiveness of safety provisions:	From the second row of Table 6 Level 1 is appropriate. Its recovery allowed the event to be reassessed as a 'Lost or stolen radioactive source subsequently located' (fourth row), which for a Category 4 source remains at Level 1.
Overall rating:	Level 1.

Example 20. Radioactive source stolen during transport — Level $\bf 1$

Event description

When a package of a sealed 1.85 GBq 60 Co source was delivered by the shipper, it was found to be empty. The source was found seven hours later in a delivery truck. The package had been intentionally opened. 1.85 GBq of 60 Co delivers a dose rate of 0.5 mSv/h at a distance of 1 m.

It appeared that the event was a direct result of failure to comply with the regulations for the transport of radioactive materials:

- The security seal required by the regulations was not affixed to the package;
- The shipping declaration had not been completed; and
- The 'radioactive' label did not appear to have been fixed to the container (although this was never clearly established).

Rating explanation

Criteria	Explanation
2.3. Doses to individuals:	Based on interviews of personnel involved and postulation of likely scenarios of what might have happened to the source, dose assessments were carried out. It was concluded that neither the driver nor the delivery personnel received measurable doses.
4.2.1. Maximum potential consequences:	The D value of 60 Co is 0.03 TBq, giving an A/D ratio between 0.01 and 1 and hence a Category 4 source.
4.2.2. Effectiveness of safety provisions:	Based on the fifth bullet of section C of Table 7, "packaging found with inadequate or no shielding where there is significant potential for exposures," the rating is Level 1.
Overall rating:	Level 1.

Example 21. Spillage of radioactive material in a nuclear medicine department

— Level 1

Event description

A trolley used to transfer radionuclides from the radiopharmacy to the injection/treatment room in a hospital was involved in a collision. The event occurred in a hospital corridor and a single dosage of ¹³¹I (4 GBq in liquid form) was spilled on the floor. Two persons (a nurse and a patient) were contaminated (hands, outer clothing and shoes), each by an estimated activity of 10 MBq of ¹³¹I. Staff from the nuclear medicine department were called, and the two people were decontaminated within an hour of the event.

Estimated doses to the two persons involved were minimal (less than 0.5 mSv committed effective dose). The area of the spill was temporarily closed for two weeks (equivalent to two half lives) and was then successfully decontaminated by nuclear medicine staff.

Rating explanation

Criteria	Explanation	
2.3. Doses to individuals:	Doses received were below the value for Level 1.	
3.2. Radiological barriers and controls at facilities	Not applicable as the facility did not handle large quantities of radioactive material (see 1 st paragraph of Section 3.1).	
4.2.1. Maximum potential consequences:	The D value of 131 I is 0.2 TBq, giving an A/D ratio of between 0.01 and 1, hence it was a Category 4 source.	
4.2.2. Effectiveness of safety provisions:	As the source container was broken, there were no safety provisions remaining, and section C of Table 7 is appropriate, giving a rating of Level 1.	
Final rating:	Level 1.	

Example 22. Train collision with radioactive material packages — Level 1

Event description

A collision occurred between a train and a baggage truck that was crossing the railway line in a station.

Type A packages were amongst the luggage. There were seven cartons containing a range of radionuclides and two drums, each containing a technetium generator (using molybdenum), with an activity of 15 GBq (30 GBq at the start of the journey).

Being light, the cartons were only slightly damaged, and no radioactive material was lost from them. On the other hand, the two drums were thrown from the packages, and one source container broke, contaminating the cab of the locomotive and the gravel under the track. There were 291 persons screened for contamination, and 19 had positive results, which were not found to be significant. All doses received were less than 0.1 mSv. The resulting contamination was no reason for concern in view of the small quantities involved and the short half-lives of the radioisotopes.

A substantial amount of decontamination equipment was deployed. Two tracks were closed for a day and the locomotive was decontaminated.

Rating explanation

Criteria	Explanation	
2.3. Doses to individuals:	Doses received were below the value for Level 1.	
4.2.1. Maximum potential consequences:	The D value of ⁹⁹ Mo is 300 GBq (and this includes the effects of the daughter product Tc), giving an A/D ratio between 0.01 and 1 and hence the sources were Category 4.	
4.2.2. Effectiveness of safety provisions:	As a source container was broken, there were no safety provisions remaining and section C of Table 7 is appropriate, giving a rating of Level 1.	
Final rating:	Level 1.	

Example 23. Supposedly empty shipping containers found to contain nuclear material — Level 1

Event description

A fuel manufacturing plant routinely receives uranium oxide slightly enriched in ²³⁵U from overseas. The material travels in special cans mechanically sealed within a sea container. After taking out the material, the fuel manufacturer sends the empty cans back to their provider.

Upon receiving a container of 150 cans that were supposed to be empty, the uranium oxide provider discovered that two cans were in fact full, containing a total of 100 kg of uranium oxide. The estimated activity of the material was 8 GBq. The outer surface of the cans and the sea container were found to be clean. No worker or member of the public received any unanticipated dose from this event.

Criteria Explanation		
2.3. Doses to individuals:	There were no doses reported from this event.	
4.2.1. Maximum potential consequences:	Criticality was not an issue here because of the low enrichment, and therefore the event should be categorized based on A/D. (See final bullet of Section 4.2.1). The D value is not specified in Appendix III but is given in [5]. For enrichments of less than 10%, which is the case here, the D value is so high as to be unlimited. Therefore the A/D value is <0.01, which means the material can be treated as Category 5 sources.	
4.2.2. Effectiveness of safety provisions:	Although the packaging for empty cans was the same as if they were full (mechanical seal as well as container conditions), labelling for the transport was less demanding and precautions for handling were slightly relaxed. The key point is that authorized limits were breached. There were significant safety culture issues associated with the event, and some of the provided safety provisions failed. Therefore, based on the third paragraph of Section 4.2.2, the event is rated at Level 1.	
Final rating:	Level 1.	

Example 24. Suspicious dose on film badge — Level 1

Event description

A radiation technician's annual cumulative exposure level was indicated to be 95 mSv by her film badge record. This was found in the course of an inspection of the hospital at which she worked. The regulatory authority inspected the hospital thoroughly and found one of the individual's monthly records indicating 54 mSv. However, the hospital had not taken any special actions until the inspection. The hospital has no radiation generator such as a linear accelerator (LINAC), and no obvious reason for the single over-exposure was found. There was some possibility of mischief by a colleague, but no direct evidence was found. According to a medical examination, which included blood tests, no abnormalities were found. The person also had no symptom suggesting a deterministic effect. The person was transferred to

another section and was provided with additional training. Making the worst case assumption that the dose was real, she was also barred from entering controlled areas.

Rating explanation

Criteria	Explanation
2.3. Doses to individuals:	There were no deterministic effects observed on the technician. While the blood tests showed that no serious doses had been received, it could not be proved that no radiation exposure had taken place. A detailed investigation was carried out to determine whether the radiation exposure took place or not. The investigation took into account:
	 The lack of any sources of high radiation in her normal workplace or anywhere she went during the period since the dosimeter was issued; Colleagues who were always near her during potential exposure periods and whose dosimeters showed normal readings; Additional dosimeters worn during some of the period of interest.
	It was ultimately concluded that she did not receive the radiation exposure and that the dose should be removed from her record.
4.2.1. Maximum potential consequences:	Not applicable.
4.2.2. Effectiveness of safety provisions:	Although the event involves no real dose, there are other factors involved in the event, such as the failure to monitor personnel radiation exposure records and to follow up on unusual readings. Based on row 3 of Table 8, the event is rated at Level 1.
Final rating:	Level 1.

Example 25. Melting of an orphan source — Level 2

Event description

An orphan source of 1 TBq of ¹³⁷Cs inadvertently included in scrap metal was melted in a steel factory. Fifty employees at the factory received an estimated dose of 0.3 mSy each.

Rating explanation

Criteria	Explanation	
2.2. Activity release	It was estimated that 10% of the activity was released due to the melting, which resulted in an airborne activity release of 0.1 TBq of 137 Cs. The D_2 value for 137 Cs is 0.1 TBq, so the release is far less than the criterion for Level 5 of 2500 times the D_2 value (section 2.2.2).	
2.3. Doses to individuals:	Doses received were below the value for Level 1.	
4.2.1. Maximum potential consequences:	The D value for 137 Cs is 1×10^{-1} TBq, and the source activity (A) is 1 TBq, resulting in an A/D ratio of $1000 > A/D \ge 10$. Therefore, it is classified as a Category 2 source.	
4.2.2. Effectiveness of safety provisions:	Based on the second row of Table 6, the rating should be Level 1 or 2. Considering that the source was melted, the final rating should be Level 2 based on footnote a in Table 6.	
Final rating:	Level 2.	

Example 26. Loss of a high activity radiotherapy source — Level 3

Event description

A source inventory check at a hospital that had been closed for some time revealed that a teletherapy head containing a 100 TBq ⁶⁰Co source was missing. The unit had been stored in a dedicated facility, but an inventory check had not been carried out for several weeks. It was suspected that the unit had been taken out of the hospital by unauthorized persons. A search was carried out, and one day later, the source was located on open land two kilometres away.

The unit had been dismantled, and the source was unshielded but not breached. It was recovered by the national authorities.

The subsequent investigation indicated that several people had been exposed as a result of the event, as follows:

- One person: 20 Gy to the hands, 500 mSv effective dose. Radiation injuries observed on one hand, requiring skin grafts and the amputation of one finger;
- Two persons: 2 Gy to hands, 400 mSv effective dose;
- Twelve persons: 100 mSv effective dose. (The statutory annual whole body dose limit for workers was 20 mSv.)

Rating explanation

Criteria	Explanation	
2.3. Doses to individuals:	Three people received doses greater than ten times the statutory annual whole body dose limit for workers. One of these people suffered a health effect. Both these aspects give a rating of Level 3. Twelve persons received doses higher than 10 mSv. According to the dose received, the rating is Level 2, and it should be uprated to Level 3 due to the number of persons affected.	
4.2.1. Maximum potential consequences:	The D value for 60 Co is 0.03 TBq, and the A/D ratio is greater than 1000 (i.e. it was a Category 1 source/device).	
4.2.2. Effectiveness of safety provisions:	The initial rating was made before the source was found. Thus the event is a lost or stolen source/device. Using Table 6, the event would be rated at Level 3.	
Final rating:	Level 3.	

5. ASSESSMENT OF IMPACT ON DEFENCE IN DEPTH SPECIFICALLY FOR EVENTS AT POWER REACTORS WHILE AT POWER

This section deals with those events where there are no "actual consequences," but some of the safety provisions failed. The deliberate inclusion of multiple provisions or barriers is termed "defence in depth."

The concept of defence in depth is not explained in detail here, as it will be familiar to the majority of those applying this manual to events at power reactors. However, Annex I does give some additional background material.

This section applies specifically to rating events at power reactors while at power, but it should also be used to rate events in hot shutdown or startup conditions as the safety case is quite similar to that for power operation. However, once the reactor is in cold shutdown, while some of the safety systems are still required to assure the safety functions, usually more time is available. Also in shutdown conditions, the configurations of the barriers are sometimes quite different (for example, open primary coolant system, open containment). For these reasons a different approach to rating events is proposed, and events during reactor shutdown should generally be rated using the guidance in Section 6. However, if a facility has an approved safety case based on the initiator and safety system approach, it may be possible to use the initiator approach described in this section for rating events.

Events on reactors that are being decommissioned where the fuel has been removed from the reactor should also be rated using Section 6 as should events at research reactors in order to take proper account of the range of maximum potential consequences and design philosophy.

One facility can, of course, cover a number of practices, and each practice must be considered separately in this context. For example, reactor operations, work in hot cells and waste storage, should be considered as separate practices, even though they can all occur at one facility. Rating events associated with hot cells or waste storage should be rated using the guidance in Section 6. This section of the manual is specific to events associated with the operation of power reactors.

The approach to rating is based on assessing the likelihood that the event could have led to an accident, not by using probabilistic techniques directly, but by considering whether safety provisions were challenged and what additional failures of safety provisions would be required to result in an accident. Thus a 'basic rating' is determined by taking account of the number and effectiveness of safety provisions available (hardware and administrative) for prevention, control and mitigation, including passive and active barriers.

To allow for any underlying "additional factors," consideration is also given to increasing the "basic rating". This increase allows for those aspects of the event that may indicate a deeper degradation of the plant or the organizational arrangements of the facility. Factors considered are common cause failures, procedural inadequacies and safety culture issues. Such factors may not have been included in the basic rating and may indicate that the significance of the event with respect to defence in depth is higher than the one considered in the basic rating process. Accordingly, in order to communicate the true significance of the event to the public, increasing the rating by one level is considered.

The other two sections on defence in depth include guidance related to the "maximum potential consequences" of events. However, this aspect does not need to be considered here as the inventory of a power reactor is such that, should all the safety provisions fail, an accident with a rating of Level 5 or above is possible. The maximum level under defence in depth is therefore Level 3.

This section of the manual is divided into three main sections. The first gives the guidance for assessing the basic rating for events occurring while the reactor is at power (known as the "initiator approach"). The second section (Section 5.2) gives the guidance associated with uprating events. Section 5.3 provides a number of worked examples.

5.1. IDENTIFICATION OF BASIC RATING TAKING ACCOUNT OF THE EFFECTIVENESS OF SAFETY PROVISIONS

Because the safety analysis for reactor installations during power operation follows a common international practice, it is possible to give fairly specific guidance about how to assess the safety provisions for events involving reactors at power. The approach is based on consideration of initiators, safety functions and safety systems. These terms will be familiar to those involved in safety analysis, but further explanation of the terms is provided below.

An initiator or initiating event is an identified event that leads to a deviation from the normal operating state and challenges one or more safety functions. Initiators are used in safety analysis to evaluate the adequacy of installed safety systems; the initiator is an occurrence that challenges the safety systems and requires them to function.

Events involving an impact on defence in depth will generally be of two possible forms:

- (1) Either they include an initiator (initiating event), which requires the operation of some particular safety systems designed to cope with the consequences of this initiator, or
- (2) They include the degraded operability of one or more safety systems without the occurrence of the initiator for which the safety systems have been provided.

In both cases the level of operability of safety systems leads to a level of operability for the overall safety function, noting that several safety systems may contribute to one safety function. It is this level of safety function operability that is important in determining the rating.

In the first case, the event rating depends principally on the extent to which the operability of the safety function is degraded. However, the rating also depends on the anticipated frequency of the particular initiator that has occurred.

In the second case, no deviation from normal operation of the plant actually occurs, but the observed degradation of the operability of the safety function could have lead to significant consequences if one of the initiators for which the degraded safety systems are provided had actually occurred. In such a case, the event rating depends on both:

- The anticipated frequency of the potential initiator;
- The operability of the associated safety function assured by the operability of particular safety systems.

It should be noted that one particular event could be categorized under both cases. (See Sections 5.1.3 and 5.1.4 as well as Example 35.)

To illustrate the above principles, consider a reactor where the protection against loss of off-site power is provided by four essential diesels. In order for an accident to occur, the event must challenge the safety of the reactor (in this example, loss of off-site power (LOOP)) and the protection must fail (in this example, all diesels fail to start). The initial challenge to plant safety (LOOP in the example) is termed the 'initiator' and the response of the diesels is defined by the 'Operability of the safety function' (post-trip cooling in this example). Thus for an accident to occur, there needs to be an initiator and inadequate operability of a safety function.

The rating under defence in depth assesses how near the accident is to happening (i.e. whether the initiator has occurred, how likely it was and what the operability of the safety functions were). In the previous example, if off-site power had been lost but all diesels started as intended, an accident was unlikely (such an event would be rated at Below Scale/Level 0). Similarly, if one diesel

had failed under a test, but the others were available, and off-site supplies were available, then an accident was unlikely (again such an event would be rated at Below Scale/Level 0).

However, if during operation at power it was discovered that all diesels had been unavailable for a month, then even though off-site power had been available and the diesels were not required to operate, an accident was relatively likely, as the chance of losing off-site power was relatively high (such an event would probably be rated at Level 3, provided there were no other safety provisions).

The rating procedure therefore considers whether the safety functions were required to work (i.e. had an initiator occurred), what was the assumed likelihood of the initiator and what was the operability of the relevant safety functions.

The basic approach to rating events is to identify the frequency of the relevant initiators and the operability of the affected safety functions. Two tables are then used to identify the appropriate basic rating (see Sections 5.1.3 and 5.1.4). Detailed guidance on each aspect of rating is given below.

5.1.1. Identification of initiator frequency

Four different frequency categories have been defined:

(1) Expected

This covers initiators expected to occur once or several times during the operating life of the plant (i.e. $> 10^{-2}$ per year).

(2) Possible

These are initiators that are not expected but have an anticipated frequency (f) during the plant lifetime of greater than about 1% (i.e. $10^{-4} < f < 10^{-2}$ per year).

(3) *Unlikely*

These are initiators considered in the design of the plant, which are less likely than the above ($\leq 10^{-4}$ per year).

(4) Beyond design

These are initiators of very low frequency, not normally included in the conventional safety analysis of the plant. When protection systems are introduced against these initiators, they do not necessarily include the same level of redundancy or diversity as measures against design basis initiators.

Each reactor has its own list and classification of initiators as part of its safety analysis, and these should be used in rating events. Typical examples of

design basis initiators that have been used in the past for different reactor systems are given in Annex II categorized into the previous frequency categories. These may provide a guide in applying the rating process, but it is important wherever possible to use the initiators and frequencies specific to the plant where the event occurred.

Small plant perturbations that are corrected by control (as opposed to safety) systems are not included in the initiators. However, if the control systems fail to stabilize the reactor, that will eventually lead to an initiator. For these reasons, the initiator may be different from the occurrence that starts the event (see Example 36); on the other hand, a number of different event sequences can often be grouped under a single initiator.

For many events, it will be necessary to consider more than one initiator, each of which will lead to a rating. The event rating will be the highest of the ratings associated with each initiator. For example, a power excursion in a reactor could be an initiator challenging the protection function. Successful operation of the protection system would then lead to a shutdown. It would then be necessary to consider the reactor trip as an initiator challenging the fuel cooling function.

5.1.2. Safety function operability

The three basic safety functions for reactor operation are:

- (1) controlling the reactivity;
- (2) cooling the fuel; and
- (3) confining the radioactive material.

These functions are provided by passive systems (such as physical barriers) and by active systems (such as the reactor protection system). Several safety systems may contribute to a particular safety function, and the function may still be achieved even with one system unavailable. Following an initiator, nonsafety systems may also contribute to a particular safety function (see explanation under definition of Adequate (C). Equally, support systems such as electrical supplies, cooling and instrument supplies will be required to ensure that a safety function is achieved. It is important to evaluate the operability of the safety function when events are rated, not the operability of an individual system. A system or component is considered operable when it is capable of performing its required function in the required manner.

The operational limits and conditions (OL&C) of a plant govern the operability of each safety system. In most countries, they are included within a plant's Technical Specifications.

The operability of a safety function for a particular initiator can range from a state where all the components of the safety systems provided to fulfil that function are fully operable to a state where the operability is insufficient for the safety function to be achieved. To provide a framework for rating events, four categories of operability are considered.

A. Full

This is when all the safety systems and components that are provided by the design to cope with the particular initiator in order to limit its consequences are fully operable (i.e. redundancy/diversity is available).

B. Minimum required by operational limits and conditions

This is when the operability of each of the safety systems required to provide the safety function meets the minimum level for which operation at power can be continued (possibly for a limited time), as specified in the Operational Limits and Conditions.

This level of operability will generally correspond to the minimum operability of the different safety systems for which the safety function can be achieved for all the initiators considered in the design of the plant. However, for certain particular initiators, redundancy and diversity may still exist.

C. Adequate

This is when the operability of at least one of the safety systems required to provide the safety function is sufficient to achieve the safety function challenged by the initiator being considered.

In some cases, categories B and C may be the same (i.e. the operability is inadequate unless all the safety systems meet the OL&C requirements). In other cases, Category C will correspond to a level of operability lower than that required by OL&C. One example would be where diverse safety systems are each required to be operable by OL&C, but only one is operable. Another would be where all safety systems that are designed to assure a safety function are inoperable for such a short time that the safety function can still be assured, even though the safety systems do not meet the OL&C requirements. (For example, the safety function 'cooling of the fuel' may be assured if a total station blackout occurs for only a short time). In identifying the effectiveness of such provisions, it is important to take account of the time available and the time required for identifying and implementing appropriate corrective action.

It is also possible that the safety function may be *adequate* due to the operability of non-safety systems (see Example 40). Non-safety systems can be taken into account if they have been demonstrated (or are known) to be operable during the event. However, care must be taken in including non-safety systems, as their operability is not generally controlled and tested in the same way as it is for safety systems.

D. Inadequate

This is when the operability of the safety systems is such that none of them is capable of achieving the safety function challenged by the initiator being considered.

It should be noted that although operability categories C and D represent a range of plant states, categories A and B represent specific operabilities. Thus, the actual operability may be between that defined by operability categories A and B (i.e. the operability may be less than *full* but more that the minimum allowed for continued operation at power). This is considered in Section 5.1.3.

5.1.3. Assessment of the basic rating for events with a real initiator

In order to obtain a basic rating, firstly decide whether there was an actual challenge to the safety systems (a real initiator). If so, then this Section is appropriate; otherwise Section 5.1.4 is appropriate. It may be necessary to consider an event using both sections if an initiator occurs and reveals a reduced operability in a system not challenged by the real initiator (e.g. if a reactor trip without loss of off-site power reveals a reduced operability of diesels).

For events involving potential failures that could have led to an initiator (e.g. discovery of structural defects or small leaks terminated by operator action), a similar approach is used, but it is also necessary to take into account the likelihood of the potential initiator occurring. This is explained in Section 5.1.5.

5.1.3.1. Basis of rating

The appropriate ratings for events with a real initiator are given in Table 9. The basis of the values given in the table is as follows.

Clearly, if the safety function is *inadequate*, an accident will have occurred, and it will need to be rated based on its actual consequences. Such a rating could well exceed Level 3. However, in terms of defence in depth, Level 3 represents the highest rating. This is expressed by 3+ in Table 9.

If the safety function is just *adequate*, then again Level 3 is appropriate, because a further failure would lead to an accident. However, in other cases even though the operability is less than that required by the OL&C, it may be considerably greater than just *adequate*, particularly for *expected* initiators because OL&C requirements often still incorporate significant redundancy or diversity. Therefore, in Table 9, Level 2 or 3 is shown for *expected* initiators and *adequate* safety function, the choice depending on the extent to which the operability is greater than just *adequate*. For *unlikely* initiators, the operability required by the OL&C is likely to be just *adequate* and, therefore, in general, Level 3 would be appropriate for *adequate* operability. However, there may be particular initiators for which there is redundancy, and therefore Table 9 shows Level 2 or 3 for all initiator frequencies.

If there is *full* safety function operability and an *expected* initiator occurs, this should clearly be Below Scale/Level 0, as shown in Table 9. However, the occurrence of a *possible* or *unlikely* initiator, even though there may be considerable redundancy in the safety systems, represents a failure of one of the important parts of defence in depth, namely the prevention of initiators. For this reason Table 9 shows Level 1 for *possible* initiators and Level 2 for *unlikely* initiators.

If the operability of safety functions is the *minimum required by OL&C*, then in some cases, as already noted, for *possible* and particularly for *unlikely* initiators, there will be no further redundancy. Therefore, Level 2 or 3 is appropriate, depending on the remaining redundancy. For *expected* initiators, there will be additional redundancy, and therefore a lower rating is proposed. Table 9 shows Level 1 or 2, where again the value chosen should depend on the additional redundancy within the safety function. Where the safety function availability is greater than the *minimum required by OL&C* but less than *full*, there may be considerable redundancy and diversity available for *expected* initiators. In such cases, Below Scale/Level 0 would be more appropriate.

TABLE 9. EVENTS WITH A REAL INITIATOR

		Initiator frequency		
Safety function operability		(1) Expected	(2) Possible	(3) Unlikely
A	Full	0	1	2
В	Minimum required by operational limits and conditions	1 or 2	2 or 3	2 or 3
C	Adequate	2 or 3	2 or 3	2 or 3
D	Inadequate	3+	3+	3+

5.1.3.2. Rating procedure

With the background described in the previous section, events should be rated using the following procedure:

- (1) Identify the initiator that has occurred.
- (2) Determine the category of frequency allocated to that initiator. In deciding the appropriate category, it is the frequency that was assumed in the safety case (the justification of the safety of the plant and its operating envelope) for the plant that is relevant.
- (3) Determine the category of operability of the safety functions challenged by the initiator.
 - (a) It is important that only those safety functions challenged by the initiator are considered. If the degradation of other safety systems is discovered, it should be assessed using the section on *events without a real initiator* in Section 5.1.4, using the initiator that would have challenged that safety system.
 - (b) In deciding whether the operability is within OL&C, it is the operability requirements prior to the event that must be considered, not those that apply during the event.
 - (c) If the operability is within OL&C but also just *adequate*, operability category C should be used as there is no additional redundancy (see earlier paragraphs in this section).
- (4) The event rating should then be determined from Table 9. Where a choice of rating is given, the choice should be based on the extent of redundancy and diversity available for the initiator being considered.
 - (a) If the safety function operability is just *adequate* (i.e. one further failure would have lead to an accident), Level 3 is appropriate.
 - (b) In cell B1 of Table 9, the lower value would be appropriate if there is still considerable redundancy and/or diversity available.
 - (c) In some reactor designs, there is a large amount of redundancy/diversity available for *expected* initiators. If the safety function operability is considerably greater than the *minimum required by OL&C*, but slightly less than *full*, Below Scale/Level 0 would be more appropriate.

Beyond design initiators are not included specifically in Table 9. If such an initiator occurs, then an accident may occur, requiring rating based on actual consequences. If not, Level 2 or 3 is appropriate under defence in depth, depending on the redundancy of the systems providing protection.

The occurrence of internal and external hazards such as fires, floods, tsunamis, explosions, hurricanes, tornados or earthquakes, may be rated using Table 9. The hazard itself should not be considered as the initiator (as the hazard may cause either initiators or degradation of safety systems or both), but the safety systems that remain operable should be assessed against an initiator that occurred and/or against potential initiators.

5.1.4. Assessment of the basic rating for events without a real initiator

As discussed in the previous section, in order to obtain a basic rating, firstly decide whether there was an actual challenge to the safety systems (a real initiator). If so, then Section 5.1.3 is appropriate, otherwise this section is appropriate. It may be necessary to consider an event using both sections if an initiator occurs and reveals a reduced operability in a system not challenged by the real initiator (e.g. if a reactor trip without loss of off-site power reveals a reduced operability of diesels).

For events involving potential failures that could have led to inoperability of safety systems (e.g. discovery of structural defects), a similar approach is used, but it is necessary to take into account the likelihood of inoperability of the safety system. This is explained in Section 5.1.5.

5.1.4.1. Basis of rating

The appropriate ratings for events without a real initiator are given in Table 10. The basis of the values given in the table is as follows.

The rating of an event will depend on the extent to which the safety functions are degraded and on the likelihood of the initiator for which they are provided. Strictly speaking, it is the likelihood of the initiator occurring during the period of safety function degradation, but in general, the methodology does not take account of the time period. However, if the period of degradation is very short, a level lower than that provided in Table 10 may be appropriate (see Section 5.1.4.2).

If the operability of a safety function is *inadequate*, then an accident was only prevented because an initiator did not occur. For such an event, if the safety function is required for *expected* initiators, Level 3 is appropriate. If the *inadequate* safety function is only required for *possible* or *unlikely* initiators, a lower level is clearly appropriate because the likelihood of an accident is much lower. For this reason, Table 10 shows Level 2 for *possible* initiators and Level 1 for *unlikely* initiators.

The level chosen should clearly be less when the safety function is adequate than when it is inadequate. Thus, if the function is required for

expected initiators, and the operability is just adequate, Level 2 is appropriate. However, in a number of cases, the safety function operability may be considerably greater than just adequate, but not within the Operational Limits and Conditions. This is because the minimum operability required by Operational Limits and Conditions will often still incorporate redundancy and/or diversity against some expected initiators. In such situations, Level 1 would be more appropriate. Thus, Table 10 shows a choice of Level 1 or 2. The appropriate value should be chosen depending on the remaining redundancy and/or diversity.

If the safety function is required for *possible* or *unlikely* initiators, then reduction by one from the level derived above for an *inadequate* system gives Level 1 for *possible* initiators and Below scale/Level 0 for unlikely initiators. However, it is not considered appropriate to categorize at Below Scale/Level 0 a reduction in safety system operability below that required by the OL&C. Thus, Level 1 is shown in Table 10 for both *possible* and *unlikely* initiators.

If the safety function operability is full or within OL&C, the plant has remained within its safe operating envelope, and Below Scale/Level 0 is appropriate for all frequencies of initiators. Thus, Table 10 shows Below Scale/Level 0 for each cell of rows A and B.

TABLE 10. EVENTS WITHOUT A REAL INITIATOR

		Initiator frequency		
Saf	ety function operability	(1) Expected	(2) Possible	(3) Unlikely
A	Full	0	0	0
В	Minimum required by OL&C	0	0	0
C	Adequate	1 or 2	1	1
D	Inadequate	3	2	1

5.1.4.2. Rating procedure

With the background described in the previous section, events should be rated using the following procedure:

- (1) Determine the category of safety function operability.
 - (a) If the operability is just *adequate* but still within OL&C, operability category B should be used as the plant has remained within its safe operating envelope.
 - (b) In practice, safety systems or components may be in a state not fully described by any of the four categories. The operability of the safety function may be less than *full* but more than the *minimum required* by OL&C, or a complete system may be available but degraded by loss of indications. In such cases, the relevant categories should be used to give the possible range of the rating, and judgement used to determine the appropriate rating.
- (2) Determine the category of frequency of the initiator for which the safety function is required.
 - (a) If there is more than one relevant initiator, then each must be considered, and the one giving the highest rating should be used.
 - (b) If the frequency lies on the boundary between two categories, both categories can be used to give the possible range of the rating, and then some judgement will need to be applied.
 - (c) For systems specifically provided for protection against hazards, the hazard should be considered as the initiator.
- (3) The event rating should be determined from Table 10.
 - (a) If the period of inoperability was very short compared to the interval between tests of the components of the safety system (e.g. a couple of hours for a component with a monthly test period), consideration should be given to reducing the basic rating of the event.
 - (b) In cell C1 of the table, where choice of rating is given, the choice should be based on whether the operability is just *adequate* or whether redundancy and/or diversity still exist for the initiator being considered.

Beyond design initiators are not included specifically in Table 10. If the operability of the affected safety function is less than the minimum required by OL&C, Level 1 is appropriate. If the operability is within the requirements of OL&C, or the OL&C do not provide any limitations on the system operability, Below Scale/Level 0 is appropriate.

5.1.5. Potential events (including structural defects)

Some events do not of themselves result in an initiator or a degraded safety system operability but do correspond to an increased likelihood of such an event. Examples are discovery of structural defects or a leak terminated by

operating personnel. The general approach to rating these events is as follows. First, the significance of the potential event should be evaluated by assuming it had actually occurred and applying Section 5.1.3 or 5.1.4, based on the operability of safety provisions that existed at the time. The choice of section depends on whether the potential event was an initiator or a degradation of a safety system. Secondly, the rating should be reduced, depending on the likelihood that the potential event could have developed from the event that actually occurred. The level to which the rating should be reduced must be based on judgement.

One of the most common examples of potential events is the discovery of structural defects. The surveillance programme is intended to identify structural defects before their size becomes unacceptable. If the defect is within this size, then Below Scale/Level 0 would be appropriate.

If the event is the discovery of a defect larger than expected under the surveillance programme, rating of the event needs to take account of two factors.

Firstly, the rating of the potential event should be determined by assuming that the defect had led to failure of the component and applying Section 5.1.3 or 5.1.4. If the defect is in a safety system, applying Section 5.1.4 will give the basic rating of the potential event. The possibility of common mode failure may need to be considered. If failure of the component containing the defect could have led to an initiator, then applying Section 5.1.3 will give the basic rating of the potential event. Although the defect may have been found during shutdown, its significance must be considered over the time during which it is likely to have existed.

The rating of the potential event derived in this way should then be adjusted depending on the likelihood that the defect would have led to component failure, and by consideration of the additional factors discussed in Section 5.2.

5.1.6. Below Scale/Level 0 events

In general, events should be classified Below Scale/Level 0 only if application of the procedures described above does not lead to a higher rating. However, provided none of the additional factors discussed in Section 5.2 are applicable, the following types of events are typical of those that will be categorized as Below Scale/Level 0:

- Reactor trip proceeding normally;
- Spurious¹⁷ operation of the safety systems, followed by normal return to operation, without affecting the safety of the installation;
- Coolant leakage at rate within OL&C;
- Single failures or component inoperability in a redundant system, discovered during scheduled periodic inspection or test.

5.2. CONSIDERATION OF ADDITIONAL FACTORS

Particular aspects may challenge simultaneously different layers of the defence in depth and are consequently to be considered as additional factors that may justify an event having to be rated one level above the one resulting from the previous guidance.

The main additional factors that act in such a way are:

- Common cause failures:
- Procedural inadequacies;
- Safety culture issues.

Because of such factors, it is possible that an event could be rated at Level 1, even though it is of no safety significance on its own without taking into account these additional factors.

When assessing the increase of the basic rating due to these factors, the following aspects require consideration:

- (1) Allowing for all additional factors, the level of an event can only be increased by one level.
- (2) Some of the above factors may have already been included in the basic rating (e.g. common mode failure). It is therefore important to take care that such failures are not double counted.
- (3) The event cannot be increased beyond Level 3, and this upper limit for defence in depth should only be applied to those situations where, had one other event happened (either an *expected* initiator or a further component failure), an accident would have occurred.

¹⁷ Spurious operation in this respect would include operation of a safety system as a result of a control system malfunction, instrument drift or individual human error. However, the actuation of the safety system initiated by variations in physical parameters which have been caused by unintended actions elsewhere in the plant would not be considered as spurious initiation of the safety system.

5.2.1. Common cause failures

A common cause failure is the failure of a number of devices or components to perform their function as a result of a single specific event or cause. In particular, it can cause the failure of redundant components or devices intended to perform the same safety function. This may imply that the reliability of the whole safety function could be much lower than expected. The severity of an event affecting a component that identifies a potential common cause failure affecting other similar components is therefore higher than an event involving the random failure of the component.

Events in which there is a difficulty in operating some systems as a result of absent or misleading information can also be considered for uprating on the basis of a common cause failure.

5.2.2. Procedural inadequacies

The simultaneous challenge to several layers of the defence in depth may arise because of inadequate procedures. Such inadequacies in procedures are therefore also a possible reason for increasing the basic rating.

Examples include:

- Wrong or inadequate instructions given to operating personnel for coping with an event (e.g. This happened during the Three Mile Island accident in 1979. The procedures to be used by operating personnel in the case of safety injection actuation were not appropriate for the particular situation of a loss of coolant in the steam phase of the pressurizer.)
- Deficiencies in the surveillance programme highlighted by anomalies not discovered during normal procedures or system/equipment unavailabilities well in excess of the test interval.

5.2.3. Safety culture issues

Safety culture has been defined as "that assembly of characteristics and attitudes in organizations and individuals which establishes that, as an overriding priority, protection and safety issues receive the attention warranted by their significance". A good safety culture helps to prevent incidents but, on the other hand, a lack of safety culture could result in operating personnel performing in ways not in accordance with the assumptions of the design. Safety culture has therefore to be considered as part of the defence in depth, and consequently, safety culture issues could justify increasing the rating of an

event by one level (INSAG 4 [7] provides further information on safety culture).

To merit increasing the rating due to safety culture issues, the event has to be considered as a real indicator of an issue with the safety culture.

5.2.3.1. Violation of OL&C

One of the most easily defined indicators of a safety culture issue is a violation of OL&C.

OL&C describe the minimum operability of safety systems such that operation remains within the safety requirements of the reactor. They may also include operation with reduced safety system availability for a limited time. In most countries, the OL&C are included within the Technical Specifications. Furthermore, in the event that the OL&C are not met, the Technical Specifications describe the actions to be taken, including times allowed for recovery as well as the appropriate fallback state.

If the system availability is discovered to be less than that defined for Category B (e.g. following a routine test), but the reactor is taken to a safe state in accordance with the Technical Specifications, the event should be rated as described in Sections 5.1.3 and 5.1.4, but the basic rating should not be increased as the requirements of the Technical Specifications have been followed.

If the safety function operability is within that defined for Category B but the operating personnel stay more than the allowed time (as defined in the Technical Specification) in that availability state, the basic rating is Level 0, but the rating should be increased to Level 1 because of safety culture issues.

Equally, if operating personnel take deliberate action that leads to plant availability being outside OL&C, consideration should be given to increasing the basic rating of the event because of safety culture issues.

In addition to the formal OL&C, some countries introduce into their Technical Specifications further requirements such as limits that relate to the long-term safety of components. For events where such limits are exceeded for a short time, Below scale/Level 0 may be more appropriate.

5.2.3.2. Other safety culture issues

Other examples of indicators of safety culture issues could be:

- A violation of a procedure without prior approval;
- A deficiency in the quality assurance process;
- An accumulation of human errors:

- Exposure of a member of the public from a single event in excess of annual statutory dose limits;
- Cumulative exposure of workers or members of the public in excess of annual statutory dose limits;
- A failure to maintain proper control over radioactive materials, including releases into the environment, spread of contamination or a failure in the systems of dose control;
- The repetition of an event, if there is evidence that the operator has not taken adequate care to ensure that lessons have been learnt or that corrective actions have been taken after the first event.

It is important to note that the intention of this guidance is not to initiate a long and detailed assessment but to consider if there is an immediate judgement that can be made by those rating the event. It is often difficult, immediately after the event, to determine if the rating of the event should be increased due to safety culture. A provisional rating should be provided in this case based on what is known at the time, and a final rating can then take account of the additional information related to safety culture that will have arisen from a detailed investigation.

5.3. WORKED EXAMPLES

Example 27. Reactor scram following the fall of control rods — Below Scale/ Level 0

Event description

The unit was operating at rated power. During the movement of a bank of shutdown rods, which was carried out as a periodic control rod surveillance test, the reactor was scrammed as a result of a high negative rate signal of the power range neutron flux. This also caused automatic turbine and generator trip.

The control rod operation was promptly stopped and rod positions checked on the control rod position detector. It was found that the four control rods of the shutdown bank being tested had fallen prior to the reactor shutdown.

The high negative rate signal had been provided to protect against instrument failure and was not claimed as protection against any design basis faults.

An inspection of the control circuit of the control rod drive mechanism showed that the cause of the malfunction was a defective printed circuit board.

The relevant faulty board was replaced with a spare board and, after the integrity of the control circuit had been checked, normal operation was resumed.

Rating explanation

Criteria	Explanation	
2. and 3. Actual consequences	:: There were no actual consequences from the event.	
5.1.1. Initiator frequency:	The accidental falling of control rods does not challenge the safety functions and is therefore not an initiator. The reactor trip is an initiator (frequency category $ expected$).	
5.1.2. Safety function operability:	The safety function `cooling of the fuel' was <i>full</i> .	
5.1.3. and 5.1.4. Basic rating:	There was a real initiator. From Section 5.1.3, box A(1) of Table 9 is appropriate, giving a basic rating of Below scale/Level 0.	
5.2. Additional factors:	There are no reasons for uprating.	
Overall rating:	Below Scale/Level 0.	

Example 28. Reactor coolant leak during on power refuelling — Level 1

Event description

During routine refuelling at full power, a heavy water reactor coolant leak of 1.4 t/h developed in the fuelling vault. Operating personnel determined that the east fuelling bridge had dropped 0.4 m. The reactor was shut down and cooled. Coolant pressure was maintained by transfer from other units and recovery from the sump. Total leakage was 22 t (approximately 10% of the inventory). No safety system operation was required with the exception of containment box up on high activity after one hour. There was no abnormal release of radioactivity to the environment. The cause of the problem was failure of an interlock, which was not checked by the surveillance programme.

Criteria	Explanation	
2. and 3. Actual consequences:	There were no actual consequences from the event.	
5.1.1. Initiator frequency:	Although there was a very small reactor coolant leak, there was no challenge to the safety functions, because action by operating personnel maintained water inventory. Thus there was no real initiator.	
5.1.2. Safety function operability:	Had the leak developed into a small loss of coolant accident (LOCA), all the required safety systems were fully available.	
5.1.3 and 5.1.4. Basic rating:	There was no real initiator. From Section 5.1.4, row A of Table 10 is appropriate, giving a basic rating of 0. Using the guidance in section 5.1.5, had the leak not been controlled, it would have led to a small LOCA, frequency <i>possible</i> . From Box A(2) of Table 9, the rating of the potential event would have been Level 1. As the likelihood of operators failing to control the leak is low, the rating should be reduced to Level 0.	
5.2. Additional factors:	The interlock was not checked by the surveillance programme. Also, this deficiency was known before the event. For these reasons, the event was uprated to Level 1.	
Final rating:	Level 1.	

Example 29. Containment spray not available due to valves being left in the closed position — Level 1

Event description

This two-unit station has to shut down both its reactors annually in order to perform the required tests on the common emergency core cooling system (ECCS) and the related automatic safety actions.

These tests are usually performed when one of the two reactors is in cold shutdown for refuelling.

On 9 October, Units 1 and 2 were subjected to these tests. Unit 1 remained in the cold shutdown condition for refuelling, and Unit 2 resumed power operation on 14 October. On 1 November, it was discovered during the monthly check of the safeguard valves that the four valves on the discharge side

of the containment spray pumps were closed. It was concluded that these valves had not been reopened after the tests on 9 October, in contradiction to the requirements of the related test procedure.

Unit 2 had thus operated for 18 days with spray unavailable.

It was concluded that the cause of the event was human error. However, it was recognized that the error occurred at the end of a test period that was longer than usual (as a result of troubleshooting), and that a more formal reporting of actions accomplished could be very useful.

Rating explanation

Criteria	Explanation s: There were no actual consequences from the event.	
2. and 3. Actual consequences:		
5.1.1. Initiator frequency:	There was no real initiator. The initiator that would challenge the degraded safety function was a large LOCA (<i>unlikely</i>).	
5.1.2. Safety function operability:	The operability of the safety function `confinement' was degraded. The operability was less than the <i>minimum</i> required by $OL\&C$ but more than just adequate, as a diverse system was available.	
5.1.3. and 5.1.4. Basic rating:	There was no real initiator. From Section 5.1.4, box $C(3)$ of Table 10 is appropriate, giving a basic rating of Level 1.	
5.2. Additional factors:	The fault was caused by human error, but it is not considered appropriate to increase the rating of the event due to safety culture issues (Section 5.1.4 explains that the choice of Level 1 rather than zero for the basic rating already took account of the fact that OL&C had been violated.)	
Final rating:	Level 1.	

Example 30. Primary system water leak through a rupture disc of the pressurizer discharge tank — Level 1 $\,$

Event description

The unit had been brought to hot shutdown. The residual heat removal (RHR) system had been isolated and partially drained for system tests after modification work and was therefore not available

The periodic test of pressurizer spray system efficiency was under way, and the reactor coolant system was at a pressure of 159 bars. At about 16:00, the pressurizer relief tank high pressure alarm was actuated. The level in the volume control tank fell, indicating leakage of reactor coolant at an estimated rate of 1.5 m³ per hour. A worker went into the reactor building in an attempt to discover where the leak was located and concluded that it was coming from the stem of a valve on the reactor coolant system (from a manual valve located on the temperature sensor bypass line). The worker checked that the valve was leaktight by placing it in its back seat position by means of the handwheel (in fact, the valve was still not correctly seated).

The leakage continued, and maintenance staff were called in at 18:00, but they too failed to find the source of the leak.

During this time, the pressure and temperature inside the pressurizer relief tank continued to rise. Temperatures were maintained below 50°C by means of feed and bleed operations (i.e. injections of cold make up water and drainage into the reactor coolant drain recovery tank). Two pumps installed in parallel direct this effluent out of the reactor, building towards the boron recycle system tank.

At around 09:00, the activity sensors indicated an increase in radioactivity in the reactor building. At 09:56, the set point for partial isolation of the containment was reached. This resulted notably in closure of the valves inside the containment on the nuclear island vent and drain system. At this point, effluent could no longer be routed to the boron recycle system.

Pressure inside the pressure relief tank continued to rise until, at 21:22, the rupture disks blew. To maintain the temperature in the pressurizer relief tank at around 50°C, water make up had to be continued until 23:36. At 01:45, activity levels inside the reactor building fell below the set point for containment isolation.

At 02:32, the reactor coolant system was at a pressure of 25 bar. The unit had been brought to subcritical hot shutdown conditions with heat being removed by the steam generators, but the RHR system was still unavailable.

The RHR system was reinstated at 10:54 and at 11:45, the leaking valve on the reactor coolant system was disconnected from its remote control to allow it to be reseated, thereby stopping the leak.

Criteria	Explanation	
2. and 3. Actual consequences:	There were no actual consequences from the event.	
5.1.1. Initiator frequency:	No real initiator occurred, as the emergency core cooling safety systems were not challenged. The initial leakage was controlled by the normal make up systems (see Section 5.1.1).	
5.1.2. Safety function operability:	Had the leak developed into a small LOCA, all the required safety systems were fully available.	
5.1.3. and 5.1.4. Basic rating:	There was no real initiator. From Section 5.1.4, row A of Table 10 is appropriate, giving a basic rating on Below scale/Level 0. Using the guidance in Section 5.1.5, had the leak worsened with no action by operating personnel, it would have led to a small LOCA, frequency <i>possible</i> . From Box A(2) of Table 9, the rating of the potential event would have been Level 1. As the likelihood of the potential event is low, the rating should be reduced to Level 0.	
5.2. Additional factors:	The spurious initiator of containment isolation caused operating difficulties and gave misleading information. For these reasons, the event was uprated to Level 1 (see Section 5.2.1).	
Final rating:	Level 1.	

Example 31. Fuel assembly drop during refuelling — Level 1

Event description

After lifting a new fuel assembly from its cell during refuelling, spontaneous pull out of the refuelling machine telescopic beam occurred, and a fresh fuel assembly slumped onto the central tube of the refuelling machine flask. Interlocks operated as designed and no fuel damage or depressurization occurred.

Rating explanation

Criteria	Explanation
2. and 3. Actual consequences:	There were no actual consequences from the event.
5.1.1. Initiator frequency:	Although the event only involved unirradiated fuel, it could have occurred with irradiated fuel. Dropping a single fuel assembly is identified as a <i>possible</i> initiator.
5.1.2. Safety function operability:	The provided safety systems were fully available.
5.1.3. and 5.1.4. Basic rating:	There was a real initiator. From Section 5.1.3, box A(2) of Table 9 is appropriate, giving a basic rating of Level 1. Application of the guidance in section 6.3.8 would give the same rating.
5.2. Additional factors:	There are no reasons for uprating.
Final rating:	Level 1.

Example 32. Incorrect calibration of regional overpower detectors — Level 1

Event description

During a routine calibration of the regional overpower detectors for shutdown systems 1 and 2, an incorrect calibration factor was applied. The calibration factor used was for 96% power, although the reactor was at 100% power. This error in calibration was discovered approximately six hours later, at which time all detectors were recalibrated to the correct value for operation at full power. The trip effectiveness of this parameter for both shutdown systems was therefore reduced for approximately six hours. An alternative trip parameter with redundancy was available throughout.

Rating explanation

Criteria	Explanation
2. and 3. Actual consequences:	There were no actual consequences from the event.
5.1.1. Initiator frequency:	There was no real initiator The reactor protection system was required for <i>expected</i> initiators.
5.1.2. Safety function operability:	The operability of the protection system was reduced. The operability was less than the <i>minimum allowed by $OL\&C$</i> but greater than just <i>adequate</i> , as a second trip parameter with redundancy remained available. The wrongly calibrated detectors would also have provided protection for most fault conditions.
5.1.3. and 5.1.4. Basic rating:	There was no real initiator. From Section 5.1.4, box $C(1)$ of Table 10 is appropriate, giving Level 1 or 2. Level 1 was chosen, as the operability was considerably more than just <i>adequate</i> .
5.2. Additional factors:	In considering whether the basic rating should be adjusted, it is relevant to consider that the fault only existed for a short time. On the other hand, there were deficiencies in the procedure. It was decided to keep the rating at Level 1.
Final rating:	Level 1.

Example 33. Failure of safety system train during routine testing — Level 1

Event description

The unit was operating at nominal power. During the routine testing of one diesel generator, a failure of the diesel generator control system occurred. The diesel was taken out of service for about six hours for maintenance and then returned to service. The Technical Specifications require that if one diesel generator is taken out of service, the other two safety system trains should be tested. This testing was not carried out at the time. Subsequently, the other safety system trains were tested and shown to be available.

Criteria	Explanation
2. and 3. Actual consequences:	There were no actual consequences from the event.
5.1.1. Initiator frequency:	There was no initiator The diesel generators were required for a loss of off-site power (<i>expected</i>).
5.1.2. Safety function operability:	The operability was not less than the <i>minimum allowed</i> by $OL\&C$, as two trains remained available. The additional testing eventually carried out did show that two trains were available.
5.1.3 and 5.1.4. Basic rating:	There was no real initiator. From Section 5.1.4, box $B(1)$ of Table 10 is appropriate, giving a basic rating of Below scale/Level 0.
5.2. Additional factors:	Workers violated the Technical Specifications without justification, so the event was uprated to Level 1.
Final rating:	Level 1.

Example 34. Plant design for flooding events may not mitigate the consequences of piping system failures — Level 1

Event description

A regulatory inspection identified that the consequences of internal flooding had not been adequately addressed.

Documentation addressing specific flooding events from postulated failures of plant equipment did exist, but a complete internal plant flooding analysis had not been developed during or subsequent to the plant's original design.

In response to the inadequate plant design, some physical changes had been made to minimize challenges to plant equipment and personnel in combating potential flooding events. However, it was not clear that the plant design provided adequate protection against the consequences of non-safety related piping system failures in the turbine building. High water level in the turbine building would result in water flowing into certain engineered safety feature (ESF) equipment rooms because they are only separated from the turbine building by non-water-tight doors and have a common floor drain system. The ESF equipment rooms contain the auxiliary feedwater system (AFW), emergency diesel generators and both 480 V and 4160 V ESF switchgear.

As a result of the inspection, the design and licensing basis for internal flooding was compiled, and seismic qualification of selected piping and components was completed. Design modifications to protect Class 1 plant systems and components as defined in the updated Safety Analysis Report were completed. This included installation of flood barriers at the doors to rooms containing ESF equipment, installation of check valves in selected floor drain lines, and installation of circuitry to trip the circulating water pumps on high water level in the turbine building basement.

Rating explanation

In general, design deficiencies identified during periodic safety reviews or life extension programmes would not be considered as individual events to be rated with INES. However, errors in analysis discovered during other work might well be reported as events. This manual does not seek to define what events should be reported to the public, rather to give guidance on how to rate events that are communicated to the public. This event is included to show how such events can be rated.

Criteria	Explanation
2. and 3. Actual consequences:	There were no actual consequences from the event.
5.1.1. Initiator frequency:	There was no initiator. The safety systems were required against the initiator of a major power conversion system pipe rupture (an <i>unlikely</i> initiator).
5.1.2. Safety function operability:	The safety function of post trip cooling was <i>inadequate</i> .
5.1.3 and 5.1.4. Basic rating:	There was no real initiator. From Section 5.1.4, box D(3) of Table 10 is appropriate, giving a basic rating of Level 1.
5.2. Additional factors:	There are no reasons for uprating.
Final rating:	Level 1.

Example 35. Two emergency diesel generators did not start following disconnection from the main grid supplies — Level 2

Event description

An electrical fault in the 400 kV switchyard caused by errors during a test procedure, resulted in the unit being disconnected from the grid. The excitation of the generators caused an increase in the voltage level on the generator bus

bars to about 120%. This overvoltage caused two out of four uninterruptible power supply (UPS) DC/AC inverters to trip. About 30 s later in the sequence, when house load mode of operation on both turbo-generators was lost, the trip of the UPS DC/AC inverters prevented connection of two out of four emergency diesel generators to the 500 V busbars. Approximately 20 min after the initial event, the 500 V diesel busbars in the affected divisions were manually connected to the 6 kV system, supplied by the off-site auxiliary power, and all electrical systems were thereby operational. The scram of the reactor was successful, and all control rods were inserted as expected. Two valves in the pressure relief system opened because of unwarranted initiation of safety trains. The emergency core cooling system in two out of four trains was however more than sufficient to maintain the reactor level above the core, as there was no additional LOCA. The control room staff had difficulties in supervising the plant properly during the event, as many indications and readings were lost due to the loss of power in the two trains that supplied much of the control room instrumentation. Subsequent investigations showed that the overvoltage on the generator bus bars could easily have prevented all four UPS systems working.

Rating explanation

Criteria	Explanation
2. and 3. Actual consequences:	There were no actual consequences from the event.
5.1.1. Initiator frequency:	A reactor trip occurred, which is a frequent initiator. There was also a partial loss of off-site power, requiring initial operation of diesels followed by manual connection to auxiliary supplies.
5.1.2. Safety function operability:	All cooling systems were available, but the supplies for switching were not available on two trains. Unavailability of two out of four trains was permitted for a limited time and so was within OL&C.
5.1.3 and 5.1.4. Basic rating:	There was a real initiator. From Section 5.1.3, box B(1) of Table 9 is appropriate, giving a basic rating of Level 1 or 2. As all cooling systems were actually available, subject to manual switching, the lower rating was chosen.
5.2. Additional factors:	There was clearly a common mode failure issue as all four UPS systems were subject to the same overvoltage problems. For this reason, the basic rating was increased by 1 level.
Final rating:	Level 2.

The event also showed that the safety systems were vulnerable to a loss of off-site power with an associated overvoltage. Therefore it also needs to be rated based on assessing this identified reduction in operability.

Criteria	Explanation
2. and 3. Actual consequences:	There were no actual consequences from the event.
5.1.1. Initiator frequency:	A full loss of off-site power (LOOP) did not occur but is an <i>expected</i> initiator.
5.1.2. Safety function operability:	Assuming the LOOP led to an overvoltage transient (which was probable), the diesels would have started, but there would have been no supplies to connect them. Operating personnel would have had about 40 minutes to find a way of manually connecting the diesels. On that basis, the safety function operability was just adequate.
5.1.3 and 5.1.4. Basic rating:	There was no real initiator. From Section 5.1.4, box <i>C</i> (1) of Table 10 is appropriate giving a basic rating of Level 1 or 2. Because all of the cooling systems were actually available, subject to being able to switch in the diesel supplies, the lower rating was chosen.
5.2. Additional factors:	This analysis already assumes failure of all the UPS systems, so there is no basis for further uprating.
Final rating:	Level 2 based on the first analysis with a real initiator.

Example 36. Loss of forced gas circulation for between 15 and 20 minutes — Level 2

Event description

A single phase fault on the instrument power supplies to Reactor 1 was not cleared automatically and persisted until supplies were changed over manually. The fault caused both high pressure and low pressure feed trip valves to close on one boiler, leading to rundown of the corresponding steam driven gas circulator. Much of the instrumentation and automatic control on the boilers and on Reactor 1 was lost. Manual rod insertion was possible and was attempted, but the rate was insufficient to prevent rising temperatures, resulting in Reactor 1 being automatically tripped on high fuel element

temperature (approximately 16° C rise). It appeared to the operating personnel that all the rod control systems were rendered inoperable.

The battery backed essential instrumentation, and the reactor protection system remained functional, together with some of the normal control and instrumentation systems.

All gas circulators ran down as the steam to their turbines deteriorated. The instrument power supplies fault prevented engagement of gas circulator pony motors, either automatically or manually. Low pressure feed was maintained throughout to three out of four boilers and was restored to the fourth boiler by manual action. After the initial transient, leading to the reactor tripping, fuel element temperatures fell but then rose as forced gas circulation failed. These temperatures stabilized at about 50°C below normal operational levels before falling once again when gas circulator pony motors were started on engagement of standby instrument supplies. Reactor 2 was unaffected and operated at full output throughout. Reactor 1 was returned to power the following day.

Rating explanation

Criteria	Explanation

2. and 3. Actual consequences: There were no actual consequences from the event.

5.1.1. Initiator frequency:

This event needs to be considered in two parts. The first initiator was the transient caused by loss of feed to one boiler, together with loss of indications. This challenged the protection system, which was still fully available. This part of the event would therefore be rated at Below scale/Level 0. It should be noted that although the first occurrence in the event was a fault in the instrument supplies, this is not the initiator. The instrument fault caused feed to be lost to one boiler but did not directly challenge any safety systems. It is not therefore to be considered as an initiator. The transient that followed challenged the protection system and is therefore an initiator.

The second initiator was the reactor trip and rundown of the steam driven gas circulators. This challenged the safety function 'cooling of the fuel'.

Criteria	Explanation
5.1.2. Safety function operability:	The operability of this safety function was less than the <i>minimum required by OL&C</i> , as none of the pony motors could be started, but more than <i>adequate</i> , as natural circulation provided effective cooling, and forced circulation was restored before temperatures could have risen to unacceptable levels.
5.1.3 and 5.1.4. Basic rating:	There was a real initiator. From Section 5.1.3, box <i>C</i> (1) of Table 9 is appropriate, giving a basic rating of Level 2 or 3. As explained in that section, the level chosen depends on the extent to which the operability is greater than just <i>adequate</i> . In this event, because of the availability of natural circulation and the limited time for which forced circulation was unavailable, Level 2 is appropriate.
5.2. Additional factors:	Regarding possible uprating, there are two issues to be considered, both identified in Section 5.2.1. The fault involved common mode failure of all the circulators. However, this fact has already been taken into account in the basic rating, and to uprate the event would be double counting (see introduction to Section 5.2 item (2)). The other relevant factor is the difficulties caused by absent indications. However, these were more relevant to controlling the initial transient and could not have led to a worsening of the post-trip cooling situation. Furthermore, from item (3) of the introduction to Section 5.2, Level 3 would be inappropriate, as a single further component failure would not have led to an accident.
Final rating:	Level 2.

Example 37. Small primary circuit leak — Level 2

Event description

A very small leak (detected only by humidity measurement) was discovered in the non-isolatable part of one safety injection line owing to defects that were not expected by the surveillance programme (the area was not inspected by the surveillance programme). Similar but smaller defects were present in the other safety injection lines.

Rating explanation

Criteria	Explanation
2. and 3. Actual consequences:	There were no actual consequences from the event.
5.1.1. Initiator frequency:	Following section 5.1.5, if the defect had led to failure of the component, a large loss of coolant accident (LOCA) (<i>unlikely</i> initiator) would have occurred.
5.1.2. Safety function operability:	The safety function operability for this postulated initiator was <i>full</i> .
5.1.3 and 5.1.4. Basic rating:	Following the methodology for structural defects leads to using Section 5.1.3. Box A(3) of Table 9 gives an upper value to the basic rating of 2. As only a leak occurred (no actual failure of the pipework), the rating should be reduced by one level.
5.2. Additional factors:	As the defects could have led to common mode failure of all safety injection lines, the rating was upgraded to Level 2.
Final rating:	Level 2.

Example 38. Partial blockage of the water intake during cold weather — Level 3

Event description

This event affected both units at the station, but to simplify the explanation, only the impact on Unit 2 is considered here.

On-site electrical supplies could be provided either by the other unit or by four auxiliary turbine generator sets.

The source of the event was the cold weather prevailing in the area at the time. Ice flows blocked the water intake, while the low temperatures contributed to the tripping of the conventional unit, followed by a voltage reduction on the transmission grid.

Ice slipped under the skimmer, reaching the trash racks of the Unit 1 pumping station. Further ice formation probably turned the ice flows into a solid block, partially obstructing the trash racks shared by the two screening drums of the Unit 1 pumping station. This would have produced a significant reduction in raw water intake at the pumping station. There was no clear alarm signal indicating the drop in level.

As a result of the drop in level, vacuum loss at the condensers led to automatic tripping of the four auxiliary turbine generator sets at the site (between 09:30 and 09:34); the four corresponding busbars were each resupplied from the grid within one second.

The main turbine generator sets for Unit 1 were switched off at 09:28 and 09:34, and the reactor was shutdown.

Unit 2 remained in operation, although from 09:33 to 10:35, no auxiliary turbine generator set at the site was available (situation not foreseen or permitted in the Technical Specifications), and the only power supplies consisted of the transmission grid and the two main turbine generator sets for the unit. From 10:55 onwards, when a second auxiliary turbine generator was reconnected to its switchboard, two turboblowers were fed by the auxiliary turbine generators in operation and the two other turboblowers drawing from one of the two 400 kV lines.

At 11:43, following voltage reduction in the transmission grid, the two main turbine generator sets at Unit 2 tripped almost simultaneously (unsuccessful house load operation), causing rod drop and reactor scram as well as loss of off-site power (tripping of line circuit breakers).

At this time, only two of the four auxiliary turbine generators had been brought back into service. Consequently, only two of the four turboblowers remained in operation to provide core cooling. The power lines linking Unit 2 to the grid were restored after 10 and 26 minutes, so that the other turboblowers were brought back into service.

Criteria	Explanation
2. and 3. Actual consequences:	There were no actual consequences from the event.
5.1.1. Initiator frequency:	This is a complex set of events, but the event being rated is the operation of Unit 2 without any on-site essential electrical supplies (due to the loss of cooling water following ice formation). There was no initiator, but the initiator that would challenge on-site electrical supplies is loss of off-site power (<i>expected</i>).
5.1.2. Safety function operability:	The safety function `cooling of the fuel' was degraded. The operability of the safety function was <i>inadequate</i> , as there were no on-site electrical supplies.
5.1.3 and 5.1.4. Basic rating:	There was no real initiator. From section 5.1.4, box $D(1)$ of Table 10 is appropriate, giving a basic rating of Level 3.
5.2. Additional factors:	Although the time of unavailability was short (1 h), the likelihood of loss of off-site power was high. Indeed, it was lost shortly afterwards. It is not appropriate, therefore, to downrate the event.
Final rating:	Level 3.

Example 39. Unit scram caused by grid disturbances due to tornado — Level 3

Event description

As a result of a tornado, transmission lines were damaged. The unit was tripped by system emergency protection due to strong frequency oscillations in the system.

Unit auxiliary power was supplied from the service transformer. Main steam header pressure was maintained and residual heat removed. Core cooling was maintained through natural circulation.

On voltage decrease, the diesel start signal was initiated, but diesel generators (DGs) failed to connect to essential buses. Since the signal for DG start persisted, periodic restarts followed. Subsequent attempts to supply power to auxiliary buses from DGs were unsuccessful due to absence of air in the start-up bottles.

Four hours after the trip, total loss of power occurred for a period of 30 min. Throughout the transient, the core status was being monitored with the help of design provided instrumentation.

Rating explanation

Criteria	Explanation
2. and 3. Actual consequences:	There were no actual consequences from the event.
5.1.1. Initiator frequency:	A real initiator occurred, loss of off-site power. The frequency of this initiator is <i>expected</i> . The initiator was caused by a tornado, but section 5.1.3 states that the hazard itself should not be used as the initiator.
5.1.2. Safety function operability:	Even though no diesels were available, the availability of the safety function was just <i>adequate</i> due to the limited time of loss of off-site supplies.
5.1.3 and 5.1.4. Basic rating:	There was a real initiator. From Section 5.1.3, box C(1) of Table 9 is appropriate, giving a basic rating of Level 2 or 3. As the safety function was only just <i>adequate</i> , Level 3 was chosen.
5.2. Additional factors:	There are no reasons for uprating.
Final rating:	Level 3.

Example 40. Complete station blackout owing to a fire in the turbine building

— Level 3

Event description

A fire occurred in the turbine building. The PHWR was tripped manually, and a cooldown of the reactor was initiated.

Due to the fire, many cables and other electrical equipment were damaged, which resulted in a complete station blackout. Core decay heat removal was through natural circulation. Water was fed to the secondary side of the steam generators using diesel fire pumps. Borated heavy water was added to the moderator to maintain the reactor in a sub critical state at all stages.

Rating explanation

Criteria	Explanation
2. and 3. Actual consequences:	There were no actual consequences from the event.
5.1.1. Initiator frequency:	Loss of on-site electrical power (Class IV, III, II or I) is a <i>possible</i> initiator for PHWRs, which actually occurred (i.e. real). As in the previous example, the hazard itself should not be taken as the initiator.
5.1.2. Safety function operability:	The safety function "cooling" was just <i>adequate</i> because the secondary side was fed using a diesel fire pump, which is not a normal safety system.
5.1.3 and 5.1.4. Basic rating:	There was a real initiator. From Section 5.1.3, box $C(2)$ of Table 9 is appropriate, giving a basic rating of Level 2 or 3.
5.2. Additional factors:	Level 3 was chosen because there were no safety systems available, and many indications were lost. A number of potential further single failures could have resulted in an accident.
Final rating:	Level 3.

6. ASSESSMENT OF IMPACT ON DEFENCE IN DEPTH FOR EVENTS AT SPECIFIED FACILITIES

This section deals with those events where there are no "actual consequences", but some of the safety provisions failed. The deliberate inclusion of multiple provisions or barriers is termed "defence in depth".

The guidance in this section is for all events at fuel cycle facilities, research reactors, accelerators (e.g. linear accelerators and cyclotrons) and events associated with failures of safety provisions at facilities involving the manufacture and distribution of radionuclides or the use of a Category 1 source. It also covers many events at reactor sites. While Section 5 provided guidance for events occurring on power reactors during operation, this section provides guidance on a wide range of other events at reactor sites. These include events involving reactors during shutdown (cold shutdown and permanent shutdown) or reactors being decommissioned, whether or not the fuel is still on-site, and other events at reactor sites, such as those associated with waste storage or maintenance facilities. It is based on what is known as the "Safety Layers Approach".

Defence in depth provisions, such as interlocks, cooling systems, physical barriers, are provided at all installations dealing with radioactive materials. They cover protection of the public and the workforce, and include means to prevent the transfer of material into poorly shielded locations as well as to prevent the release of radioactive material. The concept of defence in depth is not explained in detail here, as it will be familiar to the majority of those applying this manual to events at facilities. However, Annex I does give some additional background material.

This section is divided into four main parts. The first gives the general principles that are to be used to rate events under defence in depth. As they need to cover a wide range of types of installations and events, they are general in nature. In order to ensure that they are applied in a consistent manner, Section 6.2 goes on to give more detailed guidance, including the guidance associated with uprating events. Section 6.3 gives some specific guidance for certain types of events, and Section 6.4 provides a number of worked examples.

6.1. GENERAL PRINCIPLES FOR RATING OF EVENTS

Although INES allocates three levels for the impact on defence in depth, the maximum potential consequences for some facilities or practices, even if all the safety provisions fail, are limited by the inventory of the radioactive material and the release mechanism. It is not appropriate to rate events

associated with the defence in depth provisions for such practices at the highest of the defence in depth levels. If the maximum potential consequences for a particular practice cannot be rated higher than Level 4 on the scale, a maximum rating of Level 2 is appropriate under defence in depth. Similarly if the maximum potential consequences cannot be rated higher than Level 2, then the maximum rating under defence in depth is Level 1. One facility can cover a number of practices, and each practice must be considered separately in this context. For example, waste storage and reprocessing should be considered as separate practices, even though they can both occur at one facility.

Having identified the upper limit to the rating under defence in depth, it is then necessary to consider what safety provisions still remain in place (i.e. what additional failures of safety provisions would be required to result in the maximum potential consequences for the practice). This includes consideration of hardware and administrative systems for prevention, control and mitigation, including passive and active barriers. The approach to rating is based on assessing the likelihood that the event could have led to an accident, not by using probabilistic techniques directly, but by considering what additional failures of safety provisions would be required to result in an accident.

Thus a "basic rating" is determined by taking account of the maximum potential consequences and the number and effectiveness of safety provisions available.

To allow for any underlying "additional factors", consideration is also given to increasing the "basic rating". This increase allows for those aspects of the event that may indicate a deeper degradation of the plant or the organizational arrangements of the facility. Factors considered are common cause failures, procedural inadequacies and safety culture issues. Such factors are not included in the basic rating and may indicate that the significance of the event with respect to defence in depth is higher than the one considered in the basic rating process. Accordingly, in order to communicate the true significance of the event to the public, increasing the rating by one level is considered.

The following steps should therefore be followed to rate an event:

- (1) The upper limit to the rating under defence in depth should be established by taking account of the maximum potential radiological consequences (i.e. the maximum potential rating for the relevant practices at that facility based on the criteria in Sections 2 and 3). Further guidance on establishing the maximum potential consequences is given in Section 6.2.1.
- (2) The basic rating should then be determined by taking account of the number and effectiveness of safety provisions available (hardware and administrative). In identifying the number and effectiveness of such

- provisions, it is important to take account of the time available and the time required for identifying and implementing appropriate corrective action. Further guidance on the assessment of safety provisions is provided in Section 6.2.2.
- (3) The final rating should be determined by considering whether the basic rating should be increased because of additional factors, as explained in Section 6.2.4. However, the final rating must still remain within the upper limit of the defence in depth rating established in (1).

Clearly, as well as considering the event under defence in depth, each event must also be considered against the criteria in Sections 2 and 3.

6.2. DETAILED GUIDANCE FOR RATING EVENTS

6.2.1. Identification of maximum potential consequences

As stated above, the inventory of radioactive material and timescales of events at installations covered by INES vary widely. The rating process identifies three categories of maximum potential consequences: Levels 5–7, Levels 3–4 and Levels 1–2.

In assessing the INES level for the maximum potential consequences, the following general principles should be taken into account:

- Any one site may contain a number of facilities with a range of tasks carried out at each facility. Thus, the maximum potential rating should be specific to the type of facility at which the event occurred and the type of operations being undertaken at the time of the event. However, the maximum potential consequences are not specific to the event but apply to a set of operations at a facility
- It is necessary to consider both the radioactive inventory that could potentially have been involved in the event, the physical and chemical properties of the material involved and the mechanisms by which that activity could have been dispersed.
- The consideration should not focus on the scenarios considered in the safety justification of the facility but should consider physically possible accidents had all the safety provisions related to the event been deficient.
- When considering consequences related to worker exposure, the maximum potential consequences should generally be based on exposure of a single individual as it is highly unlikely that several workers would all be exposed at the maximum credible level.

These principles can be illustrated by the following examples:

- (1) For events associated with maintenance cell entry interlocks, the maximum potential consequences are likely to be related to unplanned worker exposure. If the radiation levels are sufficiently high to cause deterministic effects or death if the cell is entered and no mitigative actions are taken, then the rating of the maximum potential consequences is Level 3 or 4 (from the individual dose criteria in Section 2.3).
- (2) For events on small research reactors (power of about 1 MW or less), although the physical mechanisms exist for the dispersal of a significant fraction of the inventory (either through criticality events or loss of fuel cooling), the total inventory is such that the rating of the maximum potential consequences could not be higher than Level 4, even if all the safety provisions fail.
- (3) For events on power reactors during shutdown, the inventory and physical mechanisms that exist for the dispersal of a significant fraction of that inventory (through loss of cooling or criticality events), are such that the rating of the maximum potential consequences could exceed Level 4, if all the safety provisions fail.
- (4) For reprocessing facilities and other facilities processing plutonium compounds, the inventory and physical mechanisms that exist for the dispersal of a significant fraction of that inventory (either through criticality events, chemical explosions or fires), are such that the rating of the maximum potential consequences could exceed Level 4, if all the safety provisions fail.
- (5) For uranium fuel fabrication and enrichment facilities, releases may have chemical and radiation safety aspects. It has to be emphasized that the chemical risk posed by the toxicity of fluorine and uranium predominates over the radiological risk. INES, however, is only related to the assessment of the radiological hazard. Thus, no severe consequences exceeding a rating of Level 4 are conceivable from a release of uranium or its compounds.
- (6) For accelerators, the maximum potential consequences are likely to be related to unplanned individual exposure. If the radiation levels are sufficiently high to cause deterministic effects or death in the event of entry into restricted areas, then the rating of the maximum potential consequences is Level 3 or 4 (from the individual dose criteria in Section 2.3).

(7) For irradiators, most events will be associated with unplanned radiation doses. If the potential radiation levels, in the event of failure of all the protective measures, are sufficiently high to cause deterministic effects or death, then the rating of the maximum potential consequences is Level 3 or 4 (from the individual dose criteria in Section 2.3). For events at facilities with Category 1 sources that have safety systems intended to prevent dispersion of radioactive material (e.g. fire protection systems), the potential release may be large enough to give maximum potential consequences rated at Level 5.

6.2.2. Identification of number of safety layers

6.2.2.1. Identifying safety layers

There are a wide range of safety provisions used in the different facilities covered by this section. Some of these may be permanent physical barriers, others may rely on interlocks, others may be active engineered systems such as cooling or injection systems, and others may be based on administrative controls or actions by operating personnel in response to alarms. The methodology for rating events involving such a wide range of safety provisions is to group the safety provisions into separate and independent safety layers. Thus if two separate indications are routed through a single interlock, the indications and interlock together provide a single safety layer. On the other hand, if cooling is provided by two separate 100% pumps, it should be considered as two separate safety layers, unless they have a common non-redundant support system.

When considering the number of safety layers, it is necessary to ensure that the effectiveness of a number of separate hardware layers is not reduced by a common support system or a common action by operating personnel in response to alarms or indications. In such cases, although there may be several hardware layers, there may be only one effective safety layer.

When considering administrative controls as safety layers, it is important to check the extent to which separate procedures can be considered independent and to check that the procedure is of sufficient reliability to be regarded as a safety layer. The time available is considered to have a significant impact on the reliability that can be claimed from operating procedures.

Safety layers can include surveillance procedures, though it should be noted that surveillance alone does not provide a safety layer. The means to implement corrective action are also required.

It is difficult to give more explicit guidance, and inevitably judgement must be used. In general, a safety layer would be expected to have a failure rate approaching 10⁻² per demand. To help in the identification of the number of independent safety layers, the following list gives some examples of safety layers that may be available, depending on the circumstances of the event and the design and operational safety justification for the facility:

- Electronic personal alarming dosimeters provided that the personnel are trained in their use, that the dosimeter is reliable and that personnel can and will respond appropriately and quickly enough;
- Installed radiation and/or airborne activity detectors and alarms provided that they can be shown to be reliable and that personnel can and will respond appropriately and quickly enough;
- Presence of a radiation protection technician to detect and alert others to any abnormal levels of radiation or the spread of contamination;
- Leak detection provisions, such as containment, which direct materials to a sump provided with appropriate level measuring instrumentation and/or alarms;
- Surveillance by operating personnel to provide assurance of the safe condition of the facility, provided the surveillance frequency is adequate to identify performance shortfalls, and that the corrective actions required will be reliably carried out;
- Ventilation systems that encourage airborne activity to move through the facility in a safe and controlled manner;
- Shield doors and interlock entry systems;
- Natural ventilation, 'stack effect' or passive cooling/ventilation;
- Actions, instructions or routines that have been developed to mitigate consequences;
- Provision of a diverse system, provided there are not common aspects in supply or control systems;
- Provision of redundancy, provided there is not a non-redundant support system;
- Inerting gas systems as a means of mitigating the evolution of hydrogen in some radioactive waste storage facilities.

6.2.2.2. Confinement

In some situations, confinement will itself provide one or more safety layers, but it must be used with care. As explained in Section 6.2.1, the rating process requires the maximum potential consequences to be placed into one of three categories, Levels 5–7, Levels 3–4 and Levels 1–2. If, following failure of the other safety provisions, successful operation of the confinement system reduces the maximum potential consequences into a lower category of

maximum potential consequences, then it should be considered as a safety layer. On the other hand, if the effect of containment is not sufficient to change the category of maximum potential consequences, then it should not be counted as an additional safety layer. For example, a small research reactor would have maximum potential consequences of Level 4, based on fuel melting and maximum release. Successful operation of any containment would not reduce the category of maximum potential consequences as fuel melting is already Level 4. For this reason, the containment would not be considered as an additional safety layer. On the other hand, Example 52 and Example 55 show situations where it is appropriate to take account of containment as a safety layer.

6.2.2.3. High integrity safety layers

In some situations, a high integrity safety layer may be available (e.g. a reactor pressure vessel or a safety provision based on proven and naturally occurring passive phenomena, such as convective cooling). In such cases, because the layer is demonstrated to be of extremely high integrity or reliability, it would clearly be inappropriate to treat such a layer in the same way as other safety layers when applying this guidance.

A high integrity safety layer should have all the following characteristics:

- The safety layer is designed to cope with all relevant design basis faults and is explicitly or implicitly recognized in the facility safety justification as requiring a particularly high reliability or integrity;
- The integrity of the safety layer is assured through appropriate monitoring or inspection such that any degradation of integrity is identified;
- If any degradation of the layer is detected, there are clear means of coping with the event and of implementing corrective actions, either through pre-determined procedures or through long times being available to repair or mitigate the fault.

An example of a high integrity layer would be a vessel or a vault. Administrative controls would not normally meet the requirements of a high integrity layer though, as noted in Section 6.2.2.4, certain operating procedures can also be regarded as high integrity safety layers if there are very long timescales available to perform the actions required, to correct errors by operating personnel should they occur, and if there are a wide range of available actions.

6.2.2.4. Time available

In some situations, the time available to carry out corrective actions may be significantly greater than the time required for those actions and may therefore allow additional safety layers to be made available. These additional safety layers may be taken into account provided that procedures exist for carrying out the required actions. Where several such layers are made effective by operator action in response to alarms or indications, the reliability of the procedure itself must be considered. The time available to implement the procedure is considered to have a significant impact on the reliability that can be claimed from operating procedures. (See examples in Section 6.4.1.)

In some cases, the time available may be such that there are a whole range of potential safety layers that can be made available and it has not been considered necessary in the safety justification to identify each of them in detail or to include in the procedure the detail of how to make each of them available. In such cases (provided there are a range of practicable measures that could be implemented) this long time available itself provides a highly reliable safety layer.

6.2.3. Assessment of the basic rating

6.2.3.1. The rating process

Having identified the maximum potential consequences and the number of effective safety layers, the basic rating should be determined as follows:

- (1) The safety analysis for the facility will identify a wide range of events that have been taken into account in the design. It will recognize that a subset of these could reasonably be "expected" to occur over the life of the facility (i.e. they will have a frequency greater that 1/N per year, where N is the facility life). If the challenge to the safety provisions that occurred in the event was such an "expected" event, and the safety systems provided to cope with that event were fully available before the event and behave as expected, the basic rating of the event should be Below Scale/Level 0.
- (2) Similarly, if no actual challenge to the safety provisions occurred, but they were discovered to be degraded, the basic rating of the event should be Below Scale/Level 0 if the degraded operability of the safety provisions was still within authorized limits.

- (3) For all other situations, Table 11 should be used to determine the basic rating.
 - (a) If only one safety layer remains, but that safety layer meets all the requirements of a high integrity safety layer (Section 6.2.2.3) or the long time available provides a highly reliable safety layer (Section 6.2.2.4), a basic rating of Below Scale/Level 0¹⁸ would be more appropriate.
 - (b) If the period of unavailability of a safety layer was very short compared to the interval between tests of the components of the safety layer (e.g. a couple of hours for a component with a monthly test period), consideration should be given to reducing the basic rating of the event

TABLE 11. RATING OF EVENTS USING THE SAFETY LAYERS APPROACH

Number of remaining safety layers		Maximum potential consequences		
		(1) Levels 5, 6, 7	(2) Levels 3, 4	(3) Levels 2 or 1
A	More than 3	0	0	0
В	3	1	0	0
C	2	2	1	0
D	1 or 0	3 ^a	2 ^a	1 ^a

^a These ratings cannot be increased due to additional factors because they are already the upper limit for defence in depth.

This approach inevitably requires some judgement, but Section 6.3 gives guidance for specific types of events, and Section 6.4 provides some worked examples of the use of the safety layers approach.

6.2.3.2. Potential events (including structural defects)

Some events do not of themselves reduce the number of safety layers but do correspond to an increased likelihood of a reduction. Examples are

 $^{^{18}}$ If the operability of safety layers was outside the authorized limits, the guidance in Section 6.2 4.3 may lead to a rating of Level 1.

discovery of structural defects, a leak terminated due to action by operating personnel or faults discovered in process control systems. The approach to rating such events is as follows. First, the significance of the potential event should be evaluated by assuming it had actually occurred and applying the guidance of Section 6.2.3.1, based on the number of safety layers that would have remained. Second, the rating should be reduced, depending on the likelihood that the potential event could have developed from the event that actually occurred. The level to which the rating should be reduced must be based on judgement.

One of the most common examples of potential events is the discovery of structural defects. The surveillance programme is intended to identify structural defects before their size becomes unacceptable. If the defect is within this size, then Below scale/Level 0 would be appropriate.

If the defect is larger than expected under the surveillance programme, rating of the event needs to take account of two factors.

Firstly, the rating of the potential event should be determined by assuming that the defect had led to failure of the component and applying the guidance of Section 6.2.3.1. The rating of the potential event derived in this way should then be adjusted depending on the likelihood that the defect would have led to the potential event, and by consideration of the additional factors discussed in Section 6.2.4.

6.2.3.3. Below Scale/Level 0 events

In general, events should be classified Below Scale/Level 0 only if application of the procedures described above does not lead to a higher rating. However, provided none of the additional factors discussed in Section 6.2.4 are applicable, the following types of events are typical of those that will be categorized Below Scale/Level 0:

- Spurious¹⁹ operation of the safety systems, followed by normal return to operation, without affecting the safety of the installation;
- No significant degradation of the barriers (leak rate less than authorized limits);
- Single failures or component inoperability in a redundant system discovered during scheduled periodic inspection or test.

¹⁹ Spurious operation in this respect would include operation of a safety system as a result of a control system malfunction, instrument drift or individual human error. However, the actuation of the safety system initiated by variations in physical parameters that has been caused by unintended actions elsewhere in the plant would not be considered as spurious initiation of the safety system.

6.2.4. Consideration of additional factors

Particular aspects may simultaneously challenge different layers of the defence in depth and are consequently to be considered as additional factors that may justify an event having to be rated one level above the one resulting from the previous guidance.

The main additional factors that act in such a way are:

- Common cause failures:
- Procedural inadequacies;
- Safety culture issues.

Because of such factors, it is possible that an event could be rated at Level 1, even though it is of no safety significance on its own without taking into account these additional factors.

When assessing the increase of the basic rating due to these factors, the following aspects require consideration:

- (1) Allowing for all additional factors, the rating of an event can only be increased by one level.
- (2) Some of the above factors may have already been included in the basic rating (e.g. common mode failure). It is therefore important to take care that such failures are not double counted.
- (3) The event should not be increased above the upper limit derived in accordance with Section 6.2.1, and this upper limit should only be applied to those situations where, had one other event happened (either an event expected within the plant lifetime or a further component failure), an accident would have occurred.

6.2.4.1. Common cause failures

A common cause failure is the failure of a number of devices or components to perform their functions as a result of a single specific event or cause. In particular, it can cause the failure of redundant components or devices intended to perform the same safety function. This may imply that the reliability of the whole safety function could be much lower than expected. The severity of an event affecting a component that identifies a potential common cause failure affecting other similar components is therefore higher than an event involving the random failure of the component.

Events in which there is a difficulty in operating some systems that is caused by absent or misleading information can also be considered for uprating on the basis of a common cause failure.

6.2.4.2. Procedural inadequacies

The simultaneous challenge to several layers of the defence in depth may arise because of inadequate procedures. Such inadequacies in procedures are therefore also a possible reason for increasing the basic rating.

6.2.4.3. Events with implications for safety culture

Safety culture has been defined as "that assembly of characteristics and attitudes in organizations and individuals which establishes that, as an overriding priority, protection and safety issues receive the attention warranted by their significance". A good safety culture helps to prevent incidents but, on the other hand, a lack of safety culture could result in operating personnel performing in ways not in accordance with the assumptions of the design. Safety culture has therefore to be considered as part of the defence in depth and consequently, safety culture issues could justify upgrading the rating of an event by one level. (INSAG 4 [7] provides further information on safety culture).

To merit increasing the rating due to a safety culture issue, the event has to be considered as a real indicator of an issue with the safety culture.

Violation of authorized limits

One of the most easily defined indicators of a safety culture issue is a violation of authorized limits, which may also be referred to as OL&C.

In many facilities, the authorized limits include the minimum operability of safety systems such that operation remains within the safety requirements of the plant. They may also include operation with reduced safety system availability for a limited time. In some facilities, Technical Specifications are provided and include authorized limits and furthermore, in the event that the requirements are not met, the Technical Specifications describe the actions to be taken, including times allowed for recovery as well as the appropriate fallback state.

If the operating personnel stay more than the allowed time in a reduced availability state (as defined in the Technical Specification), or if they take deliberate action that leads to plant availability being outside an allowed state,

consideration should be given to increasing the basic rating of the event because of safety culture issues.

If the system availability is discovered to be less than that allowed by the authorized limits (e.g. following a routine test), but the operating personnel immediately take the appropriate actions to return the plant to a safe state in accordance with the Technical Specifications, the event should be rated as described in Section 6.2.3.1 but should not be increased, as the requirements of the Technical Specifications have been followed.

In addition to the formal authorized limits, some countries introduce into their Technical Specifications further requirements, such as limits that relate to the long-term safety of components. For events where such limits are exceeded for a short time, Below Scale/Level 0 may be more appropriate.

For reactors in the shutdown state, Technical Specifications will again specify minimum availability requirements but will not generally specify recovery times or fall back states, as it is not possible to identify a safer state. The requirement will be to restore the original plant state as soon as possible. The reduction in plant availability below that required by the Technical Specifications should not be regarded as a violation of authorized limits unless time limits are exceeded.

Other safety culture issues

Other examples of indicators of a deficiency in the safety culture could be:

- A violation of a procedure, without prior approval;
- A deficiency in the quality assurance process;
- An accumulation of human errors;
- Exposure of a member of the public from a single event in excess of annual statutory dose limits;
- Cumulative exposure of workers or members of the public in excess of annual statutory dose limits;
- A failure to maintain proper control over radioactive materials, including releases into the environment, spread of contamination or a failure in the systems of dose control;
- The repetition of an event, if there is evidence that the operator has not taken adequate care to ensure that lessons have been learnt or that corrective actions have been taken after the first event.

It is important to note that the intention of this guidance is not to initiate a long and detailed assessment but to consider if there is an immediate

judgement that can be made by those rating the event. It is often difficult, immediately after the event, to determine if the event should be uprated due to safety culture. A provisional rating should be provided in this case based on what is known at the time, and a final rating can then take account of the additional information related to safety culture that will have arisen from a detailed investigation.

6.3. GUIDANCE ON THE USE OF THE SAFETY LAYERS APPROACH FOR SPECIFIC TYPES OF EVENTS

6.3.1. Events involving failures in cooling systems during reactor shutdown

Most reactor safety systems have been designed for coping with initiators occurring during power operation. Events in hot shutdown or startup condition are quite similar to events in power operation and should be rated using Section 5. Once the reactor is shut down, some of these safety systems are still required to assure the safety functions, but usually more time is available. On the other hand, this time available for manual actions may replace part of the safety provisions in terms of redundancy or diversity (i.e. depending on the status of the plant, a reduction in the redundancy of safety equipment and/or barriers may be acceptable during some periods of cold shutdown). In such shutdown conditions, the configurations of the barriers are sometimes also quite different (e.g., an open primary coolant system or an open containment). It is for these reasons that an alternative approach to rating events is provided for shutdown reactors (i.e. the safety layers approach).

The main factors affecting rating are the number of trains of cooling provided, the time available for corrective actions and the integrity of any pipework for cooling vessels. Some examples based on pressurized water reactors during cold shutdown are given in section 6.4.1 (Example 41 to Example 46) to give guidance for rating events following the safety layers approach. For other reactor types, it will be necessary to use this as illustrative guidance together with Section 6.2 to rate such events.

6.3.2. Events involving failures in cooling systems affecting the spent fuel pool

After some years of operation, the radioactive inventory of the spent fuel pool may be high. In this case, the rating of events affecting the spent fuel pool with respect to impact on defence in depth may span the full range up to Level 3.

Because of the large water inventory and the comparably low decay heat, there is usually plenty of time available for corrective actions to be taken for events involving degradation of spent fuel pool cooling. This is equally true for a loss of coolant from the spent fuel pool, since the leakage from the pool is limited by design. Thus, a failure of the spent fuel pool cooling system for some hours or a coolant leakage will not usually affect the spent fuel.

Therefore, minor degradation of the pool cooling system or minor leakages should be typically rated at Below Scale/Level 0.

Operation outside the OL&C or a substantial increase in temperature or decrease of the spent fuel pool coolant level should be rated as Level 1.

An indication of Level 2 could be widespread boiling of coolant or fuel elements becoming uncovered. Substantial fuel element uncovering clearly indicates Level 3.

6.3.3. Criticality control

The behaviour of a critical system and its radiological consequences are heavily dependent on the physical conditions and characteristics of the system. In homogeneous fissile solutions, the possible number of fissions, the power level of the criticality excursion and the potential consequences of a criticality excursion are limited by these characteristics. Experience with criticality excursions in fissile solutions shows that typically the total number of fissions is in the order of 10^{17} – 10^{18} .

Heterogeneous critical systems such as fuel rod lattices or dry solid critical systems have the potential for high power peaks leading to explosive release of energy and the release of large amounts of radioactive material due to substantial damage to the installation. For such facilities, the maximum potential consequences could exceed Level 4.

For other facilities, the main hazard from a criticality excursion is exposure of personnel due to high radiation fields from direct neutron and gamma radiation. A second consequence might be a release to the atmosphere of short lived radioactive fission products and potentially severe contamination within the facility. For these two scenarios, the maximum potential consequences would be Level 3 or 4.

In accordance with the general guidance:

- Minor deviations from the criticality safety regime that are within the authorized limits should be rated at Below Scale/Level 0.
- Operation outside authorized limits should be rated at least at Level 1.
- An event where a criticality event would have occurred had there been one further failure in the safety provisions or had conditions been slightly

different, should be rated at Level 2 for facilities, with maximum potential consequences of Levels 3 or 4. If the maximum potential consequences could have been Level 5 or higher, the event should be rated at Level 3.

If more than one safety layer remains, then a lower level would be appropriate and Table 11 should be used to determine the appropriate rating.

6.3.4. Unauthorized release or spread of contamination

Any event involving transfer of radioactive material that results in a contamination level above the investigation level for the area may justify a rating of Level 1, based on safety culture issues (Section 6.2.4 "failure to maintain proper control over radioactive materials"). Contamination levels in excess of the authorized limit for the area should be rated at Level 1. More significant failures in safety provisions should be rated by considering the maximum potential consequences should all the safety provisions fail and the number of safety layers remaining.

Breaches of discharge authorizations should be rated at least at Level 1.

6.3.5. Dose control

Occasionally, situations may arise when the radiological control procedures and managerial arrangements are inadequate, and employees receive unplanned radiation exposures (internal and external). Such events may justify a rating of Level 1 based on Section 6.2.4 (failure to maintain proper control over radioactive materials). If the event results in the cumulative dose exceeding authorized limits, the event should be rated at least at Level 1 as a violation of authorized limits.

In general, the guidance in Section 6.2.4 should not be used to uprate events related to dose control failure from a basic rating of Level 1. Otherwise, events where dose was prevented will be rated at the same level as those where significant doses in excess of dose limits were actually incurred. However, Level 2 would be appropriate under defence in depth if one or no safety layers remain, and the maximum potential consequences should the safety provisions fail are Level 3 or 4.

6.3.6. Interlocks on doors to shielded enclosures

Inadvertent entry to normally shielded locations is generally prevented by the use of radiation activated interlocking systems on the entrance doors, the use of entry authorization procedures and pre-entry checks on radiation dose rates.

Failure of the shield door interlocking protection can result from loss of electrical supply and/or defects in either the detector(s), or the associated electronic equipment or human error.

As the maximum potential consequences for such events are limited to Level 4, events where a further failure in the safety provisions would result in an accident should be rated at Level 2. Events where some provisions have failed but additional safety layers remain, including administrative arrangements governing authorization for entry, should generally be rated at Level 1.

6.3.7. Failures of extract ventilation, filtration and cleanup systems

In facilities working with significant quantities of radioactive material, there could be up to three separate but interrelated extract ventilation systems. They maintain a pressure gradient between the various vessels, cells/glove boxes and operating areas as well as adequate flow rates through apertures in the cell operating area boundary wall to prevent back diffusion of radioactive material. In addition, cleanup systems, such as high-efficiency particulate air (HEPA) filters or scrubbers are provided to reduce discharges to atmosphere to below pre-defined limits and to prevent back diffusion into areas of lower activity.

The first step in rating events associated with the loss of such systems is to determine the maximum potential consequences should all the safety provisions fail. This should consider the material inventory and the possible means for its dispersion both inside and outside the facility. It is also necessary to consider the potential for decrease in the concentration of inerting gases or the buildup of explosive mixtures. In most cases, unless an explosion is possible, it is unlikely that the maximum potential consequences would exceed Level 4, and therefore the maximum under defence in depth would be Level 2.

The second step is to identify the number of remaining safety layers, including procedures to prevent the generation of further activity by cessation of work.

The rating of such events is illustrated by Example 52 in Section 6.4.2.

6.3.8. Handling events and drops of heavy loads

6.3.8.1. Events not involving fuel assemblies

The impact of handling events or failure of lifting equipment depends on the material involved, the area in which the event occurred and the equipment which was or could have been affected.

Events where a dropped load threatens a spillage of radioactive material (either from the dropped load itself or from affected pipework or vessels), should be rated by considering the maximum potential consequences and the likelihood that such a spillage might have occurred. Events where a dropped load only causes limited damage but had a relatively high probability of causing worse consequences should be rated at the maximum level under defence in depth appropriate to the maximum potential consequences. Similarly, events where only one safety layer prevented the damage should also be rated at the maximum level unless that layer is considered to be of especially high reliability or integrity.

Events where the likelihood is lower or there are additional safety layers should be rated following the guidance in Section 6.2.

Minor handling events, which would be expected over the lifetime of the facility, should be rated at Below Scale/Level 0.

6.3.8.2. Fuel handling events

Events during handling of unirradiated uranium fuel elements with no significant implications for the handling of irradiated fuel should typically be rated as Below Scale/Level 0 if there has been no risk of damaging spent fuel elements or safety-related equipment.

For irradiated fuel, the radioactive inventory of a single fuel element is very much lower than the inventory of the spent fuel pool or the reactor core, and hence the maximum potential consequences are less.

As long as the cooling of the spent fuel element is guaranteed, this provides an important safety layer since the integrity of the fuel matrix will not be degraded by overheating. In general, there will be very long timescales associated with fuel overheating. Depending on the facility configuration, containment will also provide a safety layer in most cases.

Events *expected* over the lifetime of the facility that do not affect the cooling of the spent fuel element and only result in a minor release or no release typically should be classified as Below Scale/Level 0.

Level 1 should be considered for events:

- Not expected over the lifetime of the facility;
- Involving operation outside the authorized limits;
- Involving limited degradation of cooling not affecting the integrity of the fuel pins;
- Involving mechanical damage of the fuel pin integrity without degradation of cooling.

Level 2 may be appropriate for events in which there is damage to the fuel pin integrity as a result of substantial heat up of the fuel element.

6.3.9. Loss of electrical power supply

At many facilities, it is often necessary to provide a guaranteed electrical supply to ensure its continued safe operation and to maintain the availability of monitoring equipment and surveillance instruments. Several independent electrical supply routes and diverse supply means are used to prevent common cause failure. While most facilities will be automatically shut down to a safe condition, on total loss of electrical power supplies, in some facilities additional safety provisions, such as the use of inerting gas or backup generators, will be provided.

In order to rate events involving loss of off-site power supplies or failures of on-site supply systems, it is necessary to use the guidance in Section 6.2, taking account of the extent of any remaining supplies, the time for which the supplies were unavailable and the maximum potential consequences. It is particularly important to take account of the time delay acceptable before restoration of supplies is required.

For some facilities, there will be no adverse safety effects, even with a complete loss of power supplies lasting several days, and such events at these facilities should generally be rated at Below Scale/Level 0 or Level 1 as there should be several means available to restore supplies within the available time. Level 1 would be appropriate if the availability of safety systems had been outside the authorized limits.

Partial loss of electric power or loss of electric power from the normal grid with available power supply from standby systems is "expected" over the life of the facility and therefore should be rated Below Scale/Level 0.

6.3.10. Fire and explosion

A fire or explosion within or adjacent to the facility that does not have the potential to degrade any safety provisions would either not be rated on the scale or would be rated Below Scale/Level 0. Fires that are extinguished by the installed protection systems, functioning as intended by design, should be rated similarly.

The significance of fires and explosions at installations depends not only on the material involved but also on the location and the ease with which firefighting operations can be undertaken. The rating depends on the maximum potential consequences, as well as the number and effectiveness of the remaining safety layers, including fire barriers, fire suppression systems and segregated safety systems. The effectiveness of remaining safety layers should take account of the likelihood that they could have been degraded.

Any fire or explosion involving low level waste should be rated at Level 1, owing to deficiencies in procedures or safety culture issues.

6.3.11. External hazards

The occurrence of external hazards, such as external fires, floods, tsunamis, external explosions, hurricanes, tornados or earthquakes may be rated in the same way as other events by considering the effectiveness of remaining safety provisions.

For events involving failures in systems specifically provided for protection against hazards, the number of safety layers should be assessed, including the likelihood of the hazard occurring during the time when the system was unavailable. For most facilities, owing to the low expected frequency of such hazards, a rating greater than Level 1 is unlikely to be appropriate.

6.3.12. Failures in cooling systems

Failures in essential cooling systems can be rated in a similar way to failures in electrical systems by taking account of the maximum potential consequences, the number of safety layers remaining and the time delay that is acceptable before restoration of cooling is required.

In the case of failures in the cooling systems of high level liquid waste or plutonium storage, Level 3 is likely to be appropriate for events where only a single safety layer remains for a significant period of time.

6.4. WORKED EXAMPLES

6.4.1. Events on a shutdown power reactor

Example 41. Loss of shutdown cooling due to increase in coolant pressure — Below Scale/Level 0

Event description

Shutdown cooling was being provided by circulation of coolant through two residual heat removal (RHR) heat exchangers via separate suction lines, each with two isolation valves. The valves in each line were controlled by separate pressure transducers and were operable from the control room. The primary circuit was closed. The steam generators were also available, ensuring that any temperature increases from loss of RHR would be very slow. Safety injection was not available, high pressure safety injection (HPSI) pumps are separate from the charging pumps, and relief valves were available to control primary circuit pressure.

The safety provisions are illustrated in Fig. 1.

The event occurred when a rise in coolant pressure caused the isolation valves to close. Alarms in the control room notified the operating personnel of the valve closure and having reduced the pressure, the valves were re-opened. Temperatures did not rise above the limits in Operational Limits and Conditions

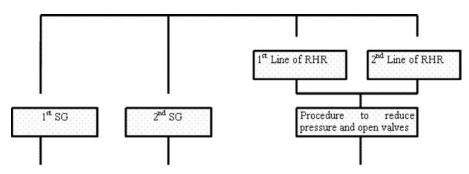


FIG. 1. Illustration of safety provisions for Example 41.

Criteria	Explanation
2. and 3. Actual consequences:	There were no actual consequences from the event.
6.2.1. Maximum potential consequences:	The maximum potential consequences for an event associated with a shutdown power reactor are Levels 5–7.
6.2.2. Identification of number of safety layers:	There were four hardware layers and provided the steam generators remained available, there was plenty of time for the required actions, sufficient even to allow repairs to the RHR system to be carried out. As a result of the long timescales available, the procedure to re-open the valves can be regarded as more reliable than a single layer, and all four layers can be considered as independent.
6.2.3. Assessment of the basic rating:	Based on Table 11, the rating is Below scale/Level 0.
Overall rating:	Below Scale/Level 0.

Example 42. Loss of shutdown cooling due to spurious operation of pressure sensors — Below Scale/Level 0

Event description

Shutdown cooling was being provided by circulation of coolant through a single residual heat removal (RHR) heat exchanger via a single suction pipe with two isolation valves. The valves are operable from the control room. The primary circuit was open with the cavity flooded. The reactor had been shutdown for one week so that any coolant temperature increase would be very slow. Steam generators were open for work and therefore unavailable. Safety injection was not available, high pressure steam injection (HPSI) pumps are separate from the charging pumps and relief valves were available to control primary circuit pressure.

The event occurred when spurious operation of pressure sensors caused the isolation valves to close. Alarms in the control room notified the operating personnel of the valve closure and having checked that the pressure rise was a spurious signal, the valves were re-opened. Temperatures did not rise above the limits in Operational Limits and Conditions; it would have taken 10 hours to reach the operational limits.

Criteria	Explanation
2. and 3. Actual consequences:	There were no actual consequences from the event.
6.2.1. Maximum potential consequences:	The maximum potential consequences for an event associated with a shutdown power reactor are Levels 5–7.
6.2.2. Identification of number of safety layers:	Considering the safety function of fuel cooling, there are two safety layers. The first is the RHR system, and the second is the very long time available to add water so as to maintain the water level as water and heat are lost through evaporation. The second layer can be considered as a highly reliable layer (Section 6.2.2.4) for the following reasons:
	 there are long times available for action (at least 10 h to reach operational limits) there are a number of ways of adding additional water (e.g. low pressure safety injection, fire hoses), though boron concentration must be controlled. this safety layer is recognized in the safety justification as a key safety feature.
	In addition, the time available is such that there is adequate time for repair of the RHR system if necessary.
6.2.3. Assessment of the basic rating:	The guidance in Section 6.2.3.1 gives a rating of Below Scale/Level 0.
Overall rating:	Below Scale/Level 0.

Example 43. Complete loss of shutdown cooling — Level 1

Event description

The shutdown cooling of the reactor vessel was completely lost for several hours when the suction isolation valves of the RHR system, which was in operation, automatically closed. These valves closed due to the loss of the power supply to Division 2 of the nuclear safety protection system as a result of inappropriate maintenance. The alternate power supply had already been isolated for maintenance. The unit had been in the shutdown condition for a long time (about 16 months), and the decay heat was very low. During the period of time the shutdown cooling was unavailable, water in the reactor

vessel began to heat up at a rate of approximately 0.3°C/h. The RHR system was restarted approximately 6 h after the initial event.

Rating explanation

Criteria	Explanation
2. and 3. Actual consequences:	There were no actual consequences from the event.
6.2.1. Maximum potential consequences:	The maximum potential consequences for an event associated with a shutdown power reactor are Levels 5–7.
6.2.2. Identification of number of safety layers:	For this particular event, a very long time was available before any significant consequences such as core degradation or significant radiation exposures could occur. This available time allows implementation of a wide range of measures to correct the situation and can therefore be considered as a highly reliable safety layer as mentioned in Section 6.2.2.4.
6.2.3. Assessment of the basic rating:	The basic rating of the event is Below Scale/Level 0.
6.2.4. Additional factors:	The inappropriate maintenance took the reactor outside the OL&C, so the rating was increased to Level 1.
Overall rating:	Level 1.

If the decay heat had not been very low, the available time would have been much shorter, and it could not have been considered as a high integrity layer. In such a case, the effective safety layers are the following:

- Procedures and actions by operating personnel to restore the power supply to Division 2 of the Nuclear Safety Protection system;
- $-\operatorname{Procedures}$ and actions by operating personnel to restore the RHR cooling with alternative systems.

The number of remaining layers being two, the event would have then been rated at Level 2. It would not have been increased to Level 3, as one further failure would not have led to an accident (see section 6.2.4).

Example 44. Loss of shutdown cooling due to increase in coolant pressure — Level 2

Event description

The design is identical to that in Example 41, but the steam generators were open for work and therefore unavailable. The safety provisions are illustrated in Fig. 2. The event occurred some time after the reactor had been shut down when a rise in coolant pressure caused the RHR isolation valves to close. Alarms in the control room notified the operating personnel of the valve closure and, having reduced the pressure, the valves were re-opened. Temperatures did not rise above the limits in OL&C. Decay heat was sufficiently low that it would have taken five hours to reach the operational limits.

Rating explanation

Criteria	Explanation
2. and 3. Actual consequences:	There were no actual consequences from the event.
6.2.1. Maximum potential consequences:	The maximum potential consequences for an event associated with a shutdown power reactor are Levels 5–7.
6.2.2. Identification of number of safety layers:	The safety provisions are illustrated in Fig. 2. There are two hardware safety layers and a software safety layer in series, and there are at least 5 h to carry out the required actions. Because of the long time available, the operating procedure and actions by operating personnel can be regarded as more reliable than a single safety layer. The limiting aspect of the safety provisions is now the two hardware layers.
6.2.3. Assessment of the basic rating:	Based on Table 11, the existence of two hardware layers means that the event should be rated at Level 2.
Overall rating:	Level 2.

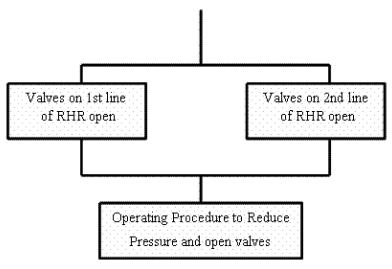


FIG. 2. Illustration of safety layers for Examples 44 and 46.

Example 45. Loss of shutdown cooling due to spurious operation of pressure sensors — Level 3

Event description

The design is the same as in Example 42, but the event occurred soon after shutdown. Shutdown cooling was being provided by circulation of coolant through an RHR heat exchanger via a single suction pipe with two isolation valves. The primary circuit was closed. In the event of closure of the isolating valves, the coolant temperature will rise but will take approximately one hour to reach unacceptable temperatures. The valves are operable from the control room. Steam generators are open for work and therefore unavailable. Safety injection is not available, HPSI pumps are separate from the charging pumps and relief valves are available to control primary circuit pressure.

The event occurred when spurious operation of pressure sensors caused the isolation valves to close. Alarms in the control room notified the operating personnel of the valve closure and, having checked that the pressure rise was a spurious signal, the valves were re-opened. Temperatures did not rise above the limits in OL&C.

Rating explanation

Criteria	Explanation
2. and 3. Actual consequences:	There were no actual consequences from the event.
6.2.1. Maximum potential consequences:	The maximum potential consequences for an event associated with a shutdown power reactor are Level 5–7.
6.2.2. Identification of number of safety layers:	The only safety layer is cooling of the primary coolant through the single RHR suction pipe. Again, it is necessary to consider both the hardware and procedural aspects of the safety layer. Consider first the actions required in order to restore cooling. The operating personnel must ensure that the pressure signal was spurious, and that if the rise in coolant temperature has caused a subsequent rise in pressure, the pressure needs to be reduced. A procedure for re-instating RHR after closure of the valves did exist. The operation can be carried out in the time available but not with a large margin. From the hardware viewpoint, failure of either valve to re-open will result in the unavailability of the safety layer. Also, there is certainly not sufficient time to carry out any repairs should the valves fail to open. For these reasons, the single layer is not regarded as a highly reliable safety layer, even though it was the only layer provided by design. The need to be able to open both of the isolating valves in order to restore supplies clearly limits the reliability of the safety layer.
6.2.3. Assessment of the basic rating:	There is only a single safety layer available and therefore based on Table 11, the rating is Level 3.
Overall rating:	Level 3.

Example 46. Loss of shutdown cooling due to increase in coolant pressure — Level 3

Event description

The plant design is the same as in Example 44, but the event occurred soon after shutdown when a rise in coolant pressure caused the isolating valves to close. The safety provisions are illustrated in Fig. 2.

Rating explanation

Criteria	Explanation
2. and 3. Actual consequences:	There were no actual consequences from the event.
6.2.1. Maximum potential consequences:	The maximum potential consequences for an event associated with a shutdown power reactor are Levels 5–7.
6.2.2. Identification of number of safety layers:	There now appear to be two safety layers as far as hardware is concerned. However, both still rely on the operating personnel to re-open the valves. The reliability of the safety provisions is limited by the need for action by operating personnel. Given the complexity of the operation and the limited time available, it is considered that there is only one effective safety layer (i.e. an operating procedure requiring pressure reduction and re-opening of the isolation valve).
6.2.3. Assessment of the basic rating:	Based on Table 11, Level 3 is appropriate.
Overall rating:	Level 3.

6.4.2. Events at facilities other than power reactors

Example 47. Pressurization of the void above the liquid level in a fuel element dissolver vessel — Below Scale/Level 0

Event description

The detection of a small pressurization of the space above the liquid level in a reprocessing facility dissolver resulted in the automatic shutting down of the process. The dissolver heating system was switched off and cooling water applied. The nitric acid feed to the vessel was stopped and the dissolution reaction suppressed by the addition of water to the vessel contents. No release of airborne contamination to the plant operating area or the environment occurred.

Subsequent investigations indicated that the pressurization was due to an abnormal release of vapour and an increased rate of nitrous vapour production as a result of a short-term enhanced rate of dissolution of the fuel.

Rating explanation

Criteria	Explanation
2. and 3. Actual consequences:	There were no actual consequences from the event.
6.2.1. Maximum potential consequences:	The maximum potential consequences for an event associated with a reprocessing facility are Levels 5–7.
6.2.2. Identification of number of safety layers:	Because of the deviation in the process conditions, the process was automatically shut down. All shutdown steps proceeded normally. No safety layers failed.
6.2.3. Assessment of the basic rating:	Based on point (1) of Section 6.2.3.1, the rating is Below Scale/Level 0 .
6.2.4. Additional factors:	There are no reasons to uprate the event.
Overall rating:	Below scale/Level 0.

Example 48. Loss of cooling at a small research reactor — Below Scale/Level 0

Event description

The event occurred at a $100~\rm kW$ research reactor with a large cooling pool and a heat exchanger/purification system as shown in Fig. 3. In the event of loss of cooling, any heating of the water will be extremely slow.

The event occurred when the pipework downstream of the pump failed, and coolant was pumped out to the bottom of the suction pipe. The pump then failed due to cavitation.

Criteria	Explanation
2. and 3. Actual consequences:	There were no actual consequences from the event.
6.2.1. Maximum potential consequences:	There are two safety functions to be considered. One is the cooling of the fuel, and the other is the shielding to prevent high worker doses. For both safety functions, due to the low inventory, the maximum potential consequences cannot exceed Level 4, and therefore the maximum under defence in depth is Level 2.
6.2.2. Identification of number of safety layers:	Considering the cooling function, by design there are three safety layers. One is the heat exchanger system, another is the large volume of water in the pool, and the third is the ability to cool the fuel in air. The suction side has been deliberately designed so as to ensure a large volume of water remains in the pool should the pipe fail. Furthermore it is clear that the main safety layer is the volume of water. This can therefore be considered as a high integrity safety layer for the following reasons:
	 The heat input is small compared to the volume of the water such that any temperature rise will be extremely slow. It should take many days for the water level to decrease significantly. Any reduction in water level would be readily detected by the operating personnel, and the water level could be simply topped up via a number of routes. The safety justification for the facility recognizes this as the key safety layer and demonstrates its integrity. The suction pipe to the heat exchanger was carefully designed to ensure that adequate water remained.
6.2.3. Assessment of the basic rating:	The basic rating is considered to be zero because there are two safety layers remaining, and one is of high integrity. Considering the shielding safety function, there is only one safety layer remaining, but it is of high integrity as the level of water remaining at the bottom of the suction pipe provides adequate shielding.
6.2.4. Additional factors:	There are no reasons to uprate the event.
Overall rating:	Below Scale/Level 0.

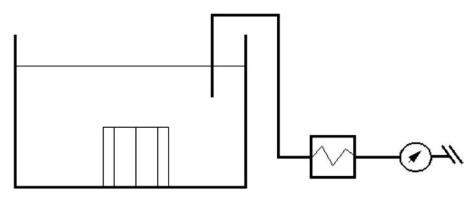


FIG. 3. Diagram of cooling system for Example 48.

Example 49. High radiation levels at a nuclear recycling facility — Below Scale/Level 0

Event description

Operating personnel and a radiation protection technician were undertaking a sampling operation at a facility storing highly radioactive liquid. Specific instructions and equipment were provided for the task, and the individuals concerned had been suitably trained and briefed. In order for the operation to proceed, other personnel were excluded from a large, clearly identified and barred area around the actual work area.

During the operation, an equipment fault led to a small quantity of the highly radioactive liquid being directed to an unshielded pipe, causing high levels of radiation in the surrounding areas.

All personnel were equipped with personal alarming dosimeters and when these alarmed, together with several installed detection systems in the area, the people immediately evacuated the area.

Subsequent assessment showed that the most exposed person was subjected to a dose rate of 350 mSv/h and received an effective dose of 350 μ Sv.

Rating explanation

Criteria	Explanation
2. and 3. Actual consequences:	The sampling operation was being carried out in an area where there were specific access controls and safety provisions due to the potential for high activity. Therefore the Level 2 dose rate criteria applicable "within an operating area" do not apply (See Section 3.2, which defines operating areas as "areas where worker access is allowed without specific permits. It excludes areas where specific controls are required (beyond the general need for a personal dosimeter and/or coveralls) due to the level of contamination or radiation."
6.2.1. Maximum potential consequences:	The maximum potential consequences for this activity were exposures greater than ten times the statutory annual limit (i.e. Level 3).
6.2.2. Identification of number of safety layers:	In considering the number of independent safety layers, it is necessary to consider the indications (detectors and alarms) and the response by operating personnel separately. There were four independent safety layers of indications and alarms present. These are:
	 Electronic personal dosimeters. It was confirmed that these were in <i>full</i> working order and operated appropriately. Installed gamma detectors and alarms. These were in <i>full</i> working order and alarmed during the event. Installed airborne activity alarms. These respond to high gamma radiation, and alarms from them require the prompt evacuation of personnel in the area. Presence of a radiation protection technician with a radiation detector. The primary purpose of the technician was to monitor the radiation levels during the sampling operation and advise accordingly. This was not required since the operating personnel were already evacuating.
	Each of these required the operating personnel to respond appropriately to the alarm or verbal advice. It was confirmed that the operating personnel were regularly trained and had no experience of poor response. There was more than one person and an additional radiation protection technician, and in view of the specific nature of the activity and the training and briefing required, it is judged that they can be considered as at least three independent safety layers. The likelihood of all the individuals ignoring all the alarms is vanishingly small.
6.2.3. Assessment of the basic rating:	Using Table 11, there being three safety layers, the basic rating is Below Scale/Level 0.
6.2.4. Additional factors:	There are no reasons to uprate the event.
Overall rating:	Below Scale/Level 0.

Example 50. Worker received cumulative whole body dose above dose limit — Level 1

Event description

The whole body dose received by a facility manager from operations at the end of December was higher than authorized or expected but below the dose constraint. As a result, while the dose from those operations was low, it made his cumulative whole body dose exceed the annual dose limit.

Rating explanation

Criteria	Explanation
2. and 3. Actual consequences:	The dose level from the actual event was below the value given in Section 2 for actual consequences (i.e. less than the dose constraint).
6.2.1. Maximum potential consequences:	The maximum potential consequences for an event associated with a worker dose are rated at Level 4.
6.2.2. Identification of number of safety layers:	The basic rating is Below Scale/Level 0 as there was no degradation of the safety layers provided to prevent significant doses to workers.
6.2.3. Assessment of the basic rating:	Based on Table 11, the rating is Below Scale/Level 0.
6.2.4. Additional factors:	Since the annual limit of the cumulative whole body dose was exceeded, the event should be rated at Level 1(Section 6.2.4.3).
Overall rating:	Level 1.

Example 51. Failure of criticality control — Level 1

Event description

A routine check of compliance with the operating rules in a fuel fabrication facility showed that six samples of fuel pellets had been incorrectly packaged. In addition to the permitted packaging, each sample had been placed in a plastic container. The additional plastic container contained the requirement that 'no hydrogenous material in addition to the permitted wrapping' had to be

introduced to the store. However, this requirement was not clearly specified for this fuel store. Subsequent investigation showed that the criticality clearance certificate was difficult to interpret, and the related criticality assessment was inadequate to allow full understanding of the safety requirements.

Rating explanation

Criteria	Explanation
2. and 3. Actual consequences:	There were no actual consequences from the event.
6.2.1. Maximum potential consequences:	The maximum potential consequences of a criticality in the fuel store would be rated at Level 4.
6.2.2. Identification of number	Remaining safety layers related to flooding were:
of safety layers:	 Several controls in place to prevent flooding (assumed in the safety case); Safety justification that flooding would not lead to criticality
	Remaining safety layers related to other materials were:
	 Clear procedures, training and labelling to prevent the addition of hydrogenous material Inspections to detect deviations from assumptions made in the safety case.
6.2.3. Assessment of the basic rating:	There are two safety layers remaining, and the basic rating from Table 11 is Level 1.
6.2.4. Additional factors:	Level 1 would also be an appropriate rating because:
	 The operations were outside OL&C. The safety culture failed to ensure adequate assessments and documentation.
	It is not considered appropriate to uprate the event to the maximum under defence in depth because several failures were still required before an accident would have occurred (see Section 6.2.4, item (3)).
Overall rating:	Level 1.

Example 52. Prolonged loss of ventilation at a fuel fabrication facility — Level 1

Event description

Following a loss of normal and emergency ventilation and non-compliance with procedures, the operating personnel worked for over an hour without dynamic containment.

The ventilation performs a dual role. Firstly, it directs radioactivity that might be released in a closed room to the controlled release and filtration circuits, and secondly, it creates a slight negative pressure gradient in such a closed room in order to avoid the transfer of radioactivity into other areas. This form of containment is called "dynamic containment".

The event started with the loss of electrical power supply to the normal ventilation system. The emergency ventilation system, which should have taken over, did not start up. Subsequent investigation indicated that the breakdown of the normal ventilation system and the failure of the emergency ventilation system to come into operation were linked to the presence of a common mode between the electrical power supplies to these ventilation systems. The alarm was signalled in the guard post, but the information reached neither the supervisory staff nor the operating personnel.

The operating personnel were only informed that the alarm had been triggered one hour after a new shift had started.

The results of measurements of atmospheric contamination taken at all the work stations being monitored did not provide any evidence of an increase in atmospheric contamination.

Rating explanation

Criteria	Explanation
2. and 3. Actual consequences:	There were no actual consequences from the event.
6.2.1. Maximum potential consequences:	The ventilation system is designed to cascade air flows from areas of low contamination to areas of successively higher or potentially higher contamination. Had there been a coincident event (such as a fire) leading to pressurization, some radioactivity which should otherwise have been discharged through a filtration system would be discharged to the plant operating area and then to the atmosphere without the same degree of filtration. The maximum potential consequence would be Level 4 based on the potential release to atmosphere.
6.2.2. Identification of number of safety layers:	Remaining independent safety provisions, not including ultimate emergency procedures, were:
	 Automatic firefighting systems; The building structure that provided both containment and decontamination to reduce exposures to less than 0.1 mSv.
6.2.3. Assessment of the basic rating:	There were at least two effective safety layers, and the basic rating from Table 11 is Level 1.
6.2.4. Additional factors:	Although the procedures were violated (work continued without ventilation) and there were common cause issues with the electrical supplies, it is not considered appropriate to update the event to the maximum under defence in depth because several failures (a fire, failure of the firefighting systems, problems with containment) were still required before an accident would have occurred (see Section 6.2.4 item (3)).
Overall rating:	Level 1.

Example 53. Failure of a shield door interlocking system — Level 2

Event description

The event occurred when a container of highly radioactive vitrified waste was moved into a cell while the shield doors to the cell were open following a maintenance operation. The opening of the doors was controlled by a key exchange system, installed interlocks based on gamma detectors and programmable logic controllers. The original design of the cell access system was modified twice during the commissioning period, in an attempt to improve it. All of these systems failed to prevent the transfer of highly radioactive material into the cell while the shield doors were open.

Entry of personnel to this area is controlled by a permit that requires each person to wear a personal alarming dosimeter.

Personnel who might have been present in the cell or adjacent areas could have received a serious radiation exposure if they had failed to respond to either the container movement or their personal alarming dosimeter sounding a warning. In the event, the operating personnel quickly observed the problem and closed the shield doors. No one received any additional exposure.

The facility design concerning access to the cells had been modified during commissioning, and the consequences of these changes had been inadequately considered.

In particular:

- The commissioning of the interlock key exchange system for the cell shield doors had failed to show that the system was inadequate.
- A programmable logic control system had not been programmed and commissioned correctly.
- The modifications were poorly assessed and controlled because their safety significance was not classified correctly.
- Designers and commissioning staff did not communicate properly.

A permit to work authorization had been closed, indicating that the facility had been returned to its normal state, but in fact it had not.

The temporary plant modification proposal (TPMP) system was too frequently used in this facility and inadequately controlled, and the full PMP system in use required improvement.

Training and supervision of active cell entries was inadequate.

Criteria	Explanation
2. and 3. Actual consequences:	There were no actual consequences from the event.
6.2.1. Maximum potential consequences:	The maximum potential consequences for such practices are rated at Level 4 (fatal radiation dose).
6.2.2. Identification of number of safety layers:	Despite the failure of a number of safety layers, there was one remaining safety layer, namely the permit to work authorization procedure for entry to the cells, requiring the use of personal alarm dosimeters.
6.2.3. Assessment of the basic rating:	Based on Table 11, the maximum rating under defence in depth of Level 2 is appropriate.
6.2.4. Additional factors:	The rating cannot be updated beyond the maximum defence in depth rating.
Overall rating:	Level 2.

Example 54. Power excursion at research reactor during fuel loading — Level 2

Event description

A power excursion, which resulted in a reactor trip on overpower, occurred at a research reactor during a refuelling operation. The reactor is a small pool type research reactor. Following replacement of a shim safety rod control assembly, the fuel assemblies were being returned to the core. After loading the fifth fuel assembly, the shim safety rods were withdrawn to check that the reactor was not critical. The rods were then driven to the 85% withdrawn position instead of the required 40% (safeguard position). On insertion of the 6th fuel assembly, a blue glow was seen and the reactor tripped on overpower. The neutron flux trip system had been bypassed to avoid spurious trips, while moving irradiated fuel into position for loading into the core and the bypass had not been turned off. The power transient maximum was estimated to be about 300% of full power. Procedures related to refuelling are being reviewed and revised.

Criteria	Explanation
2. and 3. Actual consequences:	There were no actual consequences from the event.
6.2.1. Maximum potential consequences.	It had been shown that the maximum potential rating for this reactor would not exceed Level 4.
6.2.2. Identification of number of safety layers.	The one barrier preventing a significant release was the overpower trip. Details of that protection are not provided, but unless it can be shown that there are two or more redundant trains of protection that remain effective under the prevailing operating conditions, it should be assumed that there was only one safety layer preventing a significant release.
6.2.3. Assessment of the basic rating.	The rating from Table 11 is Level 2.
6.2.4. Additional factors.	The rating cannot be updated beyond the maximum defence in depth rating.
Overall rating:	Level 2.

Example 55. Near criticality at a nuclear recycling facility — Level 2

Event description

At a plutonium recycling facility, a pipe carrying hot plutonium nitrate developed a leak, and over a period of about 24 h, a total of 31 kg leaked into the cell housing the pipe. The leak was identified at the daily visual inspection. The hot plutonium nitrate ran over the outer surfaces of a hot plutonium evaporator and dripped onto the sloping stainless steel clad floor beneath. As the liquid ran over the various surfaces, it evaporated and deposited the plutonium in a crystalline form on the lowest part of the pipe and on the floor beneath, forming structures like a "stalactite" and "stalagmite". The leak rate was such that the material failed to reach the detection sump as a liquid and was only identified through surveillance tours. The cell was subsequently decontaminated, the pipeline and evaporator replaced and the facility brought back into use.

The quantity of plutonium present on both the pipe and the floor did not exceed the minimum critical mass for the concentration of the material being

handled at the time, but had the event taken place when more concentrated material was being handled, then the critical mass may have been exceeded.

Rating explanation

The event needs to be considered in two parts: First, with respect to releases from the facility; and second, with respect to doses to workers.

Possible release from the facility:

Criteria	Explanation
2. and 3. Actual consequences:	There were no actual consequences from the event.
6.2.1. Maximum potential consequences.	Dispersion of all the material accumulated in the cell could result in an environmental release equivalent to Level 5.
6.2.2. Identification of number of safety layers.	There are at least two safety layers available to prevent such a release:
	 The concrete structure of the cell containing the plutonium, which would not have failed from the energy that would have been generated, had the material gone critical; and The remaining building structure together with the ventilation abatement system, which itself consists of primary and secondary ventilation systems.
6.2.3. Assessment of the basic rating.	A basic rating of Level 2 is appropriate from Table 11.
6.2.4. Additional factors.	There are no additional factors that would justify an increase in the basic rating.
Overall rating:	Level 2.

Possible worker doses:

Criteria	Explanation
2. and 3. Actual consequences:	There were no actual consequences from the event.
6.2.1. Maximum potential consequences:	The maximum potential consequence would be rated at Level 4 (fatal radiation exposure).
6.2.2. Identification of number of safety layers:	There were no remaining safety layers to protect against a criticality.
6.2.3. Assessment of the basic rating:	Based on Table 11, the rating is Level 2.
6.2.4. Additional factors:	The rating cannot be uprated beyond the maximum defence in depth rating.
Overall rating:	Level 2.

7. RATING PROCEDURE

The flowcharts provided in the following pages (Figs 4–10) briefly describe INES rating procedure for rating any event associated with radiation sources and the transport, storage and use of radioactive material.

The flow charts are intended to show the logical route to be followed to assess the safety significance of any event. It provides an overview for those new to rating events and a summary of the procedure to those familiar with the INES User's Manual. Explanatory notes and tables are added to the flowcharts as needed; however the flowcharts should not be used in isolation from the detailed guidance provided in this manual. The IAEA has also developed a web tool based on the flow charts to support training on the use of INES rating methodology.

In addition to the flowcharts, two tables of examples (Tables 12 and 13) are provided to illustrate how some actual events are rated.

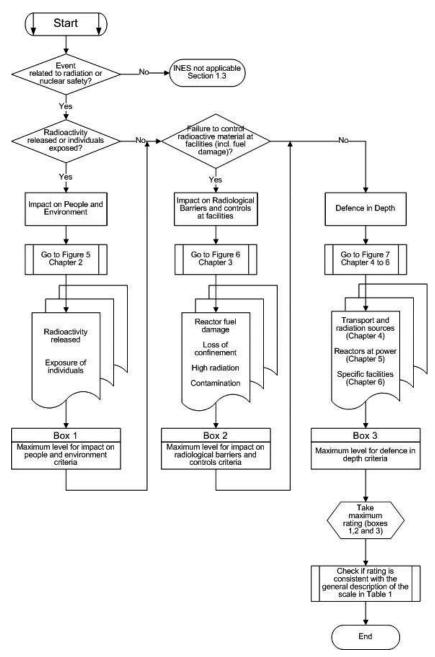
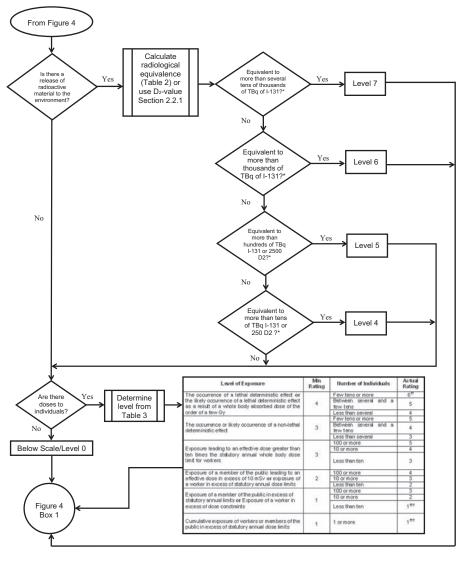


FIG. 4. General INES rating procedure.



^{*}These criteria relate to accidents where early estimates of the size of release can only be approximate. For this reason, it is inappropriate to use precise numerical values in the definitions of the levels. However, in order to help ensure consistent interpretation of these criteria internationally, it is suggested that the boundaries between the levels are about 5000 and 50,000TBq I-131.

† It is also necessary to consider whether a higher rating is appropriate based on assessing the doses to people within the facility using

FIG. 5. Procedure for rating the impact on people and the environment.

Table 3.

[&]quot;It Level 6 is not considered credible for any event involving radiation sources.

"It As explained in section 2.4, the Level 1 definitions are based pm defence-in-depth criteria explained in Chapters 4 to 6, but they are included here for completeness.

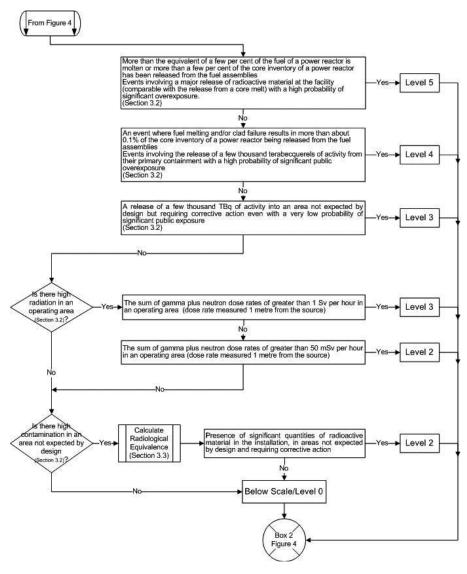


FIG. 6. Procedure for rating the impact on radiological barriers and controls at facilities.

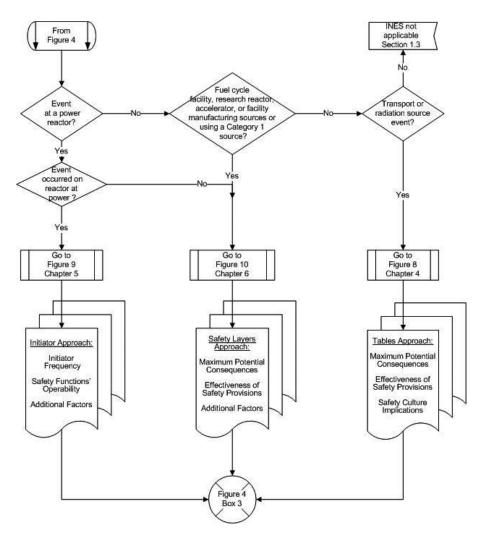
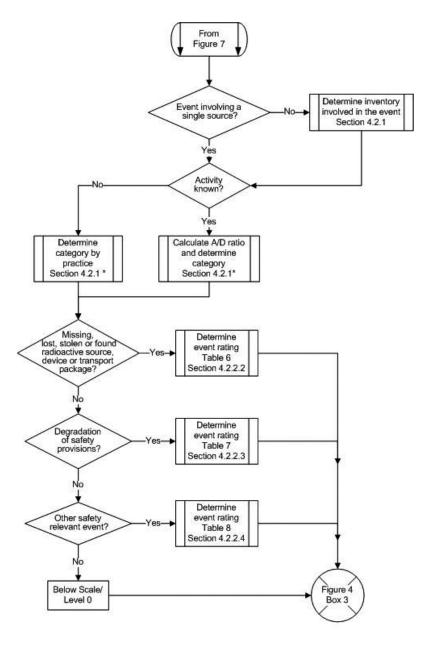
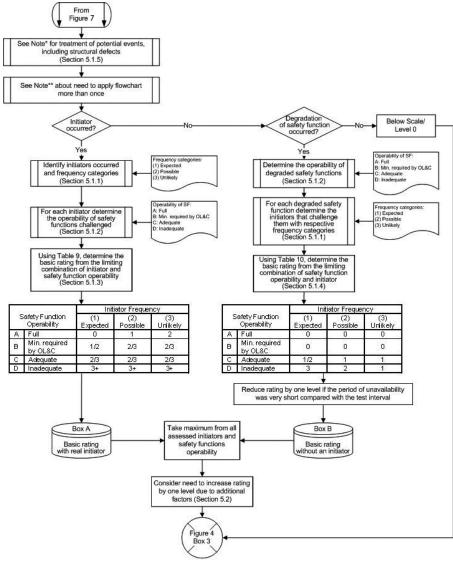


FIG. 7. General procedure for rating impact on defence in depth.



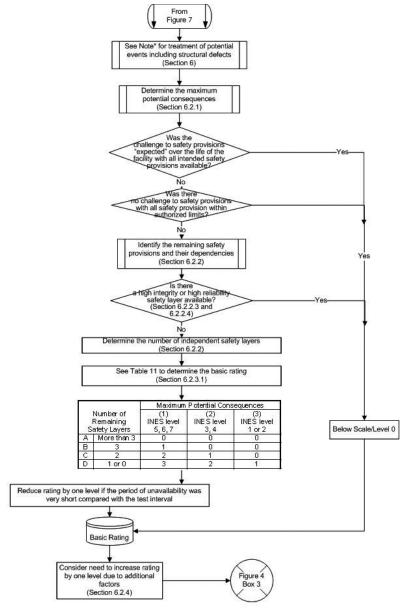
* - Please see also Appendices III and IV

FIG. 8. Procedure for rating the impact on defence in depth for transport and radiation source events.



^{* -} For a potential event, assume that the potential event has actually occurred and evaluate the rating of the potential event using this flowchart. Then reduce the rating, depending on the likelihood that the potential event could have occurred. See section 5.1.5
** - Events can be a combination of initiators and degradation of safety functions. Therefore it may be necessary to go through this flowchart several times to identify the initiator and safety function pairing that gives the highest rating. See section 5.1

FIG. 9. Procedure for rating the impact on defence in depth for reactors at power.



*For a potential event, assume that the potential event has actually occurred and evaluate the rating of the potential event using this flowchart. Then reduce the rating, depending on the likelihood that the failure could have occurred. See section 6.2.3.2

FIG. 10. Procedure for rating the impact on defence in depth for fuel cycle facilities, research reactors, accelerators, or facilities with Category 1 sources, and reactors not at power.

TABLE 12. EXAMPLES ILLUSTRATING INES CRITERIA FOR RATING EVENTS AT NUCLEAR FACILITIES

	People and environment	Radiological barriers and controls	Defence in depth
Major accident Level 7	Chernobyl, 1986. Widespread health and environmental effects. External release of a significant fraction of reactor core inventory.		
Serious accident Level 6	Kyshtym, Russia, 1957. Significant release of radioactive material to the environment from explosion of a high active waste tank.		
Accident with wider consequences Level 5	Windscale Pile, UK, 1957. Release of radioactive material to the environment following a fire in a reactor core.	Three Mile Island, USA, 1979. Severe damage to the reactor core.	
Accident with local consequences Level 4	Tokaimura, Japan, 1999. Fatal exposures of workers following a criticality event at a nuclear facility.	Saint Laurent des Eaux, France, 1980. Melting of one channel of fuel in the reactor with no release outside the site.	
Serious incident Level 3	No examples available	Sellafield, UK, 2005. Release of large quantity of radioactive material contained within the installation.	Vandellos, Spain, 1989. Near accident caused by fire, resulting in loss of safety systems at the nuclear power station.
Incident Level 2	Atucha, Argentina, 2005. Overexposure of a worker at a power reactor exceeding the annual limit.	Cadarache, France, 1993. Spread of contamination to an area not expected by design	Forsmark. Sweden. 2006. Degraded safety functions with additional factors for common cause failure in emergency power supply system at nuclear power plant.
Anomaly Level 1			Breach of operating limits at a nuclear facility.

TABLE 13. EXAMPLES ILLUSTRATING INES FOR RATING EVENTS INVOLVING RADIATION SOURCES AND TRANSPORT

	People and environment	Defence in depth
Major accident Level 7 Serious accident		
Accident with wider consequences Level 5	Goiânia, Brazil, 1987. Four people died and six received doses of a few Gy from an abandoned and ruptured highly radioactive Cs-137 source.	
Accident with local consequences Level 4	Fleurus, Belgium, 2006. Severe health effects for a worker at a commercial irradiation facility as a result of high doses of radiation.	
Serious incident Level 3	Yanango, Peru, 1999. Incident with a radiography source, resulting in severe radiation burns.	Ikitelli, Turkey, 1999. Loss of a highly radioactive Co-60 source.
Incident Level 2	USA, 2005. Overexposure of a radiographer exceeding the annual limit for radiation workers.	France, 1995. Failure of access control systems at accelerator facility.
Anomaly Level 1		Theft of a moisture density gauge.

Appendix I

CALCULATION OF RADIOLOGICAL EQUIVALENCE

I.1. INTRODUCTION

This Appendix shows calculations for multiplying factors that can be applied to the activity released of a specified radionuclide to give an activity that may be compared with those given for ¹³¹I. In this analysis, values of inhalation coefficients have been taken from the BSS [14], while the dose factors for ground deposition have been taken from IAEA-TECDOC-1162 [15]. Both publications are in the process of being updated, but such updates are unlikely to have a large impact on the one significant figure radiological equivalence numbers given in Table 14.

While other parts of this manual makes use of D values to compare the relative significance of different isotopes, this appendix uses another approach. This is because the D value calculations are specifically based on scenarios that are only appropriate for the handling and transport of radioactive sources. The radiological equivalence factors calculated here use assumptions based on scenarios more appropriate to accidents at facilities.

I.2. METHOD

The scenarios and methodology are summarized below.

For airborne releases of activity, the following two components were added:

- Effective dose to adult members of the public, D_{inh} , from inhalation of unit airborne concentration [14], with a breathing rate of $3.3 \times 10^{-4} \, \text{m}^3 \cdot \text{s}^{-1}$; and
- Effective dose to adults from ground deposition of radionuclides, integrated over 50 years, including consideration of resuspension, weathering and ground roughness [15]. Ground deposition is related to airborne concentration using deposition velocities (V_g) of 10^{-2} m·s⁻¹ for elemental iodine and 1.5×10^{-3} m·s⁻¹ for other materials. The integrated dose over 50 years, from unit ground deposition of each radionuclide is used (D_{end} (Sv per Bq·m⁻²)).

Ingestion doses are not included in this calculation as the food intervention levels will prevent any significant doses to individuals affected by the accident.

The total dose (D_{tot}) resulting from an activity release Q and time-integrated, ground-level airborne radionuclide concentration of X ($Bq \cdot s \cdot m^{-3}$ per Bq released) is:

$$D_{tot} = Q.X. (D_{inh} \cdot breathing rate + V_{g} \cdot D_{gnd})$$

For each radionuclide, the relative radiological equivalence to ^{131}I was calculated as the ratios of $D_{tot}/(Q.X)$.

Facility contamination considers only the inhalation pathway, and the inhalation coefficients are for workers.

I.3. BASIC DATA

The inhalation coefficients for the calculations were taken from the BSS [14], apart from U_{nat} , which is not listed in that document. Values for U_{nat} were calculated by summing the contributions from ^{238}U , ^{235}U , ^{234}U and their main decay products, using the ratios ^{234}U (48.9%), ^{235}U (2.2%) and ^{238}U (48.9%). Where a radionuclide has a number of lung absorption rates, the maximum value of the inhalation coefficient was used except for uranium where all of them are provided.

The 50 year integrated doses from ground deposition were taken from IAEA-TECDOC-1162 [15].

I.4. RESULTS

The multiplying factors applicable to both facility contamination and atmospheric releases are obtained by dividing the value for each radionuclide by that for ¹³¹I. These are given in Table 14 and 15. Table 16. lists the results as they should be used in INES (i.e. rounded to one significant figure).

TABLE 14. FACTORS FOR FACILITY CONTAMINATION (INHALATION ONLY)

Nuclide	Inhalation coefficient Sv per Bq [14] (workers)	Ratio to ¹³¹ I
Am-241	2.70E-05	2454.5
Co-60	1.70E-08	1.5
Cs-134	9.60E-09	0.9
Cs-137	6.70E-09	0.6
H-3	1.80E-11	0.002
I-131	1.10E-08	1.0
Ir-192	4.90E-09	0.4
Mn-54	1.20E-09	0.1
Mo-99	5.60E-10	0.05
P-32	2.90E-09	0.3
Pu-239	3.2E-05	2909.1
Ru-106	3.50E-08	3.2
Sr-90	7.70E-08	7.0
Te-132	3.00E-09	0.3
U-235(S) ^a	6.10E-06	554.5
U-235(M) ^a	1.80E-06	163.6
U-235(F) ^a	6.00E-07	54.5
U-238 (S) ^a	5.70E-06	518.2
U-238(M) ^a	1.60E-06	145.5
U-238 (F)	5.80E-07	52.7
U_{nat}	6.25E-06	567.9

 $^{^{\}rm a}$ Lung absorption types: S—slow, M—medium, F—fast. If unsure, use the most conservative value.

TABLE 15. ATMOSPHERIC RELEASE: DOSE FROM GROUND DEPOSITION AND INHALATION

	Dose factor for 50-year dose from ground deposition [15]	50-year ground deposition dose	Dose factor for inhalation [14] (public)	Inhalation dose	Total dose	Ratio to ¹³¹ I
Nuclide	Sv per Bq·m ⁻²	Sv per Bq·s·m ⁻³	Sv per Bq	Sv per Bq·s·m ⁻³	Sv per Bq·s·m ⁻³	
Am-241	6.40E-06	1.01E-08	9.60E-05	3.17E-08	4.17E-08	8100
Co-60	1.70E-07	2.55E-10	3.10E-08	1.02E-11	2.65E-10	51
Cs-134	5.10E-09	7.65E-11	2.00E-08	6.60E-12	1.43E-11	2.8
Cs-137	1.30E-07	1.95E-10	3.90E-08	1.29E-11	2.08E-10	40
H-3	0.00E+00	0.00E+00	2.60E-10	8.58E-14	8.58E-14	0.020
I-131	2.70E-10	2.70E-12	7.40E-09	2.44E-12	5.14E-12	1.0
Ir-192	4.40E-09	6.60E-09	6.60E-09	2.18E-12	8.78E-12	1.7
Mn-54	1.40E-08	2.10E-11	1.50E-09	4.95E-13	2.15E-11	4.2
Mo-99	6.10E-11	9.15E-14	9.90E-10	3.27E-13	4.18E-13	0.08
P-32	6.80E-12	1.02E-14	3.40E-09	1.12E-12	1.13E-12	0.22
Pu-239	8.50E-06	1.28E-08	1.20E-04	3.96E-08	5.24E-08	10 000
Ru-106	4.80E-09	7.20E-12	6.60E-08	2.18E-11	2.90E-11	5.6
Sr-90	2.10E-08	3.15E-11	1.60E-07	5.28E-11	8.43E-11	16
Te-132	6.90E-10	1.04E-12	2.00E-09	6.60E-13	1.70E-12	0.33
U-235(S) ^a	1.50E-06	2.25E-09	8.50E-06	2.81E-09	5.06E-09	980
U-235(M) ^a	1.50E-06	2.25E-09	3.10E-06	1.02E-09	3.27E-09	640
U-235(F) ^a	1.50E-06	2.25E-09	5.20E-07	1.72E-10	2.42E-09	470
U-238(S) ^a	1.40E-06	2.10E-09	8.00E-06	2.64E-09	4.74E-09	920
U-238(M) ^a	1.40E-06	2.10E-09	2.90E-06	9.57E-10	3.06E-09	590
U-238(F) ^a	1.40E-06	2.10E-09	5.00E-07	1.65E-10	2.27E-09	440
U_{nat}	1.80E-06	2.70E-09	1.04E-05	3.42E-09	6.12E-09	1200
Noble gases						Negligible (effectively 0)

 $^{^{\}rm a}$ Lung absorption types: S—slow, M—medium, F—fast. If unsure, use the most conservative value.

TABLE 16. RADIOLOGICAL EQUIVALENCES

	Multiplication	on factors ^a
Nuclide	Facility contamination	Atmospheric release
Am-241	2000	8000
Co-60	2	50
Cs-134	0.9	17
Cs-137	0.6	40
H-3	0.002	0.02
I-131	1	1
Ir-192	0.4	2
Mn-54	0.1	4
Mo-99	0.05	0.08
P-32	0.3	0.2
Pu-239	3000	10 000
Ru-106	3	6
Sr-90	7	20
Te-132	0.3	0.3
U-235(S) ^b	600	1000
U-235(M) ^b	200	600
U-235(F) ^b	50	500
U-238 (S) ^b	500	900
U-238(M) ^b	100	600
U-238 (F) ^b	50	400
U_{nat}	600	1000

 $[\]begin{array}{ll} ^a & \text{Multiplication factors are rounded to one significant figure.} \\ ^b & \text{Lung absorption types: } S-\text{slow}, M-\text{medium}, F-\text{fast. If unsure, use the most conservative} \end{array}$ value.

Appendix II

THRESHOLD LEVELS FOR DETERMINISTIC EFFECTS

The criteria related to deterministic effects in Section 2.3.1 are intended to relate to observable deterministic effects. However, if it is not known at the time of rating whether a deterministic effect will actually occur, the data in this appendix can be used to determine a rating based on dose.

II.1. FATAL DETERMINISTIC EFFECTS

Based on Ref. [10], the likelihood of acute death from radiation, with medical treatment, is provided in Table 17 for a range of exposures.

II.2. OTHER DETERMINISTIC EFFECTS

In the evaluation of external exposure, threshold levels are expressed in terms of RBE-weighted absorbed dose, and are given in Table 18. For internal exposure, threshold levels are expressed in terms of committed RBE-weighted absorbed dose and are given in Table 19. RBEs are provided in Table 20. All tables are simplified from the IAEA EPR-D-values 2006 [5].

TABLE 17. LIKELIHOOD OF FATAL DETERMINISTIC EFFECTS FROM OVEREXPOSURE

0.5	d of acute death from radiation medical treatment (%)
	0
1	0
1.5	< 5
2	< 5
3	15–30
6	50
10	90

TABLE 18. THRESHOLD LEVELS OF RBE-WEIGHTED DOSE FROM EXTERNAL EXPOSURE

Exposure	Effect	Organ or tissue	Threshold level value (Gy)
Local exposure from an adjacent source	Necrosis of soft tissue	Soft tissue ^a	25
Contact exposure from surface contamination	Moist desquamation	Derma or skin	10 ^c
Total body exposure from a distant source or immersion	(Footnote b)	Torso	1 ^b

^a Soft tissue over an area of 100 cm² and to a depth of about 0.5 cm below the body surface.

b The value is the minimum threshold dose for developing any severe deterministic effect from uniform irradiation of the whole body. The threshold level of 1 Gy was selected because it is the lower bound of the threshold levels for onset of severe deterministic effects in the red bone marrow, thyroid, lens of the eye and reproductive organs, as shown in Table I–3 of IAEA-TECDOC-1432 [8].

^c Exposure at this level to at least 100 cm² of the skin is assumed to be required to result in severe deterministic health effects. The dose is to skin structures at a depth of 40 mg/cm² (or 0.4 mm) under the surface.

TABLE 19. THRESHOLD LEVELS OF COMMITTED RBE-WEIGHTED DOSE FROM INTERNAL EXPOSURE

Evenogues		Touget engen	Threshold level	
Exposure Effect Target organ or tissue		Value (Gy)	Commitment period (Footnote d)	
Inhalation and ingestion	Haematopoietic syndrome	Red marrow ^{a,b}	0.2 ^c 2 ^d	30
Inhalation	Pneumonitis	Alveolar-interstitial region or respiratory tract	30	30
Inhalation and ingestion	Gastrointestinal syndrome	Colon	20	30
Inhalation and ingestion	Hypothyroidism	Thyroid	2 ^e	365 ^f

^a For cases of supportive medical care.

Radionuclides with $Z \ge 90$ compared with $Z \le 89$ have different biokinetic processes, hence different dynamics of dose formation in red marrow due to internal exposure. Therefore, radionuclides have been divided into two groups to avoid the over-conservatism in evaluating the risk of the health effect concerned.

^c For radionuclides with $Z \ge 90$.

d For radionuclides with $Z \le 89$.

^e The value from Appendix A of Ref. [9] was used.

f Considering the biological and physical half-life of the radionuclides that result in significant thyroid dose (isotopes of I and Te), these dose factors were in fact for a commitment period of much less than 365 days; however, the commitment period of 365 days is assigned to this reference level.

TABLE 20. RBEs USED FOR SEVERE DETERMINISTIC HEALTH EFFECTS

Health effect	Critical organ	Exposure ^a	RBE
	D - 4	External γ	1
He amost an election arm durante	Red	External n ⁰	3
Haematopoietic syndrome ^b	morrow.	Internal β , γ	1
	marrow	Internal α	2
Pneumonitis	Luna	Internal β , γ	1
Fileumonitus	Lung	Internal α	7
		Internal β , γ	1
GI syndrome	Colon	Internal α	0°
		External n ⁰	3
Moist desquamation	Skin ^d	External β , γ	1
A out a radiation thurs iditis	Thuroid	Intake of some iodine isotopes ^e	0.2
Acute radiation thyroiditis	Thyroid	Other thyroid seekers	1
Necrosis	Soft tissue ^f	External β , γ	1

^a External β , γ exposure includes the dose from bremsstrahlung produced within the source materials

^b For cases with supportive medical treatment.

^c For alpha-emitters uniformly distributed in the contents of the colon, it is assumed that irradiation of the walls of the intestine is negligible.

^d For a skin area of 100 cm², which is considered life threatening [9], the skin dose should be calculated for a depth of 0.4 mm, as recommended in Ref. [10], para. (305), (306), and (310), in Ref. [11] and Section 3.4.1 in Ref. [12].

^e Uniform irradiation of the critical tissue of the thyroid gland is assumed to be five times more likely to produce deterministic health effects than internal exposure to low energy beta-emitting isotopes of iodine such as ¹³¹I, ¹²⁹I, ¹²⁵I, ¹²⁴I and ¹²³I [9]. Thyroid seeking radionuclides have a heterogeneous distribution in thyroid tissues. Iodine-131 emits low energy beta particles, which leads to a reduced effectiveness of irradiation of critical thyroid tissues due to the dissipation of their energy in other tissues.

^f Tissue at a depth of 0.5 cm below the body surface over an area of more than 100 cm² results in severe deterministic effects [8, 13].

Appendix III

D VALUES FOR A RANGE OF ISOTOPES

Information is taken from the IAEA's Categorization of Radioactive Sources [1]. In that publication and its supporting reference [5], two types of D values are considered. The D values are a level of activity above which a source is considered to be 'dangerous' and has a significant potential to cause severe deterministic effects if not managed safely and securely.

The D_1 value is the activity of a radionuclide in a source that, if uncontrolled but not dispersed (i.e. it remains encapsulated), might result in an emergency that could reasonably be expected to cause severe deterministic health effects.

The D_2 value is "the activity of a radionuclide in a source that, if uncontrolled and dispersed, might result in an emergency that could reasonably be expected to cause severe deterministic health effects".

The recommended D values are then the most limiting of the D_1 and D_2 values.

To be consistent with this approach, two sets of D values are provided in this Appendix. For Section 2, where the criteria related to dispersed material, the D_2 values are used (Table 21). For Section 4, where the criteria relate to defence in depth, the overall D values should be used (Table 22).

III.1. D_2 VALUES FOR RADIONUCLIDES FOR USE WITH SECTION 2 CRITERIA

TABLE 21. D₂ VALUES FOR A RANGE OF ISOTOPES

	D_2
Radionuclide	(TBq)
Am-241	6.E-02
Am-241/Be	6.E-02
Au-198	3.E+01
Cd-109	3.E+01
Cf-252	1.E-02
Cm-244	5.E-02

TABLE 21. D_2 VALUES FOR A RANGE OF ISOTOPES (cont.)

	D_2
Radionuclide	(TBq)
Co-57	4.E+02
Co-60	3.E+01
Cs-137	2.E+01
Fe-55	8.E+02
Gd-153	8.E+01
Ge-68	2.E+01
H-3	2.E+03
I-125	2.E-01
I-131	2.E-01
Ir-192	2.E+01
Kr-85	2.E+03
Mo-99	2.E+01
Ni-63	6.E+01
P-32	2.E+01
Pd-103	1.E+02
Pm-147	4.E+01
Po-210	6.E-02
Pu-238	6.E-02
Pu-239/Be	6.E-02
Ra-226	7.E-02
Ru-106(Rh-106)	1.E+01
Se-75	2.E+02
Sr-90(Y-90)	1.E+00
Tc-99 ^m	7.E+02
Tl-204	2.E+01
Tm-170	2.E+01
Yb-169	3.E+01

III.2. D VALUES FOR RADIONUCLIDES FOR USE WITH SECTION 4 CRITERIA

TABLE 22. D VALUES FOR A RANGE OF ISOTOPES

D. F F.I.	D
Radionuclide	(TBq)
Am-241	6.E-02
Am-241/Be	6.E-02
Au-198	2.E-01
Cd-109	2.E+01
Cf-252	2.E-02
Cm-244	5.E-02
Co-57	7.E-01
Co-60	3.E-02
Cs-137	1.E-01
Fe-55	8.E+02
Gd-153	1.E+00
Ge-68	7.E-01
H-3	2.E+03
I-125	2.E-01
I-131	2.E-01
Ir-192	8.E-02
Kr-85	3.E+01
Mo-99	3.E-01
Ni-63	6.E+01
P-32	1.E+01
Pd-103	9.E+01
Pm-147	4.E+01
Po-210	6.E-02
Pu-238	6.E-02
Pu-239/Be	6.E-02

TABLE 22. D VALUES FOR A RANGE OF ISOTOPES (cont.)

De die weedide	D
Radionuclide	(TBq)
Ra-226	4.E-02
Ru-106(Rh-106)	3.E-01
Se-75	2.E-01
Sr-90(Y-90)	1.E+00
Tc-99 ^m	7.E-01
Tl-204	2.E+01
Tm-170	2.E+01
Yb-169	3.E-01

III.3. CALCULATION OF AGGREGATE VALUES

Where a number of radioactive sources or transport packages are relevant, an aggregate D value should be calculated. Based on the guidance in Categorization of Radioactive Sources [1] and Regulations for the Safe Transport of Radioactive Material [6], the aggregate value is calculated as:

$$1/D = \Sigma f_i/D_i$$

where D is the aggregate value of D, f_i is the fraction of isotope i, and D_i is the D value for isotope i, or

$$A/D = \Sigma A_i/D_i$$

where A is the total activity and A_i is the activity of the isotope.

Appendix IV

RADIOACTIVE SOURCE CATEGORIZATION BASED ON COMMON PRACTICE

Information taken from the IAEA's Categorization of Radioactive Sources [1].

TABLE 23. CATEGORIZATION OF COMMON PRACTICES

Category	Categorization of common practices	Typical isotopes
1	Radioisotope thermoelectric generators (RTGs)	Sr-90, Pu-238
	Irradiators	Co-60, Cs-137
	Teletherapy	Co-60, Cs-137
	Fixed, multi-beam teletherapy (gamma knife)	Co-60
2	Industrial gamma radiography	Co-60, Se-75, Ir-192, Yb-169, Tm-170
	High/medium dose rate brachytherapy	Co-60, Cs-137, Ir-192
3	Fixed industrial gauges: Level gauges Dredger gauges Conveyor gauges containing high activity radioactive sources	Co-60, Cs-137 Co-60, Cs-137 Cs-137, Cf-252
	Spinning pipe gauges Well logging gauges	Cs-137 Am-241/Be, Cs-137, Cf-252
4	Low dose rate brachytherapy (except eye plaques and permanent implant sources)	I-125, Cs-137, Ir-192, Au-198, Ra-226, Cf-252
	Thickness/fill-Level gauges	Kr-85, Sr-90, Cs-137, Am-241, Pm-147, Cm-244
	Portable gauges (e.g. moisture/density gauges)	Cs-137, Ra-226, Am-241/Be, Cf-252
	Bone densitometers	Cd-109, I-125, Gd-153, Am-241
	Static eliminators	Po-210, Am-241

TABLE 23. CATEGORIZATION OF COMMON PRACTICES (cont.)

Category	Categorization of common practices	Typical isotopes
5	Low dose rate brachytherapy eye plaques and permanent implant sources	Sr-90, Ru/Rh-106, Pd-103
	X ray fluorescence devices	Fe-55, Cd-109, Co-57
	Electron capture devices	Ni-63, H-3
	Mossbauer spectrometry	Co-57
	Positron emission tomography (PET) check sources	Ge-68

REFERENCES

- [1] INTERNATIONAL ATOMIC ENERGY AGENCY, Categorization of Radioactive Sources, IAEA Safety Standards Series No. RS-G-1.9, IAEA, Vienna (2005).
- [2] INTERNATIONAL ATOMIC ENERGY AGENCY, The International Nuclear Event Scale (INES) User's Manual, 2001 Edition, IAEA, Vienna (2001).
- [3] INTERNATIONAL ATOMIC ENERGY AGENCY, Rating of Transport and Radiation Source Events: Additional Guidance for the INES National Officers, Working Material, IAEA-INES WM 04/2006, IAEA, Vienna (2006).
- [4] INTERNATIONAL ATOMIC ENERGY AGENCY, Clarification for Fuel Damage Events, Working Material, IAEA-INES WM/03/2004, IAEA, Vienna (2004).
- [5] INTERNATIONAL ATOMIC ENERGY AGENCY, Dangerous Quantities of Radioactive Material (D-Values), Emergency Preparedness and Response, EPR-D-Values-2006, IAEA, Vienna (2006).
- [6] INTERNATIONAL ATOMIC ENERGY AGENCY, Regulations for the Safe Transport of Radioactive Material — 2005 Edition, IAEA Safety Standards Series No. TS-R-1, IAEA, Vienna (2005).
- [7] INTERNATIONAL NUCLEAR SAFETY ADVISORY GROUP, Safety Culture, Safety Series No. 75-INSAG-4, IAEA, Vienna (1992).
- [8] INTERNATIONAL ATOMIC ENERGY AGENCY, Development of an Extended Framework for Emergency Response Criteria: Interim Report for Comment, IAEA-TECDOC-1432, IAEA, Vienna (2006).
- [9] NUCLEAR REGULATORY COMMISSION, Health Effects Models for Nuclear Power Plant Accident Consequence Analysis, Low LET Radiation, Rep. NUREG/CR-4214, Rev.1, Part II SAND85-7185, NRC, Washington, DC (1989).
- [10] HOPEWELL, J.W., Biological Effects of Irradiation on Skin and Recommendation Dose Limits, Radiat. Prot. Dosimetry **39**, 1/3 (1991) 11–24.
- [11] INTERNATIONAL COMMISSION ON RADIOLOGICAL PROTECTION, The Biological Basis for Dose Limitation in the Skin, Publication 59, Ann ICRP 22, 2. Pergamon Press, Oxford (1991).
- [12] INTERNATIONAL COMMISSION ON RADIATION UNITS AND MEASUREMENTS, Dosimetry of External Beta Rays for Radiation Protection, ICRU Report 56, ICRU, Bethesda, MD (1996).
- [13] INTERNATIONAL ATOMIC ENERGY AGENCY, Diagnosis and Treatment of Radiation Injuries, Safety Reports Series No. 2, IAEA, Vienna (1998).

- [14] FOOD AND AGRICULTURE ORGANIZATION OF THE UNITED NATIONS, INTERNATIONAL ATOMIC ENERGY AGENCY, INTERNATIONAL LABOUR ORGANISATION, OECD NUCLEAR ENERGY AGENCY, PAN AMERICAN HEALTH ORGANIZATION, WORLD HEALTH ORGANIZATION, International Basic Safety Standards for Protection against Ionizing Radiation and for the Safety of Radiation Sources, Safety Series No. 115, IAEA, Vienna (1996).
- [15] INTERNATIONAL ATOMIC ENERGY AGENCY, Generic procedures for assessment and response during a radiological emergency, IAEA-TECDOC-1162, IAEA, Vienna (2000).
- [16] INTERNATIONAL ATOMIC ENERGY AGENCY, IAEA Safety Glossary: Terminology Used in Nuclear Safety and Radiation Protection (2007 Edition), IAEA, Vienna (2007).
- [17] INTERNATIONAL NUCLEAR SAFETY ADVISORY GROUP, Defence in Depth in Nuclear Safety, INSAG-10, IAEA, Vienna (1996).
- [18] INTERNATIONAL ATOMIC ENERGY AGENCY, Basic Safety Principles for Nuclear Power Plants, Safety Series No. 75-INSAG-3, IAEA, Vienna (1999).
- [19] INTERNATIONAL ATOMIC ENERGY AGENCY, Code of Conduct on the Safety and Security of Radioactive Sources, IAEA, Vienna, (2004).

Annex I

DEFENCE IN DEPTH

It has often been said that the safe operation of nuclear power plants is assured by maintaining three basic safety functions:

- (1) Reactivity control;
- (2) Cooling the fuel;
- (c) Confinement.

This can be generalized to apply to the safe operation of any activity involving the use of radioactive material by stating that safe operation is assured by maintaining three basic safety functions:

- (1) Controlling the reactivity or the process conditions;
- (2) Cooling the radioactive material;
- (3) Radiological control (e.g. confinement of radioactive material and shielding).

For some practices, not all of these safety functions are relevant (e.g. for industrial radiography, only the third function is relevant).

Each of the safety functions is assured by good design, well controlled operation and a range of systems and administrative controls. A defence in depth approach is generally applied to each of these aspects, and allowance is made for the possibility of equipment failure, human error and the occurrence of unplanned developments.

Defence in depth is thus a combination of conservative design, quality assurance, surveillance, mitigation measures and a general safety culture that strengthens each of the successive levels.

Defence in depth is fundamental to the design and operation of major nuclear and radiological facilities. IAEA Safety Series No. 75-INSAG-3 [I–1], Basic Safety Principles for Nuclear Power Plants, states:

"To compensate for potential human and mechanical failures, a defence in depth concept is implemented, centred on several levels of protection including successive barriers preventing the release of radioactive material to the environment. The concept includes protection of the barriers by averting damage to the plant and to the barriers themselves. It includes further measures to protect the public and the environment from harm in case these barriers are not fully effective."

Defence in depth can be considered in a number of different ways. For example, one can consider the number of barriers provided to prevent a release (e.g. fuel, clad, pressure vessel, containment). Equally, one can consider the number of systems that would have to fail before an accident could occur (e.g. loss of off-site power plus failure of all essential diesels). It is the latter approached that is adopted within INES rating procedure.

Within the safety justification for the facility, operational systems may be distinguished from safety provisions. If operational systems fail, then additional safety provisions will operate so as to maintain the safety function. Safety provisions can be either procedures, administrative controls or passive or active systems, which are usually provided in a redundant way, with their availability controlled by OL&C.

The frequency of challenge of the safety provisions is minimized by good design, operation, maintenance and surveillance. For example, the frequency of failure of the primary circuit of a reactor, or of key pipe work and vessels in a reprocessing plant, is minimized by such things as design margins, quality control, operational constraints and surveillance. Similarly, the frequency of reactor transients is minimized by operational procedures and control systems. Normal operational and control systems contribute to minimizing the frequency of challenges to safety provisions.

INSAG-10 [I–2] (written since the development of INES) provides much more detail on the implementation of defence in depth in design and operation, and Table I–1 shows how the concepts described in INSAG-10 are incorporated into INES assessment of defence in depth.

REFERENCES TO ANNEX I

- [I-1] INTERNATIONAL NUCLEAR SAFETY ADVISORY GROUP, Basic Safety Principles for Nuclear Power Plants, Safety Series No. 75-INSAG-3, IAEA, Vienna (1999).
- [I–2] INTERNATIONAL NUCLEAR SAFETY ADVISORY GROUP, Defence in Depth in Nuclear Safety, INSAG-10, IAEA, Vienna (1996).

TABLE I-1. DEFENCE IN DEPTH IN DESIGN AND OPERATION

Objective	Means of	Treatment within INES		
	implementation	For power reactors (Section 5)	For other facilities (Section 6)	
Prevention of abnormal operation and failures.	Conservative design and high quality in construction and operation.	Addressed by considering the likelihood of the initiator.	Each well designed system is considered as one or more safety layers.	
Control of abnormal operation and detection of failures.	Control, limiting and protection systems, and other surveillance features.	Control and surveillance features are addressed by considering the likelihood of the initiator. Protection systems are included as safety systems and hence addressed by considering the operability of the safety functions.		
Control of accidents within the design basis.	Engineered safety features and accident procedures.	Addressed by considering the operability of the safety functions.	Considered as one or more safety layers.	
Control of severe plant conditions, including prevention of accident progression and mitigation of the consequences of severe accidents.	Complementary measures and accident management.	Addressed by considering the operability of the safety functions.	Considered as one or more safety layers.	
Mitigation of radiological consequences of significant releases of radioactive materials.	Off-site emergency response.	Not considered as part of defence in depth. These actions affect the actual consequences as considered in the earlier sections of the INES User's Manual.	Not considered as part of defence in depth. These actions affect the actual consequences as considered in the earlier sections of the INES User's Manual.	

Annex II

EXAMPLES OF INITIATORS AND THEIR FREQUENCY

Each reactor has its own list and classification of initiators as part of its safety justification. This Appendix gives some typical examples of design basis initiators that have been used in the past for power reactors, categorized into 'Expected', 'Possible', 'Unlikely'.

II-1. PRESSURIZED WATER REACTORS (PWR AND WWER)

II-1.1. Category 1 'Expected'

- Reactor trip;
- Inadvertent chemical shim dilution;
- Loss of main feedwater flow;
- Reactor coolant system depressurisation by inadvertent operation of an active component(e.g. a safety or relief valve);
- Inadvertent reactor coolant system depressurisation by normal or auxiliary pressurizer spray cooldown;
- Power conversion system leakage that would not prevent a controlled reactor shutdown and cooldown;
- Steam generator tube leakage in excess of plant technical specifications but less than the equivalent of a full tube rupture;
- Reactor coolant system leakage that would not prevent a controlled reactor shutdown and cooldown;
- Loss of off-site AC power, including consideration of voltage and frequency disturbances;
- Operation with a fuel assembly in any misoriented or misplaced position;
- Inadvertent withdrawal of any single control assembly during refuelling;
- Minor fuel handling incident;
- Complete loss or interruption of forced reactor coolant flow, excluding reactor coolant pump locked rotor.

II-1.2. Category 2 'Possible'

- Small loss of coolant accident (LOCA):
- Full rupture of one steam generator tube;

- Drop of a spent fuel assembly involving only the dropped assembly;
- Leakage from spent fuel pool in excess of normal make-up capability;
- Blowdown of reactor coolant through multiple safety or relief valves.

II-1.3. Category 3 'Unlikely'

- Major LOCA, up to and including the largest justified pipe rupture in the reactor coolant pressure boundary;
- Single control rod ejection;
- Major power conversion system pipe rupture, up to and including the largest justified pipe rupture;
- Drop of a spent fuel assembly onto other spent fuel assemblies.

II-2. BOILING WATER REACTORS

II-2.1. Category 1 'Expected'

- Reactor trip;
- Inadvertent withdrawal of a control rod during reactor operation at power;
- Loss of main feedwater flow;
- Failure of reactor pressure control;
- Leakage from main steam system;
- Reactor coolant system leakage that would not prevent a controlled reactor shutdown and cooldown;
- Loss of off-site power AC, including consideration of voltage and frequency disturbances;
- Operation with a fuel assembly in any misoriented or misplaced position;
- Inadvertent withdrawal of any single control rod assembly during refuelling;
- Minor fuel handling incident;
- Loss of forced reactor coolant flow.

II-2.2. Category 2 'Possible'

- Small LOCA;
- Rupture of main steam piping;

- Drop of spent fuel assembly involving only the dropped assembly;
- Leakage from spent fuel pool in excess of normal make-up capability;
- Blowdown of reactor coolant through multiple safety or relief valves.

II-2.3. Category 3 'Unlikely'

- Major LOCA, up to and including the largest justified pipe rupture in the reactor coolant pressure boundary;
- Single control rod drop;
- Major rupture of main steam pipe;
- Drop of a spent fuel assembly onto the other spent fuel assemblies.

II-3. CANDU PRESSURIZED HEAVY WATER REACTORS

II-3.1. Category 1 'Expected'

- Reactor trip;
- Inadvertent chemical shim dilution;
- Loss of main feedwater flow;
- Loss of reactor coolant system pressure control (high or low) due to failure or inadvertent operation of an active component (e.g. feed, bleed or relief valve);
- Steam generator tube leakage in excess of plant operating specification but less than the equivalent of a full tube rupture;
- Reactor coolant system leakage that would not prevent a controlled reactor shutdown and cooldown;
- Power conversion system leakage that would not prevent a controlled reactor shutdown and cooldown;
- Loss of off-site power AC, including consideration of voltage and frequency disturbances;
- Operation with fuel bundle(s) in any misplaced position;
- Minor fuel handling incident;
- Reactor coolant pump(s) trip;
- Loss of main feedwater flow to one or more steam generators;
- Flow blockage in an individual channel (less than 70%);
- Loss of moderator cooling;
- Loss of computer control;
- Unplanned regional increase in reactivity.

II-3.2. Category 2 'Possible'

- Small LOCA (including pressure tube rupture);
- Full rupture of one steam generator tube;
- Blowdown of reactor coolant through multiple safety or relief valves;
- Damage to irradiated fuel or loss of cooling to fuelling machine containing irradiated fuel;
- Leakage from irradiated fuel bay in excess of normal make-up capability;
- Feedwater line break;
- Flow blockage in an individual channel (more than 70%);
- Moderator failure:
- Loss of end shield cooling;
- Shutdown cooling failure;
- Unplanned bulk increase in reactivity;
- Loss of service water (low pressure, high pressure service water or recirculated cooling water);
- Loss of instrument air:
- Loss of on-site electrical power (Class IV, III, II or I).

II-3.3. Category 3 'Unlikely'

- Major LOCA, up to and including the largest justified pipe rupture in the reactor coolant pressure boundary;
- Major power conversion system pipe rupture, up to and including the largest justified pipe rupture.

II-4. RBMK REACTORS (LWGR)

II-4.1. Category 1 'Expected'

- Reactor trip;
- Malfunction in the system of neutron control of reactor power;
- Loss of main feedwater flow;
- Reactor coolant system (primary circuit) depressurisation due to inadvertent operation of an active component (e.g. a safety or relief valve);
- Primary circuit leak not hindering normal reactor trip and cooldown

- Reduced coolant flow through a group of fuel channels and reactor protection system channels;
- Reduced helium mixture flow in the reactor graphite stacking;
- Loss of off-site AC power, including voltage and frequency disturbances
- Operation with a fuel assembly in any misoriented or misplaced position;
- Minor fuel handling incident;
- Depressurization of the fuel channel in the course of refuelling.

II-4.2. Category 2 'Possible'

- Small LOCA:
- Spent fuel assembly drop;
- Leakage from spent fuel pool in excess of normal make-up capability;
- Primary coolant leak through multiple safety or relief valves;
- Fuel channel or RPS channel rupture;
- Loss of water flow in any fuel channel;
- Loss of water flow in RPS cooling circuit;
- Total loss of helium mixture flow in the reactor graphite stacking;
- Emergency in the course of on-load refuelling machine operation;
- Total loss of auxiliary power;
- Unauthorized supply of cold water from emergency core cooling system (ECCS) into reactor.

II-4.3. Category 3 'Unlikely'

- Major LOCA, up to and including the largest justified pipe rupture in the reactor coolant pressure boundary;
- Main steam pipe break before the main steam isolation valve (MSIV), including the largest justified pipe rupture;
- Drop of a spent fuel assembly onto other spent fuel assemblies;
- Total loss of service water flow;
- Fuel assembly ejection from the fuel channel, including ejection from the fuel channel while in the refuelling machine.

II-5. GAS COOLED REACTORS

II-5.1. Category 1 'Expected'

- Reactor trip;
- Loss of main feedwater flow;
- Very small depressurization;
- Boiler tube leak;
- Loss of off-site AC power, including consideration of voltage and frequency disturbances;
- Inadvertent withdrawal of one or more control rods;
- Minor fuel handling incident;
- Some loss of interruption of forced reactor coolant flow.

II-5.2. Category 2 'Possible'

- Minor depressurization;
- Inadvertent withdrawal of a group of control rods;
- Full boiler tube rupture;
- Dropped fuel stringer (AGR only);
- Closure of circulator inlet guide vanes (IGVs) (AGR only);
- Gag closure faults (AGR only).

II-5.3. Category 3 'Unlikely'

- Major depressurization;
- Failure of steam pipework;
- Failure of feed pipework.

Annex III

LIST OF PARTICIPATING COUNTRIES AND ORGANIZATIONS

Argentina Iceland

Armenia India

Australia Iran, Islamic Republic of

Austria Ireland

Bangladesh Italy

Belarus Japan

Belgium Kazakhstan

Brazil Korea, Republic of

Bulgaria Kuwait
Canada Lebanon
Chile Lithuania

China Luxembourg

Congo, Democratic Republic of the Mexico

Costa Rica Montenegro
Croatia Netherlands

Czech Republic Norway
Denmark Pakistan

Egypt Peru

Finland Poland

France Portugal

Germany Romania

Greece Russian Federation

Guatemala Saudi Arabia

Hungary Slovakia

Slovenia Turkey

South Africa Ukraine

Spain United Kingdom

Sri Lanka United States of America

Sweden Vietnam

Switzerland The Former Yugoslav

Syrian Arab Republic Republic of Macedonia

INTERNATIONAL LIAISON

European Commission
European Atomic Forum (Foratom)
World Association of Nuclear Operators
World Nuclear Association

GLOSSARY

This section provides definitions for important words or phrases used in this manual. Many of them are taken from the Basic Safety Standards [14] and the IAEA Safety Glossary [16]. In many cases, more detailed explanation is provided within the manual.

absorbed dose. The fundamental dosimetric quantity D, defined as:

 $D = d\varepsilon/dm$

where $d\varepsilon$ is the mean energy imparted by ionizing radiation to matter in a volume element, and dm is the mass of matter in the volume element. The SI unit of absorbed dose is the joule per kilogram (J·kg⁻¹), termed the gray (Gy) [14].

accident. In the context of the reporting and analysis of events, an accident is an event that has led to significant consequences to people, the environment or the facility. Examples include lethal effects to individuals, large radioactivity release to the environment, reactor core melt. For communicating the significance of events to the public, INES rates events at one of seven levels and uses the term accident to describe events at Level 4 or above. Events of lesser significance are termed incidents.

Note: In safety analyses and the IAEA safety standards, the term 'accident' has been used much more generally to mean "Any unintended event, including operating errors, equipment failures or other mishaps, the consequences or potential consequences of which are not negligible from the point of view of protection or safety" [14]. Thus, events that would be considered accidents according to the safety standards definition may be accidents or 'incidents' in public communication and INES terminology. This more specific INES definition is used to aid public understanding of safety significance.

actual consequences. In this manual, this refers to consequences rated using these criteria for assessing the impact on people and the environment, as well as radiological barriers and controls at facilities. This is in contrast to events rated using the criteria for degradation of defence in depth, which covers those events with no actual consequences, but where the measures put in place to prevent or cope with accidents did not operate as intended.

- **additional factors.** Factors that can result in an increase in the basic event rating. Additional factors allow for those aspects of the event that may indicate a deeper degradation of the plant or the organizational arrangements of the facility. Factors considered are common cause failures, procedural inadequacies and safety culture deficiencies.
- **annual dose.** The dose due to external exposure in a year plus the committed dose from intakes of radionuclides in that year [16].
- **authorized facilities.** Facilities for which a specific form of authorization has been given. These include: nuclear facilities; irradiation installations; some mining and raw material processing facilities such as uranium mines; radioactive waste management facilities; and any other places where radioactive materials are produced, processed, used, handled, stored or disposed of or where radiation generators are installed on such a scale that consideration of protection and safety is required.
- **authorized limit.** A limit on a measurable quantity (including equipment operability) established or formally accepted by a regulatory body (sometimes these limits are established within what are called OL&C).
- **basic rating.** The rating prior to consideration of additional factors. It is based purely on the significance of actual equipment or administrative failures.
- **common cause failure.** Failure of two or more structures, systems or components due to a single specific event or cause [16].

For example, a design deficiency, a manufacturing deficiency, operation and maintenance errors, a natural phenomenon, a human induced event, saturation of signals, or an unintended cascading effect from any other operation or failure within the plant or from a change in ambient conditions.

confinement. Prevention or control of releases of radioactive material to the environment in operation or in accidents [16].

Note: Confinement is closely related in meaning to containment, but confinement is used to refer to the safety function of preventing the 'escape' of radioactive materials, whereas containment refers to the means for achieving that function.

containment. Methods or physical structures designed to prevent or control the release and the dispersion of radioactive materials [16].

defence in depth. A hierarchical deployment of different levels of diverse equipment and procedures to prevent the escalation of anticipated operational occurrences and to maintain the effectiveness of physical barriers placed between a radiation source or radioactive material and workers, members of the public or the environment [16].

See the introduction to Sections 4,5,6, Annex I and INSAG-10 [17] for further information.

deterministic effect. A health effect of radiation for which generally a threshold level of dose exists above which the severity of the effect is greater for a higher dose [14].

Note: The level of the threshold dose is characteristic of the particular health effect but may also depend, to a limited extent, on the exposed individual. Examples of deterministic effects include erythema and acute radiation syndrome (radiation sickness).

dose. A measure of the energy deposited by radiation in a target [16]. Whenever the word is used in specific definitions, it needs further detail such as absorbed dose, effective dose, whole body exposure, RBE weighted dose.

dose constraint. A prospective restriction on the individual dose delivered by a source, which serves as the upper bound on the dose in optimization of protection and safety for the source [16].

dose limit. The value of the effective dose or the equivalent dose to individuals from controlled practices that is required not to be exceeded [14]. There are a range of limits that all need to be considered, including whole body effective dose, doses to skin, doses to extremities and doses to lens of the eye.

effective dose. A measure of dose designed to reflect the amount of radiation detriment likely to result from the dose. Values of effective dose from any type(s) of radiation and mode(s) of exposure can be compared directly. It is defined as the summation of the tissue equivalent doses, each multiplied by the appropriate tissue weighting factor:

$$E = \sum_{\mathbf{T}} w_{\mathbf{T}} \cdot H_{\mathbf{T}}$$

where H_T is the equivalent dose in tissue T, and w_T is the tissue weighting factor for tissue T. From the definition of equivalent dose, it follows that:

$$E = \sum_{\mathbf{T}} w_{\mathbf{T}} {\cdot} \sum_{\mathbf{R}} w_{\mathbf{R}} {\cdot} D_{\mathbf{T},\mathbf{R}}$$

where w_R is the radiation weighting factor for radiation R and $D_{T,R}$ is the average absorbed dose in the organ or tissue T [14].

The unit of effective dose is the sievert (Sv), equal to 1 J/kg. The rem, equal to 0.01 Sv, is sometimes used as a unit of equivalent dose and effective dose.

equivalent dose. A measure of the dose to a tissue or organ designed to reflect the amount of harm caused. Values of equivalent dose to a specified tissue from any type(s) of radiation can be compared directly. It is defined as the quantity $H_{T,R}$, where:

$$H_{T,R} = w_R \cdot D_{T,R}$$

where $D_{T:R}$ is the absorbed dose delivered by radiation type R averaged over a tissue or organ T and w_R is the radiation weighting factor for radiation type R. When the radiation field is composed of different radiation types with different values of w_R the equivalent dose is:

$$H_{\rm T} = \sum_{\rm R} w_{\rm R} \cdot D_{\rm T,R}$$

The unit of equivalent dose is the sievert (Sv), equal to 1 J/kg. The rem, equal to 0.01 Sv, is sometimes used as a unit of equivalent dose and effective dose.

event. Any occurrence that requires a report to the regulator or the operator or a communication to the public.

exposure. The act or condition of being subject to irradiation [16].

Note: Exposure should not be used as a synonym for dose. Dose is a measure of the effects of exposure.

external exposure. Exposure to radiation from a source outside the body [16].

fissile material. 234 U, 235 U, 239 Pu, 241 Pu, or any combination of these radio-nuclides. Excepted from this definition are:

- (a) Natural uranium or depleted uranium that is unirradiated, and
- (b) Natural uranium or depleted uranium that has been irradiated in thermal reactors only [16].

high integrity safety layer. A high integrity safety layer has all of the following characteristics:

- (a) The safety layer is designed to cope with all relevant design basis faults and is explicitly or implicitly recognized in the plant safety justification as requiring a particularly high reliability or integrity.
- (b) The integrity of the safety layer is assured through appropriate monitoring or inspection such that any degradation of integrity is identified.
- (c) If any degradation of the layer is detected, there are clear means of coping with the event and of implementing corrective actions, either through pre-determined procedures or through long times being available to repair or mitigate the fault.

highly reliable safety layer. In some cases, the time available may be such that there are a whole range of potential safety layers that can be made available, and it has not been considered necessary in the safety justification to identify each of them in detail or to include in the procedure the detail of how to make each of them available. In such cases (provided there are a range of practicable measures that could be implemented), this long time available itself provides a highly reliable safety layer.

incident. In the context of the reporting and analysis of events, the word incident is used to describe events that are less severe than accidents. For communicating the significance of events to the public, INES rates events at one of seven levels and uses the term incident to describe events up to and including Level 3. Events of greater significance are termed accidents.

initiator. (**initiating event**). An initiator or initiating event is an event identified in the safety analysis that leads to a deviation from the normal operating state and challenges one or more safety functions.

- **internal exposure.** Exposure to radiation from a source within the body [16].
- **investigation level.** The value of a quantity such as *effective dose*, *intake* or *contamination* per unit area or volume at or above which an investigation is recommended to be conducted.
- **operability of a safety function.** The operability of a safety function can be: *full;* the minimum required by OL&C; adequate; or inadequate; depending upon the operability of the individual redundant and diverse safety systems and components.
- **operability of equipment.** Capability of performing the required function in the required manner.
- **operational limits and conditions.** A set of rules setting forth parameter limits, the functional capability and the performance levels of equipment and personnel approved by the regulatory body for safe operation of an authorized facility [16]. (In most countries, for nuclear power plants, these are included within Technical Specifications).
- **operating area.** Operating areas are areas where worker access is permitted without specific permits. It excludes areas where specific controls are required (beyond the general need for a personal dosimeter and/or coveralls) due to the level of contamination or radiation.
- **operating organization.** An organization applying for authorization or authorized to operate an authorized facility and responsible for its safety.

Note: In practice, for an authorized facility, the operating organization is normally also the licensee or registrant.

See also operator.

- **operating personnel.** Individual workers engaged in the operation of an authorized facility.
- **operator.** Any organization or person applying for authorization or authorized and/or responsible for nuclear, radiation, radioactive waste or transport safety when undertaking activities or in relation to any nuclear facilities or sources of ionizing radiation. This includes, inter alia, private individuals, governmental bodies, consignors or carriers, licensees, hospitals, self-employed persons [16].

Note: Operator includes either those who are directly in control of a facility or an activity during use of a source (such as radiographers or carriers) or, in the case of a source not under control (such as a lost or illicitly removed source or a reentering satellite), those who were responsible for the source before control over it was lost.

Note: Synonymous with operating organization.

orphan source. A radioactive source that is not under regulatory control, either because it has never been under regulatory control, or because it has been abandoned, lost, misplaced, stolen or otherwise transferred without proper authorization [19].

package. The packaging with its radioactive contents as presented for transport. There are several types of packages:

- (1) Excepted package;
- (2) Industrial package Type 1 (Type IP-1);
- (3) Industrial package Type 2 (Type IP-2);
- (4) Industrial package Type 3 (Type IP-3);
- (5) Type A package;
- (6) Type B(U) package;
- (7) Type B(M) package;
- (8) Type C package.

The detailed specifications and requirements for each package type are specified in the Transport Regulations [6].

practice. Any human activity that introduces additional sources of exposure or additional exposure pathways or extends exposure to additional people or modifies the network of exposure pathways from existing sources, so as to increase the exposure or the likelihood of exposure of people or the number of people exposed [14].

Note: Terms such as 'authorized practice', 'controlled practice' and 'regulated practice' are used to distinguish those practices that are subject to regulatory control from other activities that meet the definition of practice but do not need or are not amenable to control.

radiation generator. Device capable of generating radiation, such as X rays, neutrons, electrons or other charged particles, which may be used for scientific, industrial or medical purposes [14].

radiation source. A radiation generator, or a radioactive source or other radioactive material outside the nuclear fuel cycles of research and power reactors [16].

radioactive material. Material designated in national law or by a regulatory body as being subject to regulatory control because of its radioactivity.

radioactive source. Radioactive material that is permanently sealed in a capsule or closely bonded and in a solid form and which is not exempt from regulatory control. It also includes any radioactive material released if the radioactive source is leaking or broken, but does not include material encapsulated for disposal, or nuclear material within the nuclear fuel cycles of research and power reactors [19].

radiological. An adjective referring to both radiation and contamination, (surface and airborne).

radiological barriers. Physical barriers which contain radioactive material and/ or shield individuals from the radiation emanating from the material.

RBE weighted absorbed dose. A product of the absorbed dose in an organ or tissue and the RBE of the radiation imparting the dose:

$$\mathrm{AD}_{\mathrm{T}} = \sum_{\mathrm{R}} \mathrm{D}_{\mathrm{T}}^{\mathrm{R}} \times \mathrm{RBE}_{\mathrm{T}}^{\mathrm{R}};$$

where D_T^R is the organ dose from radiation R, in tissue T, and RBE_T^R is the relative biological effectiveness of radiation R, in producing a specific effect in a particular organ or tissue T. The unit of RBE-weighted absorbed dose is $J \cdot kg^{-1}$, termed the gray-equivalent (Gy-Eq).

The RBE weighted absorbed dose is intended to account for differences in biological effectiveness in producing deterministic health effects in organs or tissues of reference man due to the quality of the radiation [5].

safety case. A collection of arguments and evidence in support of the safety of a facility or activity.

- **safety culture.** The assembly of characteristics and attitudes in organizations and individuals which establishes that, as an overriding priority, protection and safety issues receive the attention warranted by their significance [14].
- **safety functions.** The three basic safety functions are: (a) controlling the reactivity or the process conditions; (b) cooling the radioactive material; (c) confining the radioactive material.
- safety layers. Passive systems, automatically or manually initiated safety systems, or administrative controls that are provided to ensure that the required safety functions are achieved [16]. A safety layer is to be considered as a safety provision that cannot be broken down into redundant parts. See Section 6.2.2 for a detailed definition of how the term is used in this particular document.
- **safety provisions.** Safety provisions can be either procedures, administrative controls, or passive or active systems, which are usually provided in a redundant way with their availability controlled by Operational Limits and Conditions.
- **safety systems.** Systems important to safety that are provided to ensure the safety functions.
- **source.** Anything that may cause radiation exposure such as by emitting ionizing radiation or by releasing radioactive substances or materials and can be treated as a single entity for protection and safety purposes [16].

For example, materials emitting radon are sources in the environment, a sterilization gamma irradiation unit is a source for the practice of radiation preservation of food, an X ray unit may be a source for the practice of radiodiagnosis; a nuclear power plant is part of the practice of generating electricity by nuclear fission, and may be regarded as a source (e.g. with respect to discharges to the environment) or as a collection of sources (e.g. for occupational radiation protection purposes).

stochastic effect. A radiation induced health effect, the probability of occurrence of which is greater for a higher radiation dose and the severity of which (if it occurs) is independent of dose [16].

Note: Stochastic effects generally occur without a threshold level of dose. Examples include various forms of cancer and leukaemia.

worker. Any person who works, whether full-time, part-time or temporarily, for an employer and who has recognized rights and duties in relation to occupational radiation protection. (A self-employed person is regarded as having the duties of both an employer and a worker.) [14]

LIST OF FIGURES

Figure 1.	Illustration of safety provisions for Example 41	123
Figure 2.	Illustration of safety layers for Examples 44 and 46	128
Figure 3.	Diagram of cooling system for Example 48	133
Figure 4.	General INES rating procedure	145
Figure 5.	Procedure for rating the impact on people	
	and the environment	146
Figure 6.	Procedure for rating the impact on radiological	
	barriers and controls at facilities	147
Figure 7.	General procedure for rating impact on defence in depth	148
Figure 8.	Procedure for rating the impact on defence in depth for	
	transport and radiation source events	149
Figure 9.	Procedure for rating the impact on defence in depth	
	for reactors at power	150
Figure 10.	Procedure for rating the impact on defence in depth	
	for fuel cycle facilities, research reactors, accelerators, or	
	facilities with Category 1 sources, and reactors	
	not at power	151

LIST OF TABLES

Table 1.	General criteria for rating events in INES	3
Table 2.	Radiological equivalence to ¹³¹ I for releases to	
	the atmosphere	16
Table 3.	Summary of rating based on doses to individuals	21
Table 4.	Radiological equivalence for facility contamination	35
Table 5.	Relationship between A/D ratio, source category,	
	maximum potential consequences and defence in	
	depth rating	44
Table 6.	Event rating for lost or found radioactive sources,	
	devices or transport packages	49
Table 7.	Event rating for events involving degradation of safety	
	provisions	50
Table 8.	Rating for other safety relevant events	54
Table 9.	Events with a real initiator	75
Table 10.	Events without a real initiator	78
Table 11.	Rating of events using the safety layers approach	111
Table 12.	Examples illustrating INES criteria for rating events	
	at nuclear facilities	152
Table 13.	Examples illustrating INES for rating events involving	
	radiation sources and transport	153
Table 14.	Factors for facility contamination (inhalation only)	156
Table 15.	Atmospheric release: Dose from ground	
	deposition and inhalation	157
Table 16.	Radiological equivalences	158
Table 17.	Likelihood of fatal deterministic effects	
	from overexposure	159
Table 18.	Threshold levels of RBE-weighted dose from	
	external exposure	160
Table 19.	Threshold levels of committed RBE-weighted dose	
	from internal exposure	161
Table 20.	RBEs used for severe deterministic health effects	162
Table 21.	D ₂ values for a range of isotopes	163
Table 22.	D values for a range of isotopes	165
Table 23.	Categorization of common practices	167

LIST OF EXAMPLES

Example 1.	Overexposure of an electrician at a hospital — Level 2	22
Example 2.	Overexposure of a radiographer – Level 2	23
Example 3.	Overexposure of an industrial radiographer — Level 3	24
Example 4.	Break up of an abandoned highly active source —	
	Level 5	25
Example 5.	Iodine-131 release from reactor — Level 5	26
Example 6.	Overheating of high level waste storage tank	
	in a reprocessing facility — Level 6	27
Example 7.	Major release of activity following criticality accident	
	and fire —Level 7	28
Example 8.	Event at a laboratory producing radioactive sources	
	- Below scale/Level 0	36
Example 9.	Fuel damage at a reactor — Below Scale/Level 0	37
Example 10.	Spillage of plutonium contaminated liquid onto	
	a laboratory floor — Level 2	37
Example 11.	Plutonium uptake at a reprocessing facility — Level 2	38
Example 12.	Evacuation near a nuclear facility — Level 4	39
Example 13.	Reactor core melt — Level 5	40
Example 14.	Detachment and recovery of an industrial radiography	
	source — Below scale/Level 0	55
Example 15.	Derailment of a train carrying spent fuel —	
	Below scale/Level 0	56
Example 16.	Package damaged by forklift — Below scale/Level 0	57
•	Stolen industrial radiography source — Level 1	58
Example 18.	Various radioactive sources found in scrap metal —	
	Level 1	59
Example 19.	Loss of a density gauge — Level 1	60
•	Radioactive source stolen during transport — Level 1	60
Example 21.	Spillage of radioactive material in a nuclear medicine	
	department — Level 1	61
Example 22.	Train collision with radioactive material packages	
	- Level 1	62
Example 23.	Supposedly empty shipping containers found	
	to contain nuclear material — Level 1	63
	Suspicious dose on film badge — Level 1	64
•	Melting of an orphan source — Level 2	66
•	Loss of a high activity radiotherapy source — Level 3	66
Example 27.	Reactor scram following the fall of control rods —	
	Below scale/Level 0	84

Example 28.	Level 1	85
Example 29.	Containment spray not available due to valves being	00
	left in the closed position — Level 1	86
Example 30.	Primary system water leak through a rupture	
	disk of the pressurizer discharge tank — Level 1	87
Example 31.	Fuel assembly drop during refuelling — Level 1	89
•	Incorrect calibration of regional overpower detectors —	
. r	Level 1	90
Example 33.	Failure of safety system train during routine testing —	
1	Level 1	91
Example 34.	Plant design for flooding events may not mitigate	
•	the consequences of piping system failures — Level 1	92
Example 35.	Two emergency diesel generators did not start	
-	following disconnection from the main grid supplies	
	- Level 2	93
Example 36.	Loss of forced gas circulation for between 15 and	
-	20 minutes — Level 2	95
Example 37.	Small primary circuit leak — Level 2	97
Example 38.	Partial blockage of the water intake during cold	
	weather — Level 3	98
Example 39.	Unit scram caused by grid disturbances due to tornado —	
	Level 3	100
Example 40.	Complete station blackout owing to a fire in the	
	turbine building — Level 3	101
Example 41.	Loss of shutdown cooling due to increase in coolant	
	pressure — Below scale/Level 0	123
Example 42.	Loss of shutdown cooling due to spurious operation	
	of pressure sensors — Below scale/Level 0	124
•	Complete loss of shutdown cooling — Level 1	125
Example 44.	Loss of shutdown cooling due to increase in coolant	
	pressure — Level 2	127
Example 45.	Loss of shutdown cooling due to spurious operation	
	of pressure sensors — Level 3	128
Example 46.	Loss of shutdown cooling due to increase in coolant	
_	pressure — Level 3	130
Example 47.	Pressurization of the void above the liquid level in a	
_	fuel element dissolver vessel — Below scale/Level 0	130
Example 48.	Loss of cooling at a small research reactor —	
	Below scale/Level 0	131

Example 49.	High radiation levels at a nuclear recycling facility —	
	Below scale/Level 0	133
Example 50.	Worker received cumulative whole body dose above	
	dose limit — Level 1	135
Example 51.	Failure of criticality control — Level 1	135
Example 52.	Prolonged loss of ventilation at a fuel fabrication	
	facility — Level 1	137
Example 53.	Failure of a shield door interlocking system — Level 2	139
Example 54.	Power excursion at research reactor during	
	fuel loading — Level 2	140
Example 55.	Near criticality at a nuclear recycling facility — Level 2	141

CONTRIBUTORS TO DRAFTING AND REVIEW

MEMBERS OF THE INES ADVISORY COMMITTEE (as of 30 June 2008)

Abe, K. Japan Nuclear Energy Safety Organization, Japan

Dos Santos, R. National Nuclear Energy Commission,

Instituto de Radioprotecao e Dosimetria, Brazil

Gauvain, J. OECD Nuclear Energy Agency

(OECD/NEA liaison)

Jones, C.G. Nuclear Regulatory Commission,

United States of America

Jouve, A. Autorité de Sûreté Nucléaire, France

Ramirez, M.L. Consejo de Seguridad Nuclear, Spain

Sharma, S.K. Department of Atomic Energy, India

Spiegelberg Planer, R. International Atomic Energy Agency

(IAEA INES Coordinator)

Stott, A.K. Eskom Holding Limited, South Africa

van Iddekinge, F. Ministry of Housing, Spatial Planning and

Environment, Netherlands

Vlahov, N. Nuclear Regulatory Agency, Bulgaria

Woodcock, C. Sellafield Ltd., United Kingdom

INES NATIONAL OFFICERS (as of 30 June 2008)

Agapov, A.M. Ministry of the Russian Federation for Atomic

Energy, Russian Federation

Al-Suleiman, K.M. King Abdulaziz City for Science and Technology,

Saudi Arabia

Ananenko, A. State Nuclear Regulatory Committee of Ukraine,

Ukraine

Assi, M. Lebanon Atomic Energy Commission, Lebanon

Basaez Pizarro, H. Comision Chilena de Energia Nuclear, Chile

Belamarić, N. State Office for Radiation Protection, Croatia

Bermudez Jimenez, L.A. Comision de Energia Atomica, Costa Rica

Breuskin, P. Ministry of Health, Luxembourg

Cao, S. China Atomic Energy Authority, China

Chande, S.K. Atomic Energy Regulatory Board, India

Ciurea-Ercau, C.M. National Commission for Nuclear Activities

Control, Romania

Coenen, S. Federal Agency for Nuclear Control, Belgium

Freire de Nave, D.Y. General Directorate of Nuclear Energy,

Guatemala

Glazunov, A. Ignalina Nuclear Power Plant, Lithuania

Gonzalez, V. Comision Nacional de Seguridad

Nuclear y Salvaguardias, Mexico

Grimaldi, G. Institute for Environmental Protection and

Research, Italy

Gulol, O. O. Turkish Atomic Energy Authority, Turkey

Guterres, R. Commissão Nuclear de Energia Nuclear, Brazil

Heilbron, P. Commissão Nuclear de Energia Nuclear, Brazil

Hofer, P. Federal Ministry of Agriculture, Forestry and

Water Management, Austria

Hornkjol, S. Norwegian Radiation Protection Authority,

Norway

Huang, F. Research Institute of Nuclear Power Operation,

China

Isasia González, R. Consejo de Seguridad Nuclear, Spain

Jones, R. Nuclear Safety Directorate, United Kingdom of

Great Britain and Northern Ireland

Jones, C.G. Nuclear Regulatory Commission,

United States of America

Jouve, A. Autorité de Sûreté Nucléaire, France

Jovanovic, S. University of Montenegro, Faculty of Sciences,

Montenegro

Kampmann, D. Emergency Management Agency, Denmark

Kim, S. Ministry of Science and Technology,

Republic of Korea

Koskiniemi, T. Radiation and Nuclear Safety Authority, Finland

Larsson, N. Swedish Radiation Safety Authority, Sweden

Lavalle Heilbron, P.F. Commissão Nuclear de Energia Nuclear, Brazil

Linhart, O. State Office for Nuclear Safety, Czech Republic

Linsenmaier, B. Swiss Federal Nuclear Safety Inspectorate,

Switzerland

Maltezos, A. Greek Atomic Energy Commission, Greece

Malu wa Kalenga Commissariat General a I'Energie Atomique,

Democratic Republic of the Congo

Mansoor, F. Pakistan Atomic Energy Commission, Pakistan

Maqua, M. Gesellschaft für Anlagen und Reaktorsicherheit,

Germany

Melkumyan, A. Armenian Nuclear Regulatory Authority, Armenia

Metke, E. Nuclear Regulatory Authority of the Slovak

Republic, Slovakia

Morishita, Y. Nuclear and Industrial Safety Agency, Japan

Mottl, V. Australian Radiation Protection and

Nuclear Safety Agency, Australia

Muller, A. National Nuclear Regulator, South Africa

Nemec, T. Slovenian Nuclear Safety Administration, Slovenia

Nhi Dien, N. Nuclear Research Institute, Vietnam

Nyisztor, D. Hungarian Atomic Energy Authority, Hungary

Oliveira Martins, J. Agência Portuguesa do Ambiente, Portugal

Palsson, S.E. Icelandic Radiation Protection Institute, Iceland

Perez, S. Autoridad Regulatoria Nuclear, Argentina

Pollard, D. Radiological Protection Institute of Ireland,

Ireland

Popov, B. Institute of Energy Problems of the

Academy of Sciences of Belarus, Belarus

Rahman, M. Bangladesh Atomic Energy Commission,

Bangladesh

Ramirez, R. Instituto Peruano de Energia Nuclear, Peru

Rashad, S. Atomic Energy Authority, Egypt

Ragheb, H. Canadian Nuclear Safety Commission, Canada

Rastkhah, N. Atomic Energy Organization of Iran,

Islamic Republic of Iran

Sharipov, M. Kazakhstan Atomic Energy Committee,

Kazakhstan

Silva. W.A.P. Atomic Energy Authority, Sri Lanka

Skarzewski, M. State Inspectorate for Radiation and

Nuclear Safety, Poland

Suman, H. Atomic Energy Commission,

Syrian Arab Republic

Suyama, K. Ministry of Education, Culture, Sports,

Science and Technology, Japan

Thielen, G. Gesellschaft für Anlagen und Reaktorsicherheit,

Germany

Valcic, I. State Office for Nuclear Safety, Croatia

van Iddekinge, F. Ministry for Housing, Spatial Planning and

Environment, Netherlands

Vinhas, L. Commissão Nacional de Energia Nuclear, Brazil

Vlahov, N. Nuclear Regulatory Agency, Bulgaria

Wild, V. Gesellschaft für Anlagen und Reaktorsicherheit,

Germany

Yousef, S. Ministry of Health, Kuwait

Zhang, F. China Atomic Energy Authority, China

Zhuk, Y. All-Russian Research Institute for Nuclear Power

Plant Operation, Russian Federation

INTERNATIONAL ORGANIZATIONS

O'Donovan, M. European Atomic Forum

Tallebois, C. European Atomic Forum

Welsh, G. World Association of Nuclear Operators

Baciu, F.
Buglova, E.
Czarwinski, R.
Dodd, B. (IAEA consultant)
Eklund, M.
Friedrich, V.
Mc Kenna, T.
Spiegelberg Planer, R.
Wangler, M.
Wheatley, J.

IAEA REVIEWERS

Technical Committee Meetings

Vienna, Austria: 1-4 July 2008

Consultants Meetings

Cape Town, South Africa: 9–13 October 2006 Vienna, Austria: 4–8 June 2007, 10–21 September 2007, 18–22 February 2008

Meetings of the INES Advisory Committee

Vienna, Austria: 19-23 March 2007, 17-20 March 2008

INES, the International Nuclear and Radiological Event Scale, was developed in 1990 by experts convened by the IAEA and the OECD Nuclear Energy Agency with the aim of communicating the safety significance of events. This edition of the INES User's Manual is designed to facilitate the task of those who are required to rate the safety significance of events using the scale. It includes additional guidance and clarifications, and provides examples and comments on the continued use of INES. With this new edition, it is anticipated that INES will be widely used by Member States and become the worldwide scale for putting into proper perspective the safety significance of any event associated with the transport, storage and use of radioactive material and radiation sources, whether or not the event occurs at a facility.