

Experimental Investigation of Strain Concentration Evaluation Based on the Stress Redistribution Locus Method

Nobuhiro ISOBE Nubuchika KAWASAKI Masanori ANDO Masayuki SUKEKAWA

Hitachi JAEA JAEA Hitachi-GE Nuclear Energy



© Hitachi, Ltd. 2009. All rights reserved.

Contents



- 1. Background
- 2. Strain concentration evaluation methods
- 3. Fatigue tests
- 4. Results and discussion
- 5. Summary

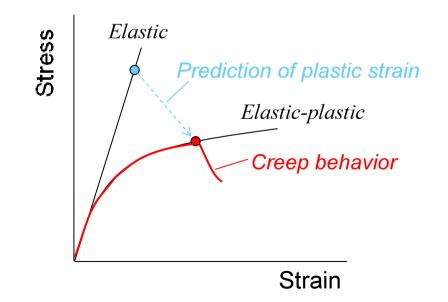


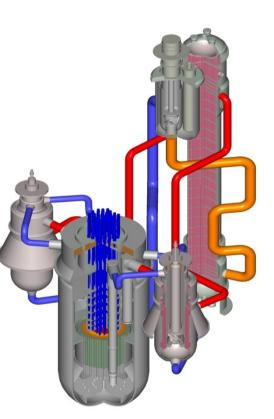
1. Background

Inelastic strain should be considered in the design of fast reactors because of high temperature operation.

Evaluation methods based on elastic analysis are used in the current codes and they include relatively large conservatisms.

To improve and rationalize high temperature design rule of fast reactors.







Neuber's rule

 $K_{\sigma} \cdot K_{\epsilon} = K_{t}^{2}$

the locus of stress redistribution from elastic to plastic state is a hyperbolic curve

Elastic follow-up

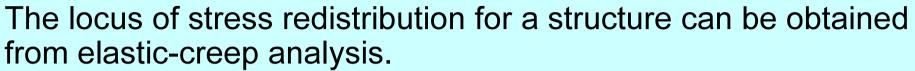
Inelastic strain concentration by the difference of stiffness between components is considered.

The locus is obtained by using the factor q as follows;

$$q = \frac{(\varepsilon - \varepsilon^e)E}{\sigma^e - \sigma} + 1$$

In the Japanese code, DDS; Neuber's rule - local strain, Elastic follow-up - nominal strain

Inspire the Nex



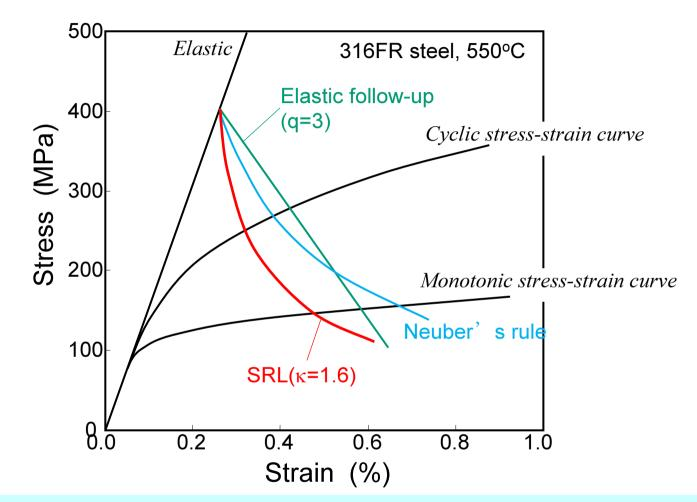
The effect of creep law and loading magnitude on loci is small and the locus mainly depends on the structure.

A master curve for this method has been proposed;

$$\widetilde{\varepsilon} = \frac{1}{\kappa} \left(\frac{1}{\widetilde{\sigma}} + (\kappa - 1) \widetilde{\sigma} \right) \qquad \widetilde{\varepsilon} = \frac{K_{\varepsilon}}{K_{t}} \qquad \widetilde{\sigma} = \frac{K_{\sigma}}{K_{t}}$$

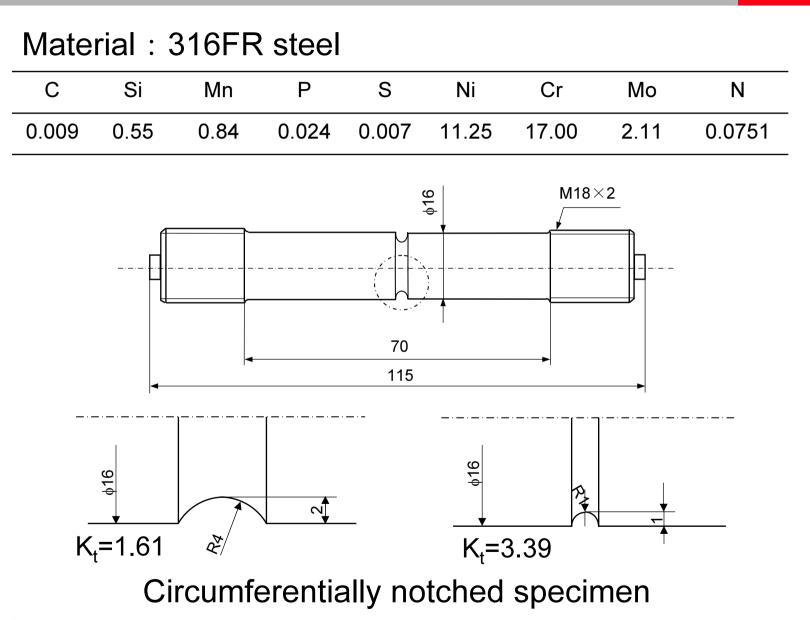
The master curve coincide with the Neuber's rule when κ =1. κ is usually 1.4-1.6.





The SRL method gives smaller strain than conventional methods.
The SRL method improves high temperature design methods if its validity has been verified.

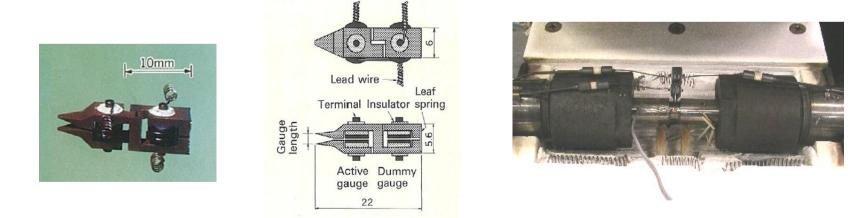




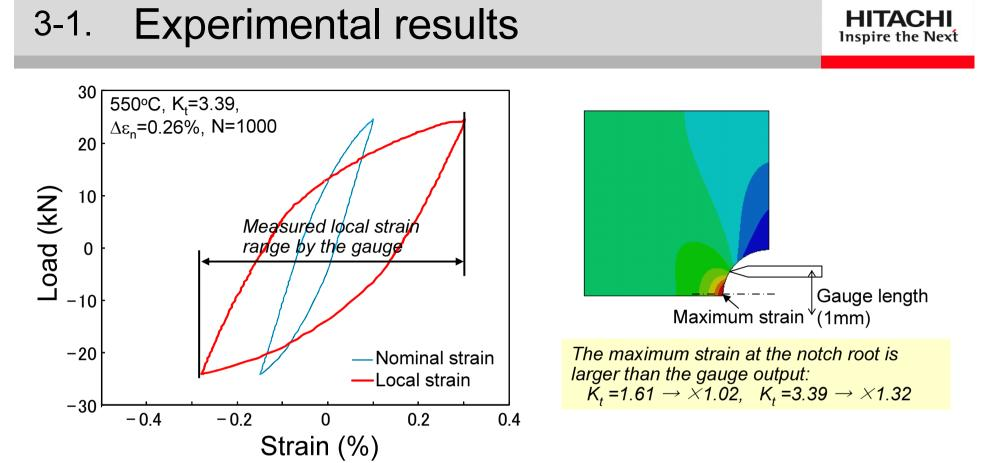


Temp.(°C)	Kt	Nominal strain range(%)			
Room temp.	1.61	0.4%			
	3.39	0.3%	│└│└│└│ │		
550	1.61	0.4%	Gauge length		
	3.39	0.26%	of nominal strain		

Local strain measurement



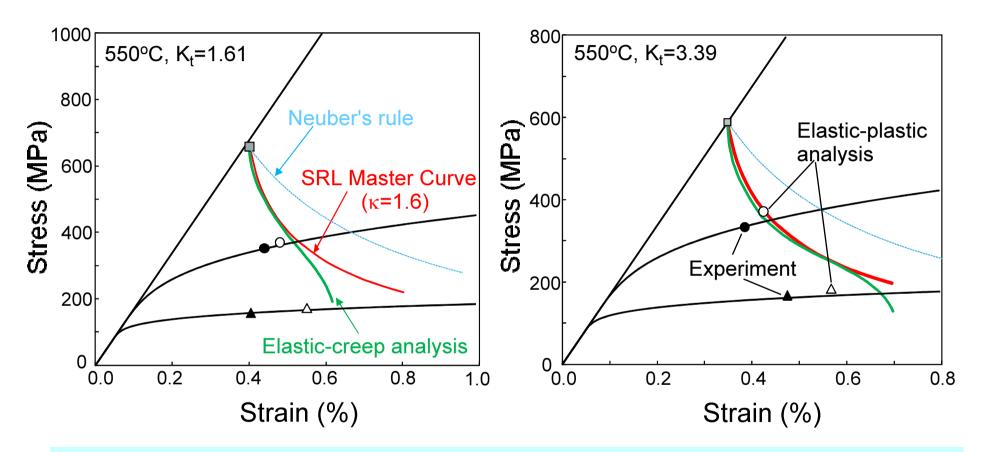
Capacitance type high temperature gage: Strain Pecker



Measured local strains were compared with prediction. The following methods are discussed;

- 1. The SRL master curve,
- 2. Stress redistribution locus by elastic-creep analysis,
- 3. Elastic-plastic analysis,
- 4. The Neuber's rule,
- 5. Strain range corresponding to failure life of each specimen.

3-2. Evaluation results of strain concentration



All the methods discussed in this study gives conservative prediction.
The SRL master curve, elastic-creep and elastic-plastic analysis give similar estimations except for the condition that a large plastic strain arises.

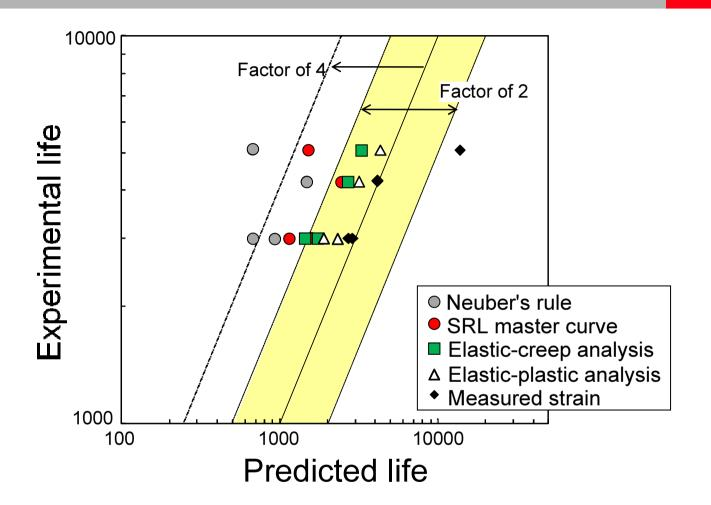
3-3. Evaluation results of strain concentration



Prediction	Stress-strain	Strain range (%)			
method	curve	RT, K _t =1.61	RT, K _t =3.39	550°C, K.=1 61	550°C, K _t =3.39
	Monotonic	1.56	1.70	> 2	1.60
SRL(k=1.6)	Cyclic	1.50		1.12	0.94
Elastic-creep	Monotonic	1.24	1.58	1.24	1.36
analysis	Cyclic	1.24		1.08	0.90
Elastic-plastic	Monotonic	1.14	1.46	1.10	1.12
analysis	Cyclic	1.14		0.96	0.85
Neuber's rule	Monotonic	> 2	> 2	> 2	> 2
	Cyclic	~ 2		1.33	1.08
Estimation from fatigue curve		0.80	1.40	0.87	0.78
Measured	1st cycle	0.73	1.14	0.81	0.72
value	Middle life	0.81	1.31	0.88	0.58

Strain range corresponding to failure life is closed to measured strain range.
Method based on the SRL concept and inelastic analysis gives 30-50 percent smaller strain than the Neuber's rule.

3-4. Comparison of predicted failure lives



The SRL method has a reasonable conservatisms about fatigue life.

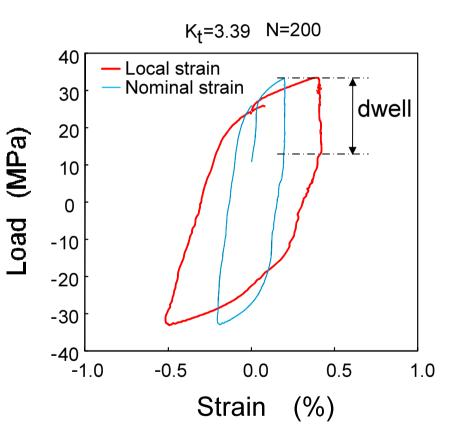


Creep-fatigue tests had been carried out to discuss local strain behaviors during dwell.

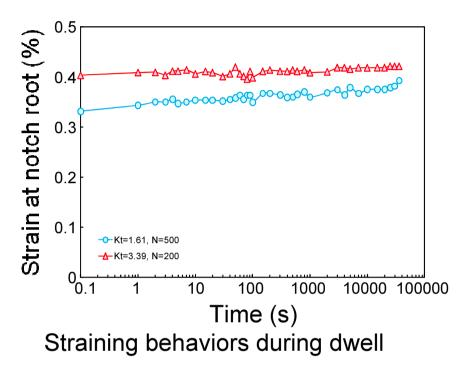
Test condition

Temp.	Kt	∆ε _n (%)
650	1.61	0.4%
050	3.39	0.4%

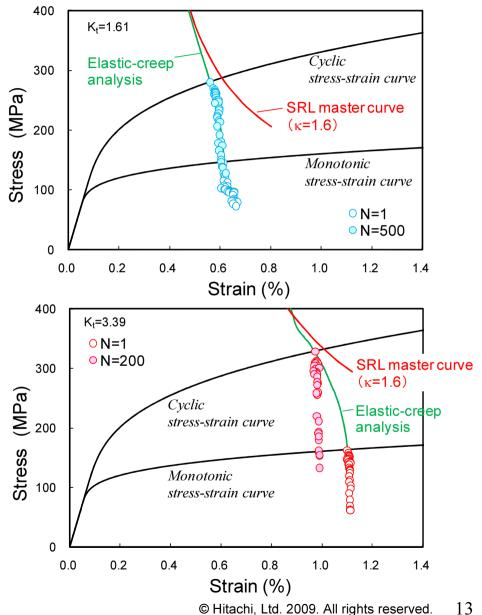
Strain hold inserted at 1-5, 10, 20, 50, 100, 200, 500 cycles - not every cycle.



3-6. Comparison of relaxation behaviors



- •The experimental locus is almost coincide with the locus by elasticcreep analysis.
- •The SRL method improves the accuracy of inelastic strain concentration in comparison with current.



The stress redistribution locus (SRL) method was investigated experimentally in order to improve and rationalize creep-fatigue damage evaluation methods in the high temperature design rule of fast reactors.

(1) High temperature fatigue tests of circumferential notched specimens were conducted accompanying with local strain measurement.

The SRL method is able to rationalize the evaluation of inelastic strain concentration with keeping a reasonable conservatisms.

 (2) Creep-fatigue tests are also conducted and local strain behaviors at the notch root during dwell is observed.
 Stress-strain loci estimated from experimental results shows a good agreement with prediction by the SRL concept.