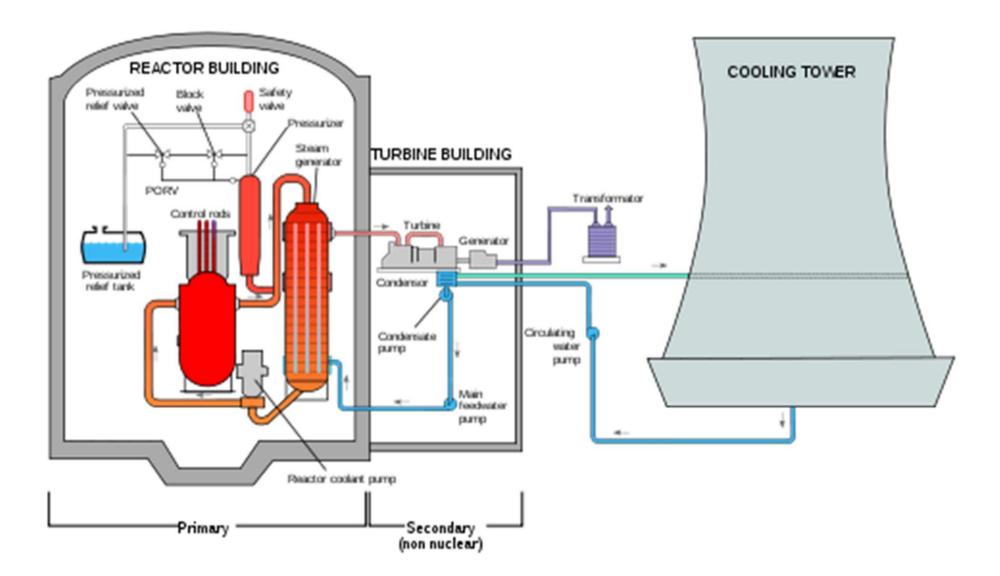
Defueling TMI-2

Russ Green



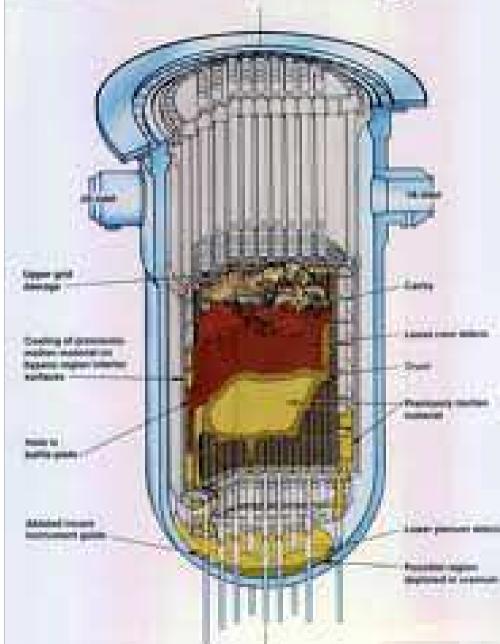
B&W 177




TMI-2 Accident

- PORV leaking by with only indication in alarm
- Loss of Feedwater
- Rx tripped on High Pressure
 - Heat Production / Heat Removal Imbalance
- PORV Opens and does not close
- LOCA at the top of the Pressurizer w/ ES actuation
- PORV/HPI Cooling is defeated over concerns of excess inventory
- EFW not available due to Switching and Tagging mishap
- No heat removal capability results in core damage

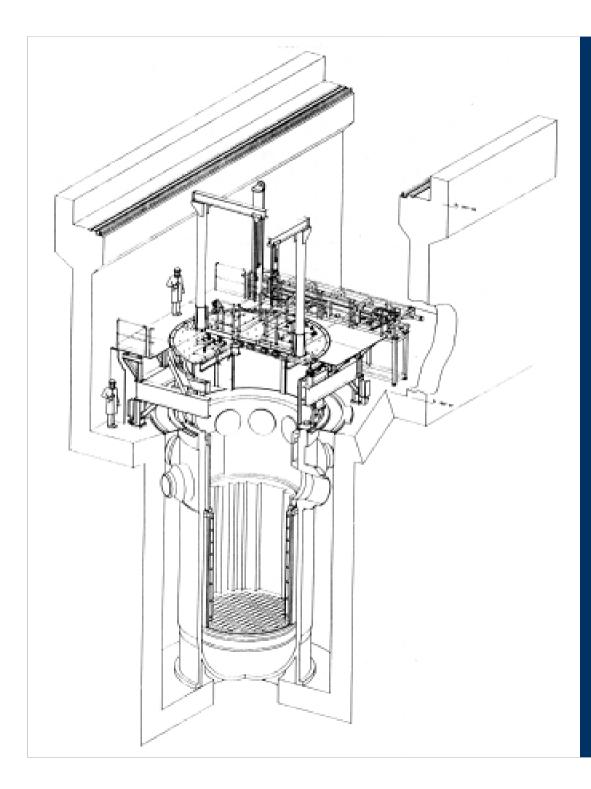
TMI-2 Core End-State Configuration



Core Damage



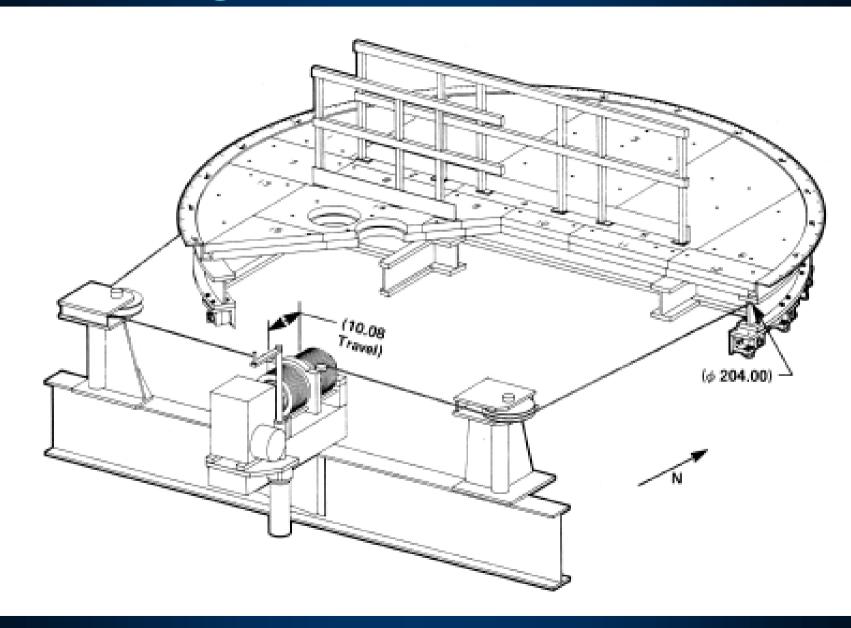




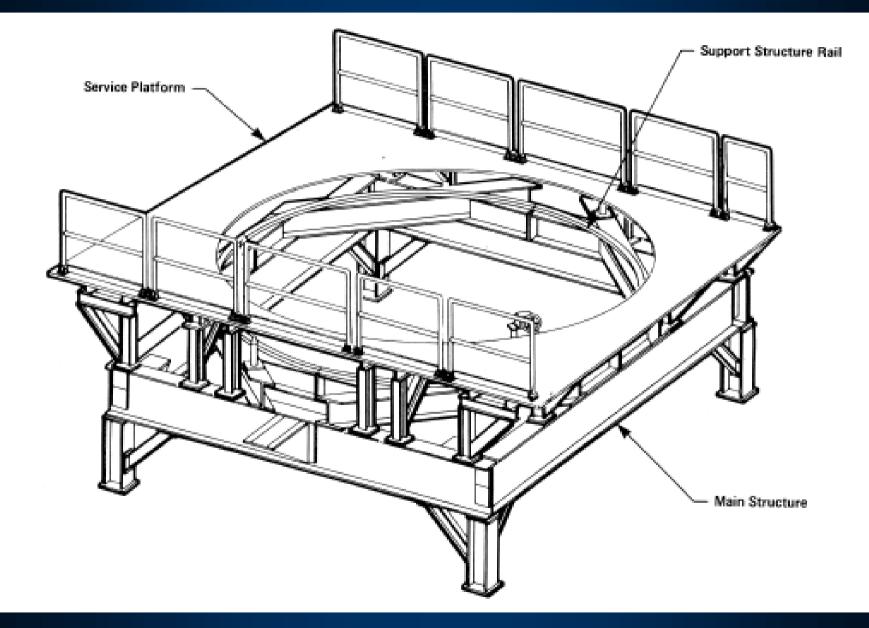
Work Platform

Internals Indexing Fixture Rotating Work Platform Rotating Service Platform

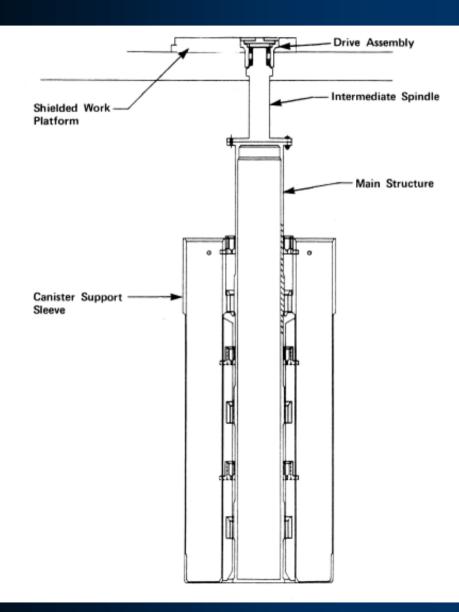
Rotating Shielded Work Platform

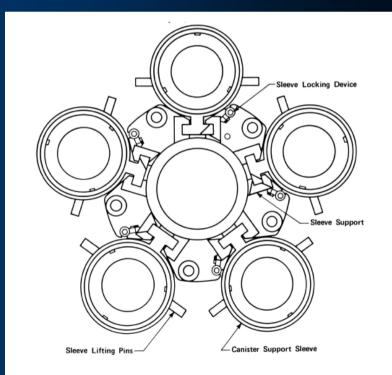


Service Platform

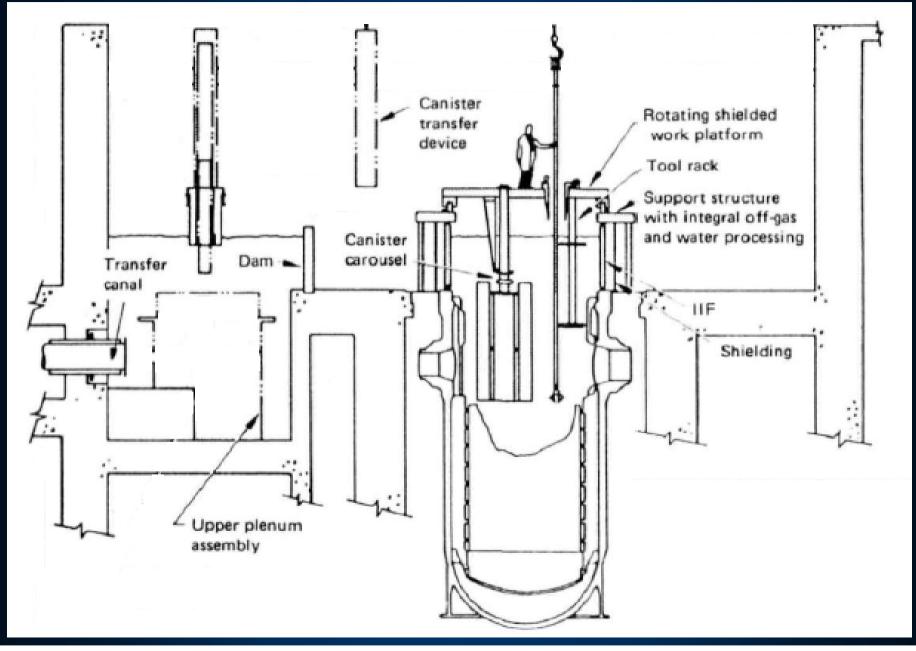



Canister Carousel





Work Platform






Defueling

- B: Tool Operator
 C: Crane Operator
 D: Probably the Camera Controller acting as an assistant to the Tool Operator
 E: Radiation Control Technician
- F: Step Stool for disconnecting tools from the jib crane when tied off in the slot
- G: Hydraulic control skid used to power long handled tools.
- H: Long Handled tool tied off in the slot
- I: Step off pad to the Defueling Water Cleanup equipment.
- J: Small Long Handled tools tied off in the slot
- K: Long Handled tools tied off along the fuel canal wall
- L: Monitor console

Key:

A: Camera Operator

- M: Rack containing disposable booties and gloves
- N: Unknown but may to be a container of discarded booties and gloves awaiting transfer
- O: Camera control console and radio repeater equipment

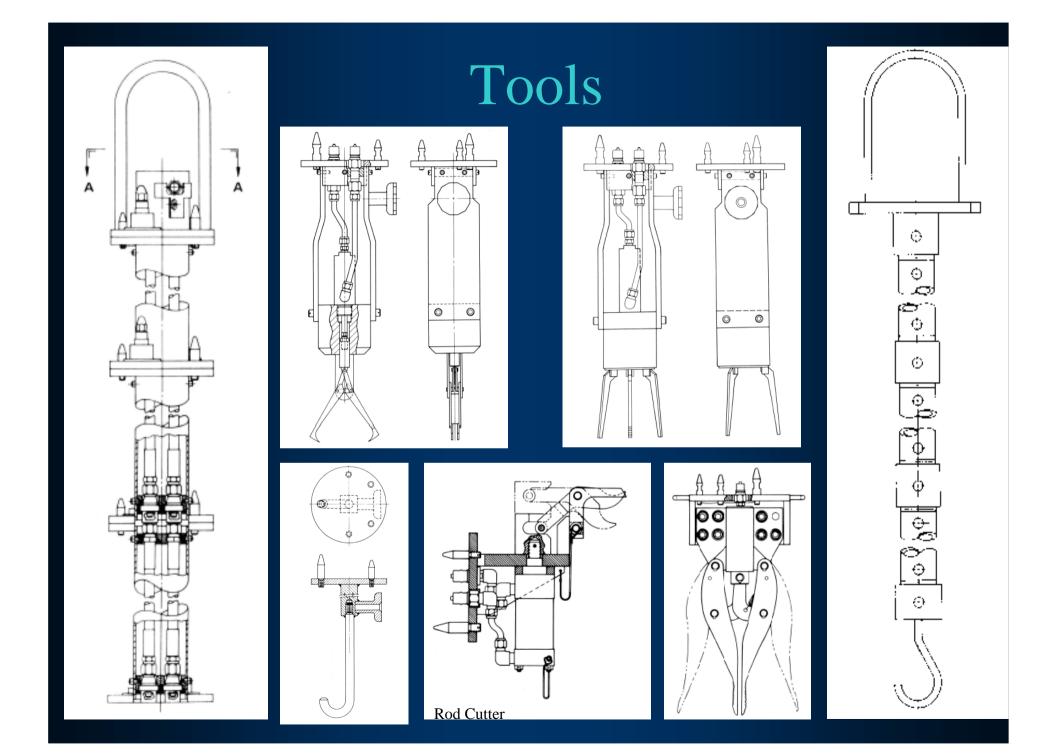


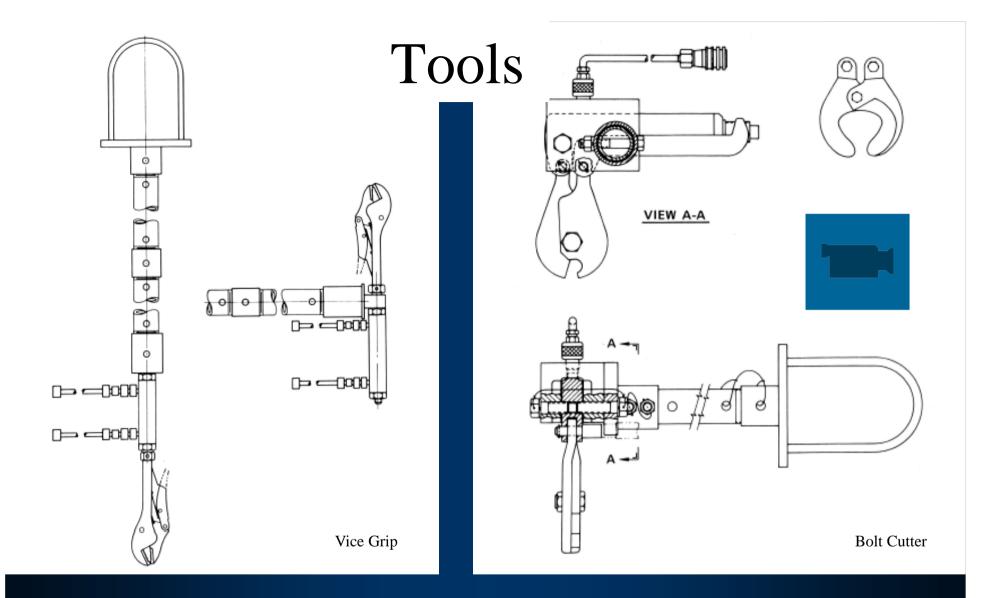
Work Platform



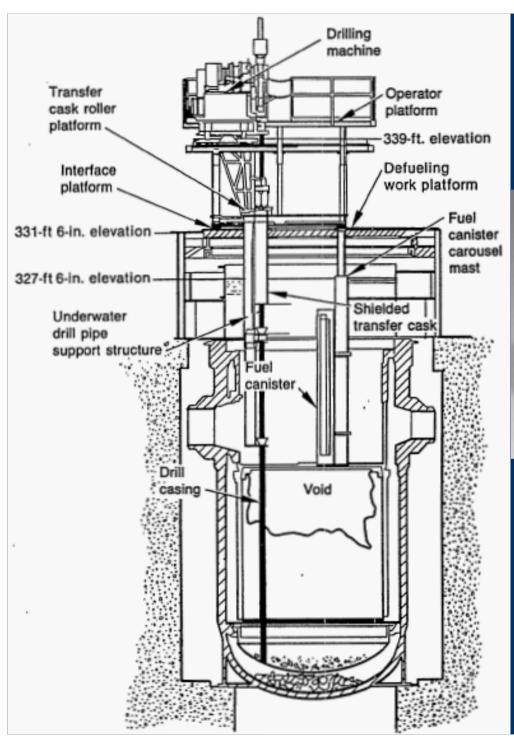
Work Platform







Design & Fabrication crew on site for Fast Turnaround. Many Tools:
Lariat tool, Fuel Assembly Lifting tool, Hydraulic Fuel Assembly Clamps,
Peters tool, Jet Pump Vacuum Cleaners, Frew Screw, Socket Wrench, All Bolts were
Standardized w/ threaded receivers (no nuts), Rinse System, more




Core Bore Data for Accident Analysis

Monolith Break up



Tungsten Carbide Teeth with Synthetic Diamond





Core Bore

- Adapted from commercial mining drilling equipment
- One of the most important machines for the project
- First use with hollow core bits: 10 samples 1.8 m long x 6.4 cm diameter (figure below)
- Second use with solid face bits to chew through the hard oncemolten mass in the core region
- Third use was assisting lower grid and instrument tubes by grinding metal (next viewgraph)



Internals Cut Out Underwater Plasma Arc Cutter



Water Clarity

- DWCS (Defueling Water Cleanup system)
 - Stopped Work
 - Design and Testing Under High Stress
 - Solution: Diatomaceous Earth Filter on a larger scale
 - Very Effective
 - Suggestion: Minimize Hoses
- Bacteria (Hydraulic Oil Leakage as Carbon Source)
 - Stopped Work
 - Testing Performed Under Stress
 - Solution: Addition of Oxidizing Biocide (H₂O₂)
 - Heavy Decontamination Required
 - Very Effective
 - Suggestion: Use UV light if possible

Man Power

- Manpower Will be Critical
 - Apply Skilled and Unskilled labor effectively
 - Don't Overwork the Teams
 - Unsustainable in the long run
- Allow the crews learned experiences to benefit future work (defuel in series)
 - Defuel the least damaged unit first
 - Defuel the remaining two in parallel if desired
- Robots are useful but always require more work than human labor alone
 - Personnel Safety / Dose

Questions?

Now or Future

Russ Green, TMI Program Engineer russell.green@exeloncorp.com 717-948-8752 (w)

russellgreen@comcast.net

717-350-1513 (с)