REPUBLIC OF KOREA

REPUBLIC OF KOREA

1. GENERAL INFORMATION

1.1. General Overview

The Korean Peninsula is located on the eastern edge of the Asian continent and is covered by mountains over 70% of its land area. The Peninsula has been divided in two since 1945, the Republic of Korea, commonly referred to as South Korea and the Democratic People's Republic of Korea, called North Korea. The Korean Peninsula is 222,154 km², while the administrative area of South Korea is 99,260 km². The Republic of Korea (Korea) lies on the southern part of the Korean peninsula neighboring China and Russia. The terrain is mostly rugged and mountainous with only 21% of the land being arable.

Located in the East Asian Monsoon belt, Korea has a temperate climate with four distinct seasons. During the winter, from December to January, it is bitterly cold and dry under the dominant influence of the Siberian air mass. Maenwhile summer, from June to August, is hot and humid with frequent heavy rainfalls associated with the East-Asian Monsoon. The transition seasons, spring and fall, are mild and serene with fairly periodic passages of the transient high and low pressure systems. Annual precipitation is about 1,500mm in the southern region and about 1,300mm in the central region. More than a half of the total rainfall is concentrated in the summer season, while the winter precipitation constitutes less than 10% of the total.

Korea has its own language, Korean, unique and creative alphabet, called Hangul.

As of 2001, the Republic of Korea had a population of 47.3 million inhabitants (Table 1).

Korea is an energy resource-poor country. Consequently, energy security is one of prime concerns of the Korean government. There are no significant oil or gas resources and only limited anthracite coal deposits. Uranium deposits identified are so low grade and uneconomical that development has never been made.

TABLE 1. POPULATION INFORMATION

									Growth rate (%)
	1960	1970	1980	1990	1996	1999	2000	2001	1980 to 2000
Population (millions)	25.0	31.9	38.1	42.9	45.5	46.6	47.0	47.3	1.09
Population density (inhabitants/km ²)	251.9	321.4	383.8	432.2	458.4	469.5	473.5	476.5	1.09
Urban population as percent of total	28	41	57	74	78.9	81.2	81.9	-	1.83
$Area (1000 \text{ km}^2)$	99.26								

Source: IAEA Energy and Economic Database; National Statistical Office in Korea; Data & Statistics/The World Bank.

1.2. Economic Indicators

The Korean economy has grown remarkably over the last thirty years. Korea's Gross Domestic Product (GDP) growth rate has averaged nearly 10.1% per year over the period 1980 to 2001 and GDP reached 422.2 billion US\$ in 2001.

However, Korean economy was on the brink of default around the end of 1997. Overseas creditors were refusing to roll-over its \$ billions or so of short-term debt, and foreign exchange reserves were fast disappeared. After three decades of spectacular economic growth, Koreans were fallen into the abyss of impending economic collapse. Under that circumstances, there were no other alternatives but to depend wholly on financial assistance from IMF for the recovery of its staggering economy. Unemployment has doubled, and bankruptcies amongst small and medium size enterprises

have been running at a record level.

Of 2,101 financial services companies in 1997, 631 had disappeared by the end of June 1998.

Economy growth rate has turned to negative 1% for the year of 1998 and consequently the credit rating of Korea was downgraded to "B" impling improper nation to invest, by foreign reputable international rating agencies such as Moody's and S&P of USA.

Amidst the foreign exchange turmoil in Korea, the government immediately tackled the situation and overcame the crisis far more quickly than expected through the drastic nationwide efforts of overall reform. First of all, main problems to be reformed were restrictive labor law, lack of financial transparency, serious weaknesses in the banking system, too much concentration of economic power in the conglomerate, their massive indebtedness to the banks, and a closed door policy on inward investment.

Almost without exception, the performance criteria and structural benchmarks agreed with IMF have been met. Monetary policy was severely tightened, thus helping to stabilise the currency. At the same time the very tight macroeconomic stance has successfully held down inflation and made it possible that the trade balance improved massively. Among the main achievements we made, new labor legislation has been passed, new accounting standards have been introduced and banking sector has been opened up, leading the way for the first time to major participation by overseas banks and new rules establishing maximum debt-equity ratios for the conglomerate was introduced, making them more accountable to their shareholders. Among nationwide breakingthrough efforts, the prime goal was to ensure enough foreign exchange reserves by extending the due date of foreign debt redemption, implementing a stringent financial policy, making business environment more attractive to the foreign investor through the simplification of red-tape, lowering the interests rate and expanding inward investment etc.

As the result of continuos reforming measures, the GDP growth rate leapt a remarkable 10.9 percent in 1999 from the minus 6.7 percent a year earlier. Foreign exchange reserves have substantially recovered(foreign exchange reserve amonts to US\$ 101.7billions recording 5th in the world as of November 2001), the currency has stabilised, the stock market has revived strongly, interests rates have fallen, the balance of payments on current account has staged a remarkable turnaround and there has been an upsurge of inward investment. Table 2 shows the historical GDP & GNI statistics and Table 3 the GDP Per Sector for 1999.

								rate (%)
								1980
	1970	1980	1990	1996	1999	2000	2001	to
								2001
GDP ⁽¹⁾	8.0	62.2	252.5	520.0	405.8	461.7	422.2	10.1
GNI ⁽¹⁾	8.0	60.9	252.3	518.3	400.7	459.2	421.3	-
GNI ⁽²⁾ per capita	249	1,598	5,886	11,385	8,595	9,770	8,900	8.8
GDP by sector (%):								
- Agriculture	27	14.8	8.5	6	5.1	4.6	5.0	
- Industry	29	39.9	43.1	43	42.5	42.7	42.0	
- Services	44	45.3	48.4	51	52.4	52.7	53.0	

TABLE 2. GROSS DOMESTIC PRODUCT (GDP) & GROSS NATIONAL INCOME (GNI)

Growth

⁽¹⁾ Billions of current US\$

⁽²⁾ Current US\$

Source: IAEA Energy and Economic Database; National Statistical Office in Korea; Data & Statistics/The World Bank.

	billion won
Sector	GDP
Agriculture	24,481.5
Mining and Quarrying	1670.0
Manufacturing	148,402.9
Construction	42,149.3
Electricity	13,014.0
Wholesale & Retail Trade, Restaurants, Hotel	54,451.0
Finance & Insurance, Estate and Business Service	95,276.5
Transport, Storage and Communication	32,976.3
Services	54,716.7
Others	15,606.0
Total	482,744.2

TABLE 3. GROSS DOMESTIC PRODUCT (GDP) PER SECTOR IN 1999 AT 1995 CONSTANT PRICES billion Won

Source: Country Information.

In 2001, Korea was uprated to BBB by S&P, Baa2 by Moody's respectively, which means Korea has turned the corner and become a positive nation for investment. In July 2002, the credit rating for Korea was raised again 'A' level by S&P, Moody's and Fitch.

Table 4 shows the change of Korea's credit rating by world famous credit rating evaluations companies.



1.3. Energy Situation

Korea has poor energy resources.

Therefore, the primary objective of Korea's energy policy has been to secure an economical and stable supply of energy by diversifying energy sources. At present, environment-friendly energy policies gained ground due largely to a progress in Climate Change Convention negotiations. The impact of the two oil crises in the 1970s on the Korean economy was severe. In response, the government tried to limit the annual increase in energy consumption to about $7 \sim 8\%$. By the 1990s, however, consumption was growing at more than 10% annually.

Table 5 shows the Korean energy reserves and Tables 6 and 7 the primary and final energy consumption, respectively in Korea. As in many other countries that are not endowed with fossil fuel reserves, nuclear power is considered to be the most reliable energy source capable of meeting the soaring energy demand necessary for economic development (i.e. an economic growth rate of some 10% per year). Korea has, consequently, chosen nuclear power as one of its major energy sources. Under the government's Power Development Program, nuclear power is to become the major energy source by 2015 supplying about 46 percent of the nation's total electrical power.

TABLE 5. ESTIMATED ENERGY RESERVES

		Estima		ergy reserves i Exajoule)	n 1999	
	Solid	Liquid	Gas	Uranium (1)	Hydro (2)	Total
Total amount in place	1.46				5.01	6.47

(1) This total represents essentially recoverable reserves.

(2) For comparison purposes a rough attempt is made to convert hydro capacity to energy by multiplying the gross theoretical annual capability (World Energy Council - 2002) by a factor of 10.

Source: IAEA Energy and Economic Database.

TABLE 6.	PRIMARY ENERGY CONSUMPTION

						-	-		1000 toe
	1970	1975	1980	1985	1990	1995	1999	2000	2001
Coal Petroleum LNG Hydro Nuclear Others	5,829 9,293 N/A 305 0 4,251	8,075 15,637 N/A 421 0 3,420	13,199 26,830 N/A 496 869 2,517	22,022 27,142 N/A 915 4,186 2,031	24,385 50,175 3,023 1,590 13,222 797	28,092 93,955 9,213 1,369 16,697 1,051	38,155 97,270 16,847 1,517 25,766 1,806	42,911 100,279 18,924 1,402 27,241 2,130	45,711 100,385 20,787 1,038 28,033 2,456
Total - Domestic production - Imports	19,678 10,333 9,345	27,553 11,397 16,156	43,911 12,491 31,420	56,296 17,579 38,717	93,192 25,520 68,673	150,437 21,593 128,844	181,363 30,800 150,563	192,887 32,644 187,484	198,409 33,339 193,104
Per capita (toe)	0.61	0.78	1.15	1.38	2.17	3.34	3.89	4.10	4.19

Source: Country Information.

									1000 100
	1970	1975	1980	1985	1990	1995	1999	2000	2001
Total - Coal - Petroleum - Town gas - Electricity - Others	17,882 5,593 7,373 - 666 4,250	23,424 7,566 11,004 4 1,430 3,420	37,597 12,426 19,824 15 2,815 2,517	46,998 17,940 22,580 84 4,363 2,031	75,107 19,855 45,252 1,011 8,117 872	121,962 17,758 82,876 5,594 14,041 1,692	143,060 18,498 92,821 10,513 18,422 2,806	149,852 19,847 93,596 12,561 20,600 32,248	152,950 20,532 93,357 13,290 22,165 3,606
Growth rate (%)	12.3	3.1	1.7	4.4	14	8.7	8.3	4.7	2.1
Per capita (toe)	0.55	0.66	0.99	1.15	1.75	2.70			

1000 toe

TABLE 7. FINAL ENERGY CONSUMPTION

Source: Country Information.

1.4. Energy Policy

The key objectives of Korea's general energy policies can broadly be described under four main headings:

- Korea has a high level of dependency on energy imports and particularly oil. Thus, the primary objective in energy policies has been to improve the country's energy security;
- The second concern has been the desire to ensure that the Korean energy sector is managed in such a way as to provide low cost energy supplies to encourage and sustain economic development and growth;
- The third one is energy conservation. However, energy conservation is now attracting

increasing attention as a tool for improving energy;

• The fourth major aspect of energy policies is the sustainable energy development. Harmonization of development and environmental preservation is the important concern.

2. ELECTRICITY SECTOR

2.1. Structure of the Electricity Sector

The ministries chiefly responsible for developing electricity policy in Korea are the Ministry of Commerce, Industry and Energy (MOCIE) in consultation and close co-operation with the Ministry of Planning and Budget (MPB) and six generation companies (GENCOs) along with the Korea Electric Power Corporation (KEPCO) among others. With energy being regarded as a key component of Korea's rapid economic development, the government has maintained a strong presence in the sector.

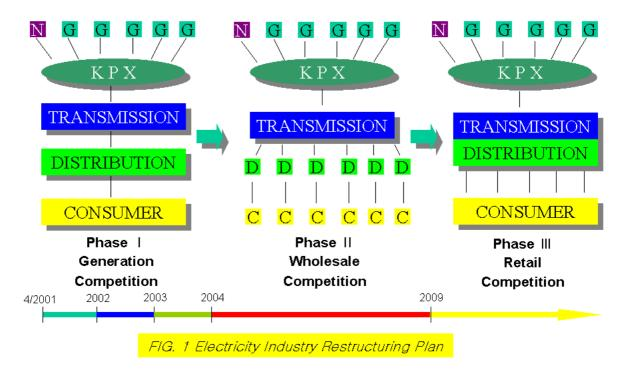
MOCIE, through the direct or indirect government ownership of energy companies, utilities and several energy research institutes, has maintained a high degree of control in all aspects of energy policy development and implementation.

In July 1998, in order to enhance economic efficiency, to improve the quality of public services, and to reduce the extent and level of the government's direct involvement in economic activities, the Korean government announced a privatization plan for state-owned enterprises (SOEs) including the KEPCO, HANJUNG (Korea Heavy Industries and Construction Co.), and KEPCO's subsidiaries (KOPEC, KPS, etc.).

Following the plan, the government announced the "Basic Plan for Restructuring of the Electricity Supply Industry" to introduce competition into the electricity supply industry in January 1999, as a precondition to the privatization, and sold a 5% stake of KEPCO to overseas investors in March 1999. According to the restructuring plan, KEPCO's power generation sector has been split-up in April 2001, into six generation companies (GENCOs), i.e. five non-nuclear GENCOs which will be privatized step-by-step, and one hydro-nuclear GENCO, which is called KHNP, Korea Hydro & Nuclear Power Co., Ltd and will remain as a subsidiary of KEPCO in consideration of the importance of nuclear safety. As the first step of privatisation program, KEPCO plans to sell the South-East Power Co., one of the five non-nuclear GENCOs. According to this plan KEPCO mailed out the letter of intention to investors. Proposals to buy the South-East Co., be closed by November 2002.

In the long-run, as the restructuring plan shows, KEPCO will undergo a split-up of the power distribution sector into several power distribution companies thereby introducing competition in the wholesale and retail sectors, and opening-up of the transmission network to guarantee open access for private enterprises, thereby creating a fair competitive environment. Figure 1 shows the electricity restructuring plan. Until April 2004, KEPCO will make test operations of potential wholesale market and then divide power distribution sectors.

While most of South Korea's generating capacity is controlled by the subsidiaries of KEPCO, a few independent power producers (IPPs) exist. LG Power co-owned by the LG Group and Texaco Inc.(USA) which holds 25% stake operates a 913-megawatt (MW) plant of Anyang and Puchon. LG Energy co-owned by SPI(Singapore) holding 50.1% stake operates 500-megawatt(MW) plant of Bugok at Asan Bay. Hanwha Energy co-owned by El Paso(USA) with 50% stake operates 1,650-megawatt(MW) Yuldo plant in Incheon, while Mirant co.(USA) with 100% stake operates 470-megawatt(MW) Suncheon plant in Jeonnam province. All of IPPs plants are combined cycle.



2.2. Decision Making Process

Under the vertically integrated system of electricity power industry in Korea, the establishment of the Long Term Power Development Plan by the Government and KEPCO had successfully balanced the electricity supply with the demand.

However, with the progress of restructuring, the competitive market mechanism has been introduced into the domestic electricity supply industry since April 2001. Thus the function of the Long-term Power Development Plan was inevitably changed into non-binding guidelines or reference under the deregulated scheme.

The Korean Government, in consultation with KPX(Korea Power Exchange), establishes the Basic Plan of Long-term Electricity Supply and Demand, the former Long Term Power Development Plan, as they did biennially before. However, the Plan is established not as a binding force but as a tool providing market participants with appropriate information and market based solution.

2.3. Main Indicators

The total installed capacity in 2001 was 50,859 MW(e), which accounts for an additional 29,838 MW(e) since 1990. The share of oil-fired power plants rapidly decreased from 65.5% in 1970 to 9.6% in 2001. Instead, nuclear energy became one of the largest electric power sources in Korea, with 27.0% share. The LNG, as a peak source, increased to 25.3%. This fuel mix shows a remarkable improvement in fuel diversity compared with the heavy reliance on oil that prevailed until the early 1980s.

The total power generation in 2001 increased from 184,661 GWh in 1995 to 285,224 GWh. This breaks down to 112,133 GWh (39.39%) from nuclear power, 110,333 GWh (38.7%) from coalfired power, 28,156 GWh (9.8%) from oil-fired power, 30,451 GWh (10.7%) from LNG combined power, and 4,151 GWh (1.5%) from hydro power. The composition of electricity generation by power sources is shown in Figure 2. Table 8 gives the historical electricity production and installed capacities. The energy and economic data are given in Table 9.

Electricity Generation in 2001(GWh)

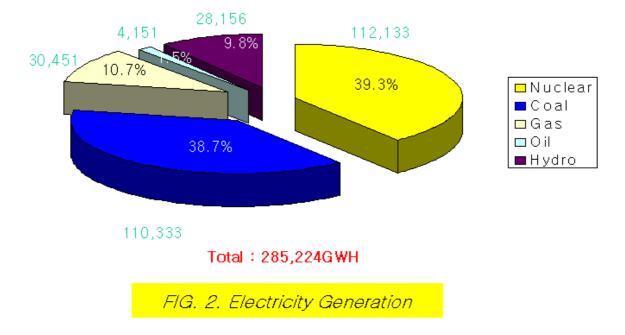


TABLE 8. ELECTRICITY PRODUCTION AND INSTALLED CAPACITY

								Avg. a growth	
								1961	1980
	1961	1970	1980	1991	1995	2000	2001	to	to
								1980	2001
Electricity Production (TWh)									
- Total	1.77	9.17	37.24	118.62	184.66	266.4	285.22	16.45	10.00
- Thermal	1.12	7.95	31.78	57.26	112.15	151.83	168.94	18.21	8.92
□ Coal	1.12	0.87	2.48	20.14 27.18	48.81 42.05	97.54 26.14	110.33 28.16		
□ Oil		7.08	29.30	9.93	42.05 21.29	26.14 28.15	28.16 30.45		
□ LNG									
- Hydro	0.65	1.22	1.98	6.36	5.48	5.61	4.15	5.73	5.81
- Nuclear	-	-	3.48	52.89	67.03	108.96	112.13	-	20.63
Capacity of Electricity Plants (GWe)									
- Total	0.37	2.51	9.39	21.11	32.18	48.45	50.86	17.55	8.92
- Thermal	0.224	2.18	7.65	11.05	20.48	31.59	33.26	19.31	8.06
□ Coal	0.224	0.54	0.75	3.70	7.82	14.03	15.53		
□ Oil		1.64	6.90	4.80 2.55	4.94 7.72	4.76 12.80	4.87 12.86		
□ LNG									
- Hydro	0.143	0.33	1.16	2.34	3.09	3.15	3.88	11.03	8.01
- Nuclear	-	-	0.59	7.62	8.62	13.72	13.72	-	18.02

Source: Country Information.

TABLE 9. ENERGY ECONOMIC DATA

	1970	1980	1990	1995	2000	2001
Energy consumption per capita (Toe/capita yr)	0.61	1.15	2.17	3.35	4.08	4.19
Electricity per capita (kWh/capita·yr)	288	859	2,202	3,640	5,067	5,444
Electricity production/Energy production (%)	19	71	82	328	424	462
Nuclear/Total electricity (%)	-	9.3	45.0	36.3	40.9	39.3
Ratio of external dependency (%) ⁽¹⁾	47.5	73.5	87.9	96.8	97.2	97.3
Capacity factor of power plants						
- Total (%)	41.7	45.1	58.4	66.3	62.2	64.4
- Thermal	58.2	55.6	54.2	75.2	69.6	73.4
- Hydro	42.5	20.3	29.9	22.8	20.3	14.4
- Nuclear	-	67.4	79.3	87.3	90.4	93.2

⁽¹⁾ Net import / Total energy consumption

Source: IAEA Energy and Economic Database, Country Information.

2.4. Impact of Open Electricity Market in the Nuclear Sector

The deregulation of the electricity market including privatisation of the sector and an increasing awareness of environmental issues create new challenges and opportunities for the different generation technologies, including nuclear power.

Market liberalization is expected to affect not only price level of electricity power, but also competitiveness of various power generation technologies. Liberalized market implies the possibility of business failure and capital loss for incompetent power generation companies. Power generation companies including KHNP in liberalized market bear more business risk in return for the possibility of higher return, being in favor of less capital-intensive technologies. This will impose additional challenge for the future of nuclear power. Nuclear power has relatively larger burden for risk management due to its characteristics such as higher capital cost, longer construction time, less flexible operation conditions, and higher political and technical risks related to safety, waste disposal and decommissioning issues.

However, the nuclear power plants have achieved the lowest generation cost among other power sources such as coal, LNG and oil etc in Korea. And deregulation of electricity market is expected to be positive for nuclear power. And it is expected to give more chances to enhance operational performance of nuclear power plants. The potential costs related to reduce gases and other pollutant emissions by coal-fired power would strengthen the competitiveness of nuclear power.

3. NUCLEAR ENERGY PROGRAMME

3.1. Historical Development

Nuclear activities in Korea were initiated in 1957 when Korea became a member of IAEA. In 1959, the Office of Atomic Energy was established as a government organization in conformity with the global trend toward developing peaceful uses of atomic energy. The Atomic Energy Law was promulgated in the preceding year.

The Republic of Korea has carried out a very ambitious nuclear power programme since the 1970's in parallel with the nation's industrialization policy, and has maintained a strong commitment to nuclear power development as an integral part of the national energy policy aimed at reducing external vulnerability and insuring against global fossil fuel shortage. Currently, Korea has one of the most dynamic nuclear power programmes in the world.

During the early years of nuclear power development, power plants were constructed mostly through "Turn-Key" contracts, providing little opportunity for domestic industries to participate in the

construction. Since then, however, domestic participation in overall construction management, design, equipment supply, and civil construction has continuously increased through the adoption of the "Non Turn-Key" approach. A high degree of technological self-reliance was achieved through the construction of Yonggwang Nuclear Units(YGN) 3 and 4 in various fields of the nuclear industry. At present, nuclear power plant technology and related fuel cycle technologies are maturing.

The first domestic reactors were 1000 MW(e) PWRs Ulchin unit 3&4 so called Korea Standard Nuclear Power Plant(KSNP), which entered commercial operation in 1998. The Ulchin units 3 and 4 became the reference plant for KSNP plants thereafter. Four more of KSNP plants are being built at Yonggwang and Ulchin as shown in table 10.

3.2. Status and Trends of Nuclear Power

Since the first commercial operation of Kori unit 1 in 1978, nuclear energy has been an important energy in Korea. In spite of the slowdown of the nuclear energy industry in the U.S. and Europe, the Korean government has been steadily promoting the nuclear power generation business in response to Korea's increasing electricity demand, seeking new sites for nuclear power plants and supporting the development of commercial technology.

As of the end of 2001, a total of sixteen nuclear power units are in operation, and eight units are under construction as shown in Table 10. Korea has about 14 GW of nuclear power capacity, which accounts for 27.0% of its total electric power capacity. The volume of nuclear power generation in 2001 was around 112 TWh, accounting for 39.3% of total power generation. Korea also has a high capacity factor of its nuclear units, which was 90.4% in 2000, 93.2% in 2001 as shown in Table 11.

		NUCLE	EAR PO	WER PL.	ANTS				
1000	1005	1000	1005	1007	1007	1000	1000	2000	

TABLE 11. THE AVERAGE CAPACITY FACTOR OF THE KOREAN

Capacity Factor 67.4 78.7 79.3 87.3 87.5 87.6 90.2		1980	1985	1990	1995	1996	1997	1998	1999	2000	2001
	Capacity Factor	67.4	78.7	79.3	87.3	87.5	87.6	90.2	88.2	90.4	93.2

Source : Country Information

According to the "the Basic Plan of Long-term Electricity Supply and Demand", which was finalized by MOCIE in August 2002, twelve new nuclear power units will be constructed by 2015, including the eight units that are currently under construction. The share of nuclear power capacity and nuclear power generation will be increased to 34.6% and 46.1%, respectively by 2015 as shown in Figure 3.

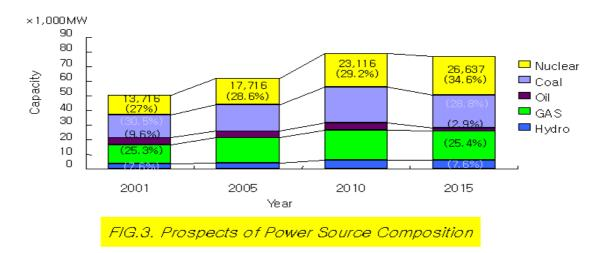


TABLE 10. STATUS OF NUCLEAR POWER PLANTS

Station	Туре	Net El. Capacity	Description	Operator	Reactor Supplier	Construction Date	Criticality Date	Grid Date	Commercial Date	Shutdown Date
KORI-1	PWR	556	In Operation	KHNP	Westing House	01-Aug-72	19-Jun-77	26-Jun-77	29-Apr-78	
KORI-2	PWR	605	"	"	"	23-Dec-77	09-Apr-83	22-Apr-83	25-Jul-83	
KORI-3	PWR	895	"	"	"	01-Oct-79	01-Jan-85	22-Jan-85	30-Sep-85	
KORI-4	PWR	895	"	"	"	01-Apr-80	26-Oct-85	15-Nov-85	29-Apr-86	
ULCHIN-1	PWR	920	"	"	Framatome	26-Jan-83	25-Feb-88	07-Apr-88	10-Sep-88	
ULCHIN-2	PWR	920	"	"	"	05-Jul-83	25-Feb-89	14-Apr-89	30-Sep-89	
ULCHIN-3	PWR	960	"	در	Hanjung/ABB- CE	21-Jul-93	21-Dec-97	06-Jan-98	11-Aug-98	
ULCHIN-4	PWR	960	دد	دد	"	01-Nov-93	14-Dec-98	28-Dec-98	31-Dec-99	
WOLSONG-1	PHWR	629	"	"	AECL	30-Oct-77	21-Nov-82	31-Dec-82	22-Apr-83	
WOLSONG-2	PHWR	650	"	"	AECL/Hanjung	25-Sep-92	29-Jan-97	01-Apr-97	01-Jul-97	
WOLSONG-3	PHWR	650	"	"	"	17-Mar-94	19-Feb-98	25-Mar-98	01-Jul-98	
WOLSONG-4	PHWR	650	"	"	"	22-Jul-94	10-Apr-99	21-May-99	01-Oct-99	
YONGGWANG-1	PWR	900	"	"	Westinghouse	04-Jun-81	31-Jan-86	05-Mar-86	25-Aug-86	
YONGGWANG-2	PWR	900	"	"	"	01-Dec-81	15-Oct-86	11-Nov-86	10-Jun-87	
YONGGWANG-3	PWR	950	"	"	Hanjung/ABB- CE	23-Dec-89	13-Oct-94	30-Oct-94	31-Mar-95	
YONGGWANG-4	PWR	950	"	"	"	26-May-90	07-Jul-95	18-Jul-95	01-Jan-96	
ULCHIN-5	PWR	960	Under Construction	**	DOOSAN (b)	01-Oct-99			30-Jun-03	
ULCHIN-6	PWR	960	"	"	"	01-Oct-99			30-Jun-04	
YONGGWANG-5	PWR	950	In Operation	"	"	29-Jun-97	24-Nov-01	19-Dec-01	21-May-02	
YONGGWANG-6	PWR	950	Under Construction	**	**	20-Nov-97	01-Sep-02	16-SEP-02	31-Dec-02	
SHIN-KORI-1 ^(a)	PWR	950	"	دد	**				Sept-08	
SHIN-KORI-2 ^(a)	PWR	950	"	دد	**				Sept-09	
SHIN-WOLSONG-1 ^(a)	PWR	950	"	دد	**				Sept-10	
SHIN-WOLSONG-2 ^(a)	PWR	950	"	دد	دد				Sept-11	
SHIN-KORI-3 ^(a)	APR	1330	In preparation	دد	دد				Sept-09	
SHIN-KORI-4 ^(a)	APR	1330	"	دد	دد				Sept-10	

(a) Country information.
(b) Formerly HANJUNG.
Source: IAEA Power Reactor Information System as of 31 December 2001; Country information

To enhance safety and economy of nuclear power plants, KHNP has developed an advanced power reactor with a capacity of 1,400MWe, called APR1400 since 1995, on the basis of technological self-reliance KSNP.

The APR1400 is an improved version of a light water reactor. It is expected to be ten times safer than the KSNP. In terms of economic benefits, it will be more competitive than any existing nuclear power units or thermal plant. The APR1400 Standard design was certified through a stringent safety review by the Korean regulatory agency in May 2002 and appraised as the new design concept with enhanced safety and economical competitiveness. Shin-kori Units 3 & 4 will be the first APR1400 plant and constructed at the site adjacent to the present Kori nuclear power station. They are scheduled to start commercial operation in September 2010 and 2011 respectively.

3.3. Current Nuclear Energy Policy

In 1994, the Korean government established long-term nuclear power promotion program through 2030. The objectives secured in this program are:

- i) To enhance stable energy supply by establishing nuclear energy as a major energy source in national electric power generation;
- ii) To establish self-supporting nuclear reactor technology and non-proliferating nuclear fuel cycle technology through systematic research and development of nuclear energy;
- iii) To promote nuclear technology as an export industry through upgrading nuclear industrial technology on the basis of civil creativity and participation;
- iv) To develop nuclear technology for a leading role in fostering national welfare and creative science and technology by expanding the uses of nuclear energy in agriculture, engineering, medical science, and industrial applications.

In order to achieve these objectives, the government established a legal basis to formulate the "Comprehensive Nuclear Energy Promotion Plan (CNEPP)" through the amendment to the Atomic Energy Act in January 1995. The CNEPP includes long-term nuclear policy objectives and basic directions, sector-by-sector objectives, budget and investment plan etc. The CNEPP is revised every five years.

The Atomic Energy Act stipulates that the Minister of Science and Technology and the heads of the concerned ministries shall formulate sector-by-sector implementation plans for those areas under their jurisdiction and shall establish and implement annual action plans.

The first CNEPP was formulated in June 1997. In July 2001, the Korean government formulated the second CNEPP, which included ten promotion areas

- Nuclear Safety and Radiation Protection;
- Nuclear Electricity Generation and Reactor Development;
- Nuclear Fuel Cycle;
- Radioactive Waste Management;
- Utilization of Radiation and Radioisotopes;
- Fostering and Promotion of Nuclear Industry;
- Basic and Fundamental Nuclear Research and Development;
- Training of Nuclear Manpower;
- Enhancement of Public Understanding and Site Acquisition;
- Nuclear Diplomacy and International Cooperation.

4. NUCLEAR POWER INDUSTRY

4.1. Supply of Nuclear Power Plants

In 1985, the Korean government made a milestone decision to implement the national selfreliance policy and allocated the roles and duties among domestic nuclear organizations to streamline the nuclear power industry

- Total Project Management	KHNP
- Architectural Engineering and NSSS Design	KOPEC
- Research & Development	KAERI
- Maintenance Services	KPS
- NSSS, Turbine and Generator Manufacturing	DOOSAN (formerly HANJUNG)
- Nuclear Fuel Design and Fabrication	KNFC

DOOSAN took part of plant manufacturing by virtue of its capability to supply heavy industrial construction equipment and machinery. KOPEC was established in 1975 to foster the nation's self-reliance in power technologies, particularly in nuclear power engineering for pressurized water reactors. KOPEC took the prime architect engineer's responsibility. KPS was decided to provide maintenance services for all the operating nuclear power plants including NPPs under start-up. KNFC was established in November 1982 by the joint investment of KEPCO and KAERI to localize the nuclear fuel fabrication for pressurized water reactors.

The self-reliance strategy has been applied since construction of the Yonggwang 3&4 project. Domestic nuclear industries became the project's prime contractors on the condition of technology support and transfer from foreign subcontractors.

As of March 2001, HANJUNG was privatised. Most of its share, held mainly by the Korea Development Bank (43.8%) and KEPCO (40.5%), was sold to the public (24%) in September 2000, and to the Doosan Consortium (36%) through competitive bidding in December 2000. Recently, HANJUNG has changed its name to the "Doosan Heavy Industries and Construction".

KOPEC and KPS which are KEPCO subsidiaries were put to a competitive public tender for sale to domestic or foreign legal entities, but they failed to contract, causing a delay of more than one year from the expected schedule.

4.2. Operation of Nuclear Power Plants

KEPCO was the sole electricity generator in Korea. As mentioned in Section 2.1, KEPCO's generation sector has been split up into five non-nuclear GENCOs and one hydro-nuclear GENCO: KHNP. KHNP is the sole entity in Korea responsible for long-term planning, development and generation of nuclear and hydro power. It has implemented a comprehensive programme for improving the performance of NPPs leading to world top class.

4.3. Fuel Cycle and Waste Management Service Supply

Korea's demand for Uranium and nuclear fuel cycle service has continuously increased with the expansion of its nuclear power capacity. The demand is expected to account for more than 5% of the world's demand from the year 2000. Korea imports Uranium concentrates from Australia, Canada, the U.K, France, Russia, the U.S. and South Africa. In 2001, Korea imported a total of 7.0 million pounds of Uranium.

KHNP, the sole consumer of nuclear fuel in Korea, has a basic guideline to ensure the stable supply of nuclear fuel and to pursue the economic efficiency at the same time by applying an international open bid. For Uranium concentrates, KHNP has tried to maintain the optimal contract condition through both long-term contracts and spot-market purchase. Whereas conversion and enrichment services come from the U.S., the U.K., France, Canada, and Russia by long-term contracts. Fuel fabrication services are fully localized to meet domestic needs.

The Nuclear Environment Technology Institute (NETEC) of KHNP was established as the responsible organization for management of low-level radwaste and spent fuels in the nation. In order to carry out radioactive waste management programme more successfully, the government promulgated a law to enable such support to neighbouring local communities and inhabitants as fund to improve the standard of their living.

KHNP established the plan to build an Away From Reactor Interim Storage Facility for spent fuel and a low/intermediate level radwaste disposal facility under government's auspice.

The plan was approved by the Atomic Energy Commission in September 1998. According to the plan, a low-and-intermediate-level radioactive waste (LILW) repository will be constructed by 2008 and spent fuels will be stored at each nuclear power plant site until interim storage facilities are constructed by 2016.

In order to secure the repository site of 2 million m^2 having direct access to the sea, open selection, soliciting rural autonomy, has started since June 2000, but did not succeed to the end of June 2001 with no proposal from local autonomy.

4.4. Research and Development Activities

The Atomic Energy Act stipulates that the Minister of Science and Technology shall formulate the National Nuclear R&D Programme according to the sector-by-sector implementation plan.

The Nuclear R&D Programme, otherwise called the "National Medium-and-Long-term Nuclear R&D Programme", is implemented mainly by KAERI, KCCH(Korea Cance Center Hospital) and KINS. Besides, industry-led R&D Programs are implemented by KHNP, KOPEC, KPS and KNFC etc.

Originally, the "National Medium-and-Long-term Nuclear R&D Programme" was launched in June 1992 as a 10-year (1992-2001) programme. It was modified into a new R&D programme for 1997-2006 term, to take account of major changes in national and international situations. The programme is funded by both the government and the nuclear industry.

The R&D Program is focused on five research fields such as; **1** advanced reactor & fuel, **2** nuclear safety, **3** radioactive waste management, **4** application of radiation and radioisotopes **5** fundamental technologies.

A couple of projects for development of advanced reactors and fuel cycle technology are in progress under the mid and long-term nuclear R&D program. As the near term reactor options, KNGR(Korea Next Generation Reactor) and SMART(System-integrated Modular Advanced Reactor) are under deveopment. As mid and long-term reactor options, KALIMER(Korea Advanced Liquid Metal Reactor) for power generation and HYPER(Hybrid Power Extraction Reactor) as a burner of TRU waste are also under development.

Even though Korea has a "wait and see policy" for spent fuel management, several alternative studies on spent fuel management have been carried out for a long time. The DUPIC program is one of the prominent approaches among the KAERI R&D activities. Also active R&D activities on the treatment of radioactive wastes from the nuclear fuel cycles as well as the decontamination and decommissioning of nuclear facilities are in progress.

Several research projects on the application of radiation and radioisotopes including the production of radioisotopes have been being conducted for various areas such as medicine, agriculture, food, industry etc.

5. REGULATORY FRAMEWORK

5.1. Safety Authority and the Licensing Procedures

5.1.1. Safety Authority

The assurance of nuclear safety is the highest priority in the use and development of nuclear energy in Korea. The goal is to protect plant personnel and neighbouring inhabitants by keeping radiation effects as low as possible.

Nuclear regulatory organizations are mainly composed of MOST as a regulatory authority, the Nuclear Safety Commission (NSC), and Korea Institute of Nuclear Safety (KINS) as an technical expert body. The NSC's function is to deliberate and decide on important issues related to nuclear safety. The NSC is independent of the Atomic Energy Commission.

MOST has the overall responsibility for ensuring the protection of public health and safety through regulatory control and safety inspections, based on the provisions of the Atomic Energy Act. KINS entrusted with the regulatory works by MOST, carries out technical assessments according to the licensing documents prepared by the utility and conducts safety inspections on all nuclear facilities. The basic concept of nuclear safety is not only to protect the public health and safety from radiation hazards, but also to protect the environment from any subsequent harmful effects.

In September 1994, the MOST issued the "Nuclear Safety Policy Statement" containing five regulatory principles of nuclear safety: "Independence, Openness, Clarity, Efficiency, and Reliability" in order to secure consistency, adequacy, and rationality of regulatory activities. The Nuclear Safety Policy Statement declares that securing safety is a prerequisite to the development and utilization of nuclear energy, and that all personnel engaged in nuclear activities must adhere to the principle of "priority to safety". It emphasizes the importance of developing the nuclear safety culture that the International Atomic Energy Agency (IAEA) has referred to.

It also prescribes that the ultimate responsibility for nuclear safety rests with the operating organizations of nuclear installations, and is in no way diluted by the separate activities and responsibilities of designers, suppliers, constructors, or regulators. Finally, it prescribes that the government shall fulfil its overall responsibility to protect the public and the environment from radiation hazards that might accompany the development and utilization of nuclear energy.

5.1.2. Licensing Procedures

Regulation and licensing procedures for nuclear power plants in Korea are divided into three stages:

- In the site selection stage, the conceptual design is examined to determine the appropriateness of the proposed site. The safety requirements of the site are reviewed from standpoints of the design, the construction, and the operation of the plant;
- For the construction permit, the utility submits a Preliminary Safety Analysis Report (PSAR) and an overall quality assurance programme for the Project along with the reference design of the plant. Additionally, the utility is required to prepare an environmental impact statement;
- When the utility requests an operating license, MOST must confirm that the as-built plant conforms to the submitted design. In this stage, operational technical specification, and emergency plans and procedures against radiation hazards are submitted.

Regulatory inspections of NPPs under construction or in operation are implemented according to the procedure of a pre-operational inspection of the nuclear installation, a periodic inspection of the operating nuclear installations, a quality assurance audit, a daily inspection by resident inspectors, and a special inspection.

Of the sixteen nuclear power plants in the country, nine units have been in operation for more than ten years as of the end of 2001. In compliance with the Article of the Convention on Nuclear Safety, the Periodic Safety Review (PSR) was adopted by the Ministry of Science and Technology through technical review by the Nuclear Safety Commission as a safety evaluation process during the lifetime of operating nuclear power plants to maintain the safety level at current safety standards and practices.

Kori Unit 1 was designated as the first plant to apply PSR in Korea and has been implemented by KHNP since May of 2000. The result will be submitted to MOST in November 2002 for intensive review. The other plants which have been operating for over 10 years will have PSR implemented by 2006

The Korean government is continually improving its nuclear control system as the amount of domestic nuclear material increases in parallel with the growth of the nuclear industry. The government established a State System for the Accounting and Control of nuclear materials (SSAC) within MOST. In order to develop nuclear control technology and to technically assist the government, the Technology Center for Nuclear Control (TCNC) at KAERI was established in 1994.

5.1.3. Radiation Protection Policy

The Atomic Energy Act prescribes the basic matters on radiation protection to be applied to nuclear installations, as follows:

- provisions on protective measures against radiation hazards that keep the radioactive material release and the occupational radiation exposure as low as reasonably achievable (ALARA),
- provisions on safety measures relating to operations stipulating the necessary actions to be taken for protecting human life, materials, and the environment from radiation hazards which may accompany the operation of nuclear installations,
- performance criteria for the personnel dosimetry service for radiation workers or persons having access to nuclear installations, and
- training requirements for the workforce involving radiation exposure.

The Enforcement Decree and Regulation of the Atomic Energy Act specifies the details necessary for implementing the basic matters referred to in the Act. The Notice of the Minister of Science and Technology (titled "Radiation Protection Standards") prescribes technical requirements on radiation protection such as the conditions of radioactive effluent release and dose limits.

The safety regulatory activities for radiation protection are classified into safety reviews, regulatory inspections, and the development of technical standards. In the safety review, items are examined concerning ALARA assurance of radiation exposure to workers, source term assessment, characteristics of radiation protection design, dose assessment, health physics programme, and the appropriateness of equipment.

The regulatory inspection confirms whether or not the radiation monitoring system in nuclear installations is properly operated. It also confirms that any personal exposure to radiation is maintained as low as reasonably achievable (ALARA) by checking the health physics programme, the procedures for the radiation exposure control, the ALARA programme, and radiation work management.

Korea is now developing the Information System on Integrated Radiation Safety (ISIRS). This system can easily trace and monitor all processes related to the use of radioactive sources from production and importation to final disposal through the Internet. ISIRS can provide a more accurate and extensive information on radiation safety on a real time basis to the general public and to all other related organizations.

As of December 2000, the number of licensed organizations for radiation utilization in Korea is 1,692, which consists of industrial firms 50.1%, educational and research institutes 24.2%, public institution 13.9%, hospitals 7.4%, N.D.T. companies 2.0%, sales companies 1.9%, etc 0.5%.

5.1.4. National Environmental Radiation Monitoring Network

KINS, entrusted by MOST, installs and operates the nation-wide environment radiation monitoring network in addition to the above safety regulatory activities. KINS measures the radioactivity in airborne dust, fallout, rainwater, livestock products, farm products, soil, drinking water, and background radiation levels throughout the nation. This enables KINS to quickly detect and properly respond to any abnormal situations or symptoms in environmental radioactivity.

The nationwide environmental radiation monitoring network consists of an environmental radiation monitoring center in KINS, local monitoring stations situated at ten cities of large population, monitoring posts located in Ulnongdo and Baekryongdo which are islands located far away from the peninsular in the eastern sea, monitoring posts around four nuclear installation sites, and a monitoring network connected with a military monitoring post.

5.2. Main National Laws and Regulations

The Korean government promulgated the Atomic Energy Act as a fundamental legislation to regulate the nuclear activities in Korea. The regulatory organizations and functions are also described in the Act. MOST has ultimate responsibility for the protection of the public and environment, while the prime responsibility rests with the utilities.

The legislative system of Atomic Energy law has several levels according to origination and applicability, i.e., the Atomic Energy Act, Enforcement Decree, Enforcement Regulation, Notice of the Minister of MOST, and Technical Specification which is a part of the safety analysis reports. The regulatory authority for regulating nuclear industry activities is based on the Atomic Energy Act. In conformity with the atomic energy laws, the licensee submits to MOST various documents demonstrating the adequacy of the proposed design.

There are two major legislative instruments regarding civil nuclear third party liability, namely the "Act on Compensation for Nuclear Damage" (so-called Compensation Act) and the "Act on Indemnification Agreements for Nuclear Liability" (so-called Indemnity Agreement Act).

Reflecting developments in related international conventions, the Compensation Act was amended in December 2000 and entered into force on January 1, 2002. Highlights of amendment are as follows:

- Expansion of applicable scope not only to nuclear incidents in the territory but also in the EEZ (Exclusive Economic Zone);
- Increase of operator's liability to 300 million SDRs;
- Extension and clarification of the definition for "nuclear damage" according to the 1997 Protocol to Amend the Vienna Convention;
- Exclusion of a grave natural disaster such as earthquakes from exonerations;
- Extension of prescription period for personal injury to 30 years.

A Nuclear Damage Compensation Deliberation Committee within MOST co-ordinates extrajudicial settlement of claims for nuclear damage compensation and surveys and evaluates nuclear damage. In 2001, the Atomic Energy Act was amended to reflect the reorganization of the government, deregulation, and the rearrangement of the legal system. The relevant lower level enactment was completed in the first half of 2000. Subsequently, the Atomic Energy Act was amended again in 2001 to take into account the strengthening of nuclear safety as follows:

- Increase of NSC members to guarantee more participation of specialists in the policy and decision-making process;
- Introduction of the Periodic Safety Review (PSR) to ensure that the safety of operating NPPs is maintained at current safety standards and practices;
- Introduction of the Standard Design Certificate to streamline the licensing process for the construction of NPPs with same design.
- Introduction of the ICRP Pub. 60 on a step-by-step basis with full implementation starting in January 2003.

5.3. International, Multilateral and Bilateral Agreements

Since Korea became an IAEA member in 1957, Korea have been assisted in training nuclear manpower through IAEA's technical cooperation projects. The experience and technological independency that Korea has acquired so far can certainly enable to help other members' manpower training. Following the signing of the Memorandum of Understanding (MOU) with IAEA in 1998, Korea has expanded its nuclear education and training programmes for developing countries, and is also planning to strengthen the activities and programmes of international training and education center.

In addition, Korea has opened the regional office of the RCA (Regional Cooperative Agreement for Research, Development and Training Related to Nuclear Science and Technology in Asia and Pacific Region) in 2002 with the agreement of IAEA member to strengthen technical cooperation and to facilitate technology transfer among Member States.

Korea has been actively participating in joint research projects of OECD/NEA (Nuclear Energy Agency) such as Halden Reactor Project, RASPLAV Projects, ISOE (International System on Occupational Exposure) Project, and International Co-operative Decommission Programme, since joining the NEA in 1993.

Korea also joined international conventions under IAEA Auspices, such as the Convention on Early Notification of a Nuclear Accident in 1996, the Convention on Assistance in the Case of a Nuclear Accident or Radiological Emergency in 1990, the Convention on Physical Protection of Nuclear Material, and the Convention on Nuclear Safety as well as the Convention on the Prevention of Marine Pollution by Dumping of Wastes and Other Matter in 1994. Korea is now in process to ratify the Joint Convention on the Safety of Spent Fuel Management and on the Safety of Radioactive Waste Management.

As of October 2002, the Korean government has concluded 18 bilateral agreements on cooperation in the peaceful uses of nuclear energy with the governments of the USA, Canada, Spain, Australia, Belgium, France, Germany, Japan (arrangement), the UK, China, Argentina, Vietnam, Turkey, Russia, Brazil, and Czech Republic, Ukraine, Egypt.

Korea regularly holds bilateral talks with the USA, Canada, Australia, the UK, France, Japan, Russia and China. In 2001, Korea held joint meetings with USA, Japan, Canada, Australia, China, and Russia. An IYNC 2002 was held in april 2002 for the mutual understanding of worldwide youngsters who are going to lead the upcoming era. Korea is also planning to hold the 3rd FNCA in Oct. 2002.

Korea also engages in talks on bilateral agreements with developing countries, which have programmes for the peaceful uses of nuclear energy. Through the conclusion of such an agreement, technology transfer and the safety of nuclear installations can be facilitated.

AGREEMENTS WITH THE IAEA

• Amendments to Articles VI and XIV of the Agency Statute	Not Ratified			
• Agreement on privileges and immunities	Entry into force:	17 January 1962		
• NPT related agreement INFCIRC/236	Entry into force:	14 November 1975		
Additional protocol	Signature:	21 June 1999		
• Supplementary agreement on provision of technical assistance by the IAEA	Entry into force:	21 January 1980		
OTHER MULTILATERAL SAFEGUARDS AGRE	EEMENTS			
Korea/USA INFCIRC/111	Entry into force:	5 January 1968		
• Korea/France INFCIRC/233	Entry into force:	22 September 1975		
• RCA	Entry into force:	4 December 1992		
OTHER RELEVANT INTERNATIONAL TREATIES etc.				
• NPT	Entry into force:	23 April 1975		
• Convention on physical protection of nuclear material	Entry into force:	8 February 1987		
• Convention on early notification of a nuclear accident	Entry into force:	9 July 1990		
• Convention on assistance in the case of a nuclear accident or radiological emergency	Entry into force:	9 July 1990		
• Vienna convention on civil liability for nuclear damage	Not signed			
• Joint protocol relating to the application of Vienna and Paris conventions	Not signed			
• Protocol to amend the Vienna convention on civil liability for nuclear damage	Not signed			
• Convention on supplementary compensation for nuclear damage	Not signed			
• Convention on nuclear safety	Entry into force:	24 October 1996		
• Joint convention on the	Signature:	29 September 1997		

safety of spent fuel management and on the safety of radioactive waste management

OTHER UNDERTAKINGS

•	Improved procedures for designation of safeguards inspectors	Not yet accepted	
•	ZANGGER Committee	Member	
•	Nuclear Suppliers Group	Member	
•	Acceptance of NUSS Codes	No reply	
•	Partial Test-Ban Treaty	Entry into force:	24 July 1964

BILATERAL AGREEMENTS

- Agreement for Co-operation between the ROK and the USA concerning Civil Uses of Atomic Energy, in effect since 1956.
- Agreement, on Technical Co-operation between Korea and France; in effect since 1974.
- Agreement between Korea and France for the Peaceful Uses of Nuclear Energy, signed in April 1981.
- Agreement between Korea and Canada for Co-operation in the Peaceful Uses of Atomic Energy, in effect since 1976.
- Agreement between Korea and Australia concerning Co-operation in Peaceful Uses of Nuclear Energy and the Transfer of Nuclear Materials, in effect since 1979.
- Notes between Korea and Japan for co-operation in the field of peaceful uses of nuclear energy, exchanged in May 1990.
- Protocol on co-operation in the field of peaceful uses of nuclear energy between the Ministry of Science and Technology of the ROK and the Ministry of Atomic Power and Industry of the USSR, in effect since December 1990.
- Agreement between the ROK and the UK for co-operation in the peaceful use of nuclear energy, signed in November 1991.

REFERENCES

- [1] Yearbook of Energy Statistics, MOTIE, Korea Energy Economic Institute, (2001).
- [2] Atomic Energy Activities in Korea, MOST, (1992).
- [3] Atomic Energy Laws of the Republic of Korea, MOST, (2001).
- [4] Korean Statistical Yearbook, No. 40, National Statistical Office, ROK, (2001).
- [5] Korea Economic Yearbook, The Federation of Korean Industries, (2001).
- [6] Korean Atomic Yearbook, Korea Atomic Industry Forum, (2002).
- [7] Korean Nuclear White Book, MOTIE, KHNP, (2002).
- [8] IAEA Energy and Economic Data Base (EEDB).
- [9] IAEA Power and Reactor System (PRIS).
- [10] Data & Statistics. The World Bank, www.worldbank.org/data.
- [11] Yearbook of Energy Statistics, MOCIE, Korea Energy Economic Institute (2002).
- [12] Comprehensive Nuclear Energy Promotion Plan, MOST, ROK (2002).
- [13] Korean Statistical Yearbook, National Statistical Office, ROK (2002).
- [14] Major Statistics of Korean Economy, National Statistical Office, ROK (2001).
- [15] Korea Energy Review Monthly, Korea Energy Economics Institute, ROK (2001).
- [16] Korean Atomic Yearbook, Korea Atomic Industry Forum, ROK (2002).
- [17] Korean Nuclear White Book, MOCIE & KHNP, ROK (2002).
- [18] Korean Nuclear Generation Yearbook, KHNP, (2002).

Appendix

DIRECTORY OF THE MAIN ORGANIZATIONS, INSTITUTIONS AND COMPANIES INVOLVED IN NUCLEAR POWER RELATED ACTIVITIES

NATIONAL ATOMIC ENERGY AUTHORITY

Go	comic Energy Commission (AEC) overnment Complex-Gwacheon City yeonggi-do 427-760, Republic of Korea	Tel: +82-2-503-7646 Fax: +82-2-503-7673
Go	inistry of Science and Technology (MOST) overnment Complex-Gwacheon City yeonggi-do 427-760, Republic of Korea	Tel: +82-2-503-7600 Fax: +82-2-504-7636 http://www.most.go.kr
Go Ch	inistry of Commerce, Industry & Energy (MOCIE) overnment Complex-Gwacheon City nungang-dong, Gyeonggi-do 427-760 epublic of Korea	Tel: +82-2-503-7171 Fax: +82-2-503-9603 http://www.mocie.go.kr
NU	UCLEAR INDUSTRY	
15 Yu	orea Atomic Energy Research Institute (KAERI) 0, Dukjin-dong usong-gu aejon 305-353, Republic of Korea	Tel: +82-42-868-2000 Fax: +82-42-868-9161 <u>http://www.kaeri.re.kr</u>
19 Yu	orea Institute of Nuclear Safety (KINS) , Kusong-dong usong-gu aejon 305-338, Republic of Korea	Tel: +82-42-868-0014 Fax: +82-42-861-1700 http://www.kins.re.kr
21 No	orea Cancer Center Hospital(KCCH) 5-4, Gongneung-dong owon-gu oul 139-706, Republic of Korea	Tel: +82-2-974-2501 Fax: +82-2-978-2005 http://www.kcch.re.kr
16 Ga	orea Electric Power Corporation (KEPCO) 7, Samseong-dong angnam-gu coul 135-791, Republic of Korea	Tel: +82-2-3456-3511 Fax: +82-2-3456-3599 http://www.kepco.co.kr
16 Ga	orea Hydro & Nuclear Power Co., LTD (KHNP) 7, Samseong-dong angnam-gu oul, Republic of Korea	Tel: +82-2-3456-2206 Fax: +82-2-3456-2219 <u>http://www.khnp.co.kr</u> 135-791
55 Ch	oosan Heavy Industries and Construction Co. 5, Guygok-dong hangwon yungnam 641-792, Republic of Korea	Tel: +82-55-278-6114 Fax: +82-55-264-5551 http://www.doosanheavy.co.kr
Ko	orea Power Engineering Co., Inc. (KOPEC)	Tel: +82-31-289-3114

Korea Power Engineering Co., Inc. (KOPEC) 360-9, Mabuk-ri, Guseong-eup, Yongin-si Geonggi-do 449-910, Republic of Korea Tel: +82-31-289-3114 Fax: +82-31-283-6215 http://www.kopec.co.kr Korea Nuclear Fuel Co., Ltd. (KNFC) 493, Deokjin-dong Yuseong-gu Daejon 305-353, Republic of Korea

Korea Plant Services and Engineering Co., Ltd. (KPS) 196, Bundang-gu Geumgok-dong Seongnam-si Geonggi-do 463-480, Republic of Korea

ENERGY RESEARCH INSTITUTES

Korea Basic Science Institute

Korean Superconducting Tokamak Advanced Research (KSTAR)

Korea Institute of Energy Research (KIER)

Korea Advanced Institute of Science and Technology (KAIST)

Pohang University of Science and Technology

Pohang Accelerator Laboratory (PAL)

OTHER ORGANIZATIONS

Korean Nuclear Society

Korea Nuclear Information System (KORNIS)

Organization for Korea Atomic Energy Awareness (OKAEA)

Korea Atomic Industrial Forum

Tel: +82-42-868-1000 Fax: +82-42-861-2380 http://www.knfc.co.kr

Tel: +82-31-710-4114 Fax: +82-31-710-4115 http://www.kps.co.kr

http://comp.kbsi.re.kr/

http://www.knfp.net/

http://www.kier.re.kr/indexe.htm

http://www.kaist.ac.kr/

http://www.postech.ac.kr/e/

http://pal.postech.ac.kr/docs/english/index.htm

http://www.nuclear.or.kr/

http://kornis.kaeri.re.kr

http://okaea.or.kr/english/index.php

http://www.kaif.or.kr/